



INDEX

Batteries	
Chargers	84-85
Combo Kits	23
Drills & Drivers	1
M12	3-4
Drills & Drivers	10.00
M18	
Drill Bits	60-63
Grinders	
Hole Saws	34-35
Impact Wrenches	100
M12	4,5
Impact Wrenches	
M18	24-26
Nailers	36-37
Outdoor Power	Q _ 2
Equipment M12	4-5
Outdoor Power	
Equipment M18	40-48
Packout	53-59
Saws M12	8-9
Saws M18	
Specialty M12	
Vacuums	
auvuuiii3	

2

Hi Folks and Welcome To Our New Catalog!

To our many valued customers, thank you for your past service and support! To those who are new, welcome! And thank you for your interest! We look forward to serving you!

We are excited to present you our new 2024 tool catalog. This is only a partial listing of what we have in stock at our retail location and features mostly our line of Milwaukee tools, as well as quite a few accessories. We also carry other brands and items and are not limited to tools only. If you do not see an item you want, please give us a call and we might have it in stock or we may be able to

get it for you! We hope to include more items in our next catalog. We also offer a sales/specials flyer several times a year, so be sure to request to be added to our mailing list, to receive the best

As noted, prices are subject to change without notice, however it deals!

is our goal to maintain prices as much as possible! We try to maintain sufficient inventory. With supply and demand however, we might at times have a small waiting time before an item is avail-

Service after sale is of utmost importance to us, so if you receive a defective tool or it fails within the warranty period, please conable. tact us for information on how to receive warranty service. We also carry replacement parts for some of the Milwaukee tools we The Sales & Service Team @ PMR

Samuel Paul Jacob Santel optauthen Miniam Maryton carry.

Not responsible for printing or typographical errors. All prices subject to change without notice.



M12 FUEL™ 1/2" Hammer Drill Kit

2504-22 KIT......\$199.00 2504-20 TOOL ONLY \$145.00

Key Features

- Most Capable 12V Hammer Drill with the power to perform a wide range of applications Lightest Weight in its class for tool belt portability and less
- fatigue in the work day Most Compact in its class for the best access in tight spaces
- 1/2" All Metal chuck for maximum grip and bit retention
 E-Clutch for consistent repeatability in driving applications
- 1700 RPMs for faster drilling speeds
- 350 in.lbs of peak torque

Kit Includes: (1) M12 FUEL™ 1/2" Hammer Drill (Tool Only); (1) M12™ REDLITHIUM Compact Battery Pack; (1) M12™ REDLITHIUM™ XC 4.0 Extended Capacity Battery Pack; (1) Charger; (1) Belt Clip; (1) Carrying Case

M12 FUEL™ 1/2" **Drill/Driver Kit**

3403-22 KIT.....\$179.00

3403-20 TOOL ONLY \$139.00

Key Features

- POWERSTATE™ Brushless Motor delivers the power to complete the widest range of applications of any subcompact drill driver
- Only 5.9" in length for the most access in tight spaces Light Weight at 2.5 lbs for tool belt portability and less fatigue in the work day
- I/2" All-Metal chuck for maximum durability, grip and bit retention
 Mechanical Clutch for consistency in driving a wide range of
- fasteners Indicateners
 Unmatched Performance with the most runtime in class with the M12 REDLITHIUM™ XC4.0 battery pack
 All-metal gear case for ultimate durability
 All-metal belt clip for portability
 400 in-lbs of torque

- LED light for better visibility in low-light situations

- Kit Includes (1) M12 FUEL™ 1/2" Drill/Driver; (1) M12™ REDLITHIUM™ XC 4.0 Extended Capacity Battery Pack; (1) M12™ REDLITHIUM™ CP2.0 Battery; (1) M12™ Lithium-ion Battery Charger; (1) Contractor Bag

M12 FUEL™ 1/4" **Hex 2-Speed** Screwdriver Kit

	КІТ		
2402-20	TOOL ONLY	\$14	0.0

 Key Features
 POWERSTATE™ Brushless Motor: Delivers up to 325 in-lbs of peak torque with maximum sustained torque to complete a variety of

Π

Ω

- applications REDLITHIUM™ Battery Technology: Superior pack construction, REDLITION™ Battery rectinitiogy. Superior pack construction, electronics, and performance deliver more work per charge and more work over pack life than any battery on the market
 REDLINK Plus™ Intelligence: The most advanced system of cordless power tool electronics. Provides optimized performance and
- overload protection using total system communication between tool, battery and charger

Kit Includes

(1) M12 FUEL™ 1/4" Hex 2-Speed Screwdriver; (2) M12™ REDLITHIUM™ CP2.0 Battery; (1) M12™ Lithium-ion Battery Charger

Milwaukee

Milwaukee

M12 FUEL™ 1/4" Hex Impact Driver Kit

3453-21 KIT......\$170.00

3453-20 TOOL ONLY \$139.00

- **Key Features**
- astest Driving Speed Most Compact
- 4-Mode Drive Control
 POWERSTATE™ brushless motor delivers 1300 in. lbs. of fastening torque for faster
- REDLINK PLUS™ intelligence prevents damage to the tool and battery due to overloading or overheating REDLITHIUM™ batteries deliver more work
- per charge and more work over the life of the battery
 4-mode drive control provides greater control
- over output speed and power Kit Includes

(1) M12 FUEL™ 1/4" Hex Impact Driver Kit; (1) M12 REDLITHUM 2.0 Compact Batteries; (1) M12 Lithium Ion Charger; (1) Carrying Case; (1) Belt Clip

M12[™] 3/8" Right **Angle Drill/Driver**

- Key Features 3/8" Single Sleeve Ratcheting Chuck: Allows quick and easy bit changes and maximum grip Built-in LEDs: Illuminate work surface and indicate clutch position
- Extended Paddle Switch: Provides convenience and comfort no matter what the job requires Innovative Electronic Clutch: Delivers up to 100 in-lbs
- of torque with 11 settings plus drill mode for complete control in fastening applications REDLITHIUM™ Battery Technology: Superior pack
- REDLITHIUM¹¹⁶ Battery reclinitionsy. Superior pack construction, electronics, and performance deliver more work per charge and more work over pack life than any battery on the market Variable-speed Trigger: Provides maximum control

M12 FUEL™ Installation **Drill/Driver**

2505-20 TOOL ONLY \$170.00 **Key Features**

- 4-in-1 Dedicated Solutions
 Up to 300 in-lbs of max torque
- Right Angle Attachment provides efficient fastening and/or drilling at
- 90 degrees for unrivaled access in tight spaces Magnetic Bit Holder holds multiple bits on board to save time when switching accessories
- Inline grip allows for maximum tool control and easier access to hard to reach places



Milwaukee

ilwaukee











Milwauke

M12 FUEL SURGE[™] 1/4" Hex **Hydraulic Driver Kit**

25551-22 KIT.....\$189.00

Key Features

- FLUID-DRIVE hydraulic powertrain reduces metal on metal contact within the tool, delivering quieter operation, smoother performance and increased durability over a standard impact
- · Longer sustained torque delivers similar drive times in
- application as most 12-Volt impact drivers Up to 2X quieter operation makes this tool ideal for occupied spaces
- Compact head length and compact battery footprint gives more access than competitive impact drivers
- · POWERSTATE brushless motor delivers maximum power
- and long motor life REDLINK PLUS intelligence prevents damage to the tool and battery due to overloading or overheating

Alt Includes (1) M12 FUEL[™] SURGE[™] 1/4" Hex Hydraulic Driver; (2) M12[™] REDLITHIUM[™] CP2.0 Battery; (1) M12[™] Lithium-ion Battery Charger; (1) Belt Clip; (1) Contractor Bag

M12[™] 1/4" Hex Right **Angle Impact Driver Kit**

- **Key Features** Offers users maximum access for hard-to-reach fasteners
- Provides the most power and highest RPM in its class
 Part of the M12 System, featuring over 70 tools
 Best-in-class power and speed with 600 in. Ibs. of torque
- and 0 2,150 RPM Variable speeds provides maximum control for any job
- Extended paddle switch for multiple grip positions

M12 FUEL[™] Stubby 1/2" Impact Wrench Kit

2555-22 KIT......\$335.00

Key Features

4

- · Most Compact. Greatest access in tight spaces at 4.9" in lenath
- · Up to 250 ft.-lbs. of nut-busting torque
- 4-Mode Drive control
 Auto-Shut Off mode reduces over fastening and increases productivity POWERSTATE™ Brushless Motor provides more power,
- more run-time, and longer life. REDLINK PLUS™ Electronic Intelligence enables advanced communication between your batteries and tools,
- allowing for unmatched levels of performance, protection, and productivity. • REDLITHIUM™ batteries (not included) deliver more work
- per charge and more work over the life of the battery

Kit Includes (1) M12 FUEL™ Stubby 1/2" Impact Wrench; (1) M12™ REDLITHIUM™ CP2.0 Battery; (1) M12™ REDLITHIUM™ XC 4.0 Extended Capacity Battery Pack; (1) M12™ Lithium-ion Battery Charger; (1) Belt Clip; (1) Carrying Case

M12 FUEL™ 3/8" **Stubby Impact** Wrench Kit

2554-22 KIT......\$335.00 2554-20 TOOL ONLY.......\$190.00

Key Features

Milwaukee

- · Most Compact. Greatest access in tight spaces at 4.8" in length • Up to 250 ft.-lbs. of nut-busting torque
- 4-Mode Drive control
- · Auto-Shut Off mode reduces over fastening and POWERSTATE™ Brushless Motor provides more power, more run-time, and longer life.
- REDLINK PLUS™ Electronic Intelligence enables advanced communication between your batteries and tools, allowing for unmatched levels of performance, protection, and productivity. REDLITHIUM™ batteries deliver more work per
- charge and more work over the life of the battery

Kit Includes (1) M12 FUEL[™] 3/8" Stubby Impact Wrench; (1) M12[™] REDLITHIUM[™] CP2.0 Battery; (1) M12[™] REDLITHIUM[™] C4.0 Extended Capacity Battery Pack; (1) M12[™] Lithium-ion Battery Charger; (1) Belt Clip; (1) Carrying Case

M12 FUEL™ 1/4" Stubby Impact Wrench Kit

2552-22 KIT	\$299.00
2552-20 TOOL ONLY	\$175.00

Key Features

- Most Compact. Greatest access in tight spaces at 5.1" in length.
 Up to 100 ft.-lbs. of nut-busting torque
- 4-Mode Drive control
- · Auto-Shut Off mode reduces over fastening and increases productivity POWERSTATE™ Brushless Motor provides more
- power, more run-time, and longer life. REDLINK PLUS™ Electronic Intelligence enables
- advanced communication between your batteries and tools, allowing for unmatched levels of performance, protection, and productivity. REDLITHIUM™ batteries (not included) deliver more
- work per charge and more work over the life of the batter

Kit Includes

2492 N 200th Avenue • Barry, IL 62312 | 217-335-2236 | Fax 217-210-4808

(1) M12 FUEL[™] 1/4" Stubby Impact Wrench; (1) M12[™] REDLITHIUM[™] CP2.0 Battery; (1) M12[™] REDLITHIUM[™] XC 4.0 Extended Capacity Battery Pack; (1) M12[™] Lithium-ion Battery Charger; (1) Belt Clip; (1) Carrying Case

M12 FUEL™ 1/2" **Right Angle Impact** Wrench w/Friction Rina

2565-20 TOOL ONLY......\$210.00 **Key Features**

- POWERSTATE[™] Brushless Motor delivers up to 220 ft-lbs. of nut-busting torque, making it the most powerful cordless right angle impact wrench on the market
- A 2.2" head profile design allows for more access in tight spaces
- Auto shut-off mode prevents over tightening and increases productivity by applying no more than 15 ft-lbs. of torque. Bolt-removal mode offers more control after bolt
- breakaway as RPMs drastically slow down once the bolt is loosened.
- The long body profile of 14.17" allows for more access in hard to reach spaces.





M12 FUEL™ 1/2" Right **Angle Impact Wrench** w/Pin Detent

Key Features

- POWERSTATE™ Brushless Motor delivers up to 220 ft-
- bs. of nut-busting torque, making it the most powerful cordless right angle impact wrench on the market
 A 2.2" head profile design allows for more access in tight spaces
- Auto shut-off mode prevents over tightening and increases productivity by applying no more than 15 ftlbs. of torque.
- Bolt-removal mode offers more control after bolt breakaway as RPMs drastically slow down once the bolt is loosened.
- The long body profile of 14.17" allows for more access in hard to reach spaces REDLINK PLUS™ Intelligence ensures maximum
- performance and protects from overloads, heating and over-discharge.

M12 FUEL™ 3/8" Right Angle Impact Wrench w/Friction Ring

2564-22 KIT.....

\$355.00

- **Key Features** • POWERSTATE™ Brushless Motor delivers up to 220 ftlbs. of nut-busting torque, making it the most powerful cordless right angle impact wrench on the market
- A 2.2" head profile design allows for more access in tight spaces
- · Auto shut-off mode prevents over tightening and increases productivity by applying no more than 15 ftlbs. of torque.
- · Bolt-removal mode offers more control after bolt breakaway as RPMs drastically slow down once the bolt is loosened
- PREDLINK PLUS™ Intelligence ensures maximum performance and protects from overloads, heating and
- over-discharge The long body profile of 14.17" allows for more access in hard to reach spaces
- · Designed with an impact mechanism that prevents kickback

(1) M12 FUEL™ 3/8" Right Angle Impact Wrench w/ Friction Ring; (2) M12™ REDLITHIUM™ CP2.0 Battery Packs; Charger; Carrying Case.

M12[™] FUEL[™] 1/2" **Ratchet 2 Battery Kit**

2558-22 KIT.....\$299.00

2558-20 TOOL ONLY......\$190.00

Key Features

- · Up to 60ft-lbs Max Torque
- Recessed head profile for more access in tight spaces
 Pneumatic ratchet performance with up to 60ft-lbs max
- torque Low profile head design allows users for more access in
- tight spaces
- Delivers 175rpm for increased productivity
 REDLINK PLUS™ intelligence prevents damage to the
- tool and battery due to overloading or overheating Variable speed metal trigger provides ultimate control of
- the tool
- Ergonomic and compact solution at 12.5" and 3.1lbs with battery (battery not included)

(1) M12[™] FUEL[™] 1/2" Ratchet Bare Tool; (1) Standard Charger; (1) Carrying Case; (2) 2.0Ah M12 Battery

Precision Machine & Repair

M12 FUEL™ 3/8" Ratchet

2557-22 KIT.....\$295.00

Key Features

- · Up to 55ft-lbs Max Torque
- Recessed head profile for more access in tight spaces
 Greater durability with FUEL Brushless Motor
 Pneumatic ratchet performance with up to 55ft-lbs max
- torque
- Low profile head design allows users for more access in tight spaces
- Pelivers 200rpm for increased productivity Providing the first brushless Ratchet in the industry, the POWERSTATE™ brushless motor delivers up to 2x longer motor life Variable speed metal trigger provides ultimate control of
- the tool The LED light illuminates the work area while the on-
- board fuel gauge displays remaining run time Ergonomic and compact solution at 11.8" and 2.8lbs with battery (battery not included)

M12 FUEL™ 3/8" **Extended Reach** Ratchet

2560-21 KIT	
2560-20 TOOL ONLY	\$240.00
Includes	
(1) M12 FUEL [™] 3/8" Extended Reach	Ratchet



M12 FUEL[™] 1/4" **Extended Reach** Ratchet Kit

2559-21 KIT.....\$359.00 2559-20 TOOL ONLY......\$240.00 Includes (1) M12 FUEL™ 1/4" Extended Reach Ratchet; (1) M12™ REDLITHIUM™ CP2.0 Battery; (1) M12™ Lithium-ion Battery Charger















M12 FUEL™ 3/8" High Speed Ratchet \$299.00

2567-22 KIT..... 2567-20 TOOL ONLY \$195.00

Key Features

- Delivers up to 450 RPM for best-in-class productivity
- · Up to 35 ft-lbs. of max torque
- · 0.75" head profile allows for best-in-class access in tight spaces
- Steel yoke housing for greater durability
 Ratchet can be used manually without engaging the
- I ED light to illuminate work areas
- On-board battery fuel gauge displays remaining run time
 Extended paddle switch for multiple grip options
 Durable proprietary rubber designed to withstand corrosive materials commonly found in maintenance environments
- POWERSTATE[™] Brushless Motor provides more power, more run-time, and longer life **Kit Includes** (1) M12 FUEL™ 3/8" High Speed Ratchet

M12 FUEL™ 1/4" High **Speed Ratchet**

2566-22 KIT......\$299.00

Key Features

- Delivers up to 450 RPM for best-in-class productivity
 0.75" head profile allows for best-in-class access in tight spaces • Up to 35 ft-lbs, of max torque
- Steel yoke housing for greater durability
 Ratchet can be used manually without engaging the motor

- LED light to illuminate work areas
 On-board battery fuel gauge displays remaining run time
 Extended paddle switch for multiple grip options
 Durable proprietary rubber designed to withstand corrosive materials commonly found in maintenance environments POWERSTATE™ Brushless Motor provides more
- power, more run-time, and longer life Kit Includes
- (1) M12 FUEL™ 1/4" High Speed Ratchet

M12[™] Cordless 3/8" Lithium-Ion Ratchet Kit

- 2457-20 TOOL ONLY......\$150.99
- **Key Features**
- Powerful 12-volt motor: Delivers up to 35 ft-lbs of torque
 Superior fastening speed: Produces 250 RPM, with
 worked to a second to a secon
- Superior fastering speed. Produces 250 RPM, with variable-speed trigger for greater control REDLINK™ Intelligence: Provides optimized performance and overload protection using total system communication between tool, battery and charger On-board fuel gauge: Helps you monitor the charge precisely for less downtime on the job
- Built-in LED light: Illuminates work surfaces in dark locations

6

(1) M12[™] Cordless 3/8" Ratchet (Tool Only); (1) M12[™] REDLITHIUM[™] CP1.5 Battery Pack; (1) M12[™] Lithiumion Battery Charger

M12[™] 3/8" Ratchet

2456-21 KIT.....\$190.00 **Key Features**

- Powerful 12-volt motor: Delivers up to 35 ft-lbs of torque · Superior fastening speed: Produces 250 RPM, with
- REDLITHIUM™ Battery Technology: Superior pack construction, electronics, and performance deliver more work per charge and more work over pack life than any bettery use the performance.
- REDLINK™ Intelligence: Provides optimized performance and overload protection using total system
- communication between tool, battery and charger On-board fuel gauge: Helps you monitor the charge precisely for less downtime on the job Built-in LED light: Illuminates work surfaces in dark locatione.
- locations



M12[™] Rivet **Tool Kit**

2550-22 KIT......\$420.00

- **Key Features**

- Pull Up to 3/16" Stainless Steel Rivets 450 1/8" Steel Rivets per charge Part of 90+ Solutions on the M12 Platform Pull 3/32", 1/8", 5/32", 3/16" Rivets Aluminum, Steel, Stainless Steel Capacity 0.8" Stroke Length 2,000 lbs. pulls force Tool holds rivet in any origination

- Tool holds rivet in any orientation
 Ergonomically designed for force reduction

Kit Includes (1) M12™ Rivet Tool (Tool Only); (2) M12™ REDLITHIUM™ CP1.5 Battery Pack



COR

M12[™] Cordless Palm Nailer 2458-20 TOOL ONLY \$150.00

Key Features

- Powerful 12-volt motor and impacting mechanism: Deliver 2.2 ft-lbs of blow energy and 2700 BPM
 Industrial-duty collet: 6D-16D magnetic collet provides secure hold for one-handed tool use
 REDLITHIUM™ Battery Technology: Superior pack construction, electronics, and performance deliver more work per charge and more work over pack life than any battery on the market
- life than any battery on the market REDLINK™ Intelligence: Provides optimized performance and overload protection
- using total system communication between tool, battery and charger On-board fuel gauge: Helps you monitor the charge precisely for less downtime on
- Built-in LED light: Illuminates work surfaces in dark locations



M12™ 23 Gauge Pin Nailer

- 2540-20 TOOL ONLY......\$229.00 **Key Features**
- Double-Action Trigger for Sequential Driving
 No Pneumatic Hose or Gas Cartridge
 Compatible with 1/2" to 1-3/8" 23 Gauge

- Headless Pin Nails Up to 750 Pin Nails Per Charge
- Tool Free Drive Depth Adjustment
 (2) Interchangeable, Non-Marring, Precision Point Tips Included Magazine Reload Indicator and Dry Fire Lockout
- Mechanism
- LED Light for increased visibility
 Reversible Belt Clip

M12[™] 3/8" Crown Stapler

2447-20 TOOL ONLY......\$120.00 **Key Features**

- Fastens a range of 3/8" flat crown staples from 1/ 4" 9/16"
- Compact and ergonomic design significantly reduces user fatigue Contact actuation for increase productivity
- · Dry fire lockout prevents unintended damage to
- the work surface · Staple leg locating arrow for accurate staple placement
- Slotted magazine design for easy staple viewing
- Integrated sequential and contact actuation trigger for easy changing between firing modes
 Power adjustment dial for consistent flush stapling through various materials
- Up to 1500 staples per charge on an M12™ REDLITHIUM™ 1.5ah battery
- Adjustable belt hook

M12 FUEL™ 1/4" Right Angle Die Grinder

2485-22 KIT.....\$319.00

- Key Features 0.3 HP Motor Output

- 4-MODE RPM CONTROL
 Greater Mobility and Access
 Optimum performance with 2" Accessories
- POWERSTATE™ Brushless Motor Technology
 M12 REDLITHIUM™ Battery Technology

(1) M12 FUEL™ 1/4" Right Angle Die Grinder; (2) Wrenches; Charger; Carrying Case

Related Accessories:



M12 FUEL™ 1/4" Right Angle **Ď**ie Grinder Rubber Boot 49-16-2485 \$25.00

1/4" **Cut-Off** Wheel Arbor 48-07-2486 \$9.00

1/8"

Collet

&

Nut Kit

48-66-2486

\$18.90



MIL UM

Milw

Milwaukee

M12 FUEL™ 1/4" Straight Die Grinder

Milwaukee

2486-22 KIT......\$319.00 **Key Features** 0.3 HP Motor Output
 4-MODE RPM CONTROL Greater Mobility and Access
Optimum performance with 2" Accessories POWERSTATE™ Brushless Motor Technology Kit Includes (1) M12 FUEL™ 1/4" Straight Die Grinder; (2) Wrench; (2) M12™ REDLITHIUM™ CP2.0 Battery Packs; Charger; Carrying Case.

Related Accessories:



\$18.90

\$13.50

M12™ Variable Speed **Polisher/Sander Kit**

\$9.00

2438-22X KIT \$295.00 2438-20 TOOL ONLY

\$185.00

Key Features

- Variable Speed Trigger
- 5 PC Accessory pack
- (1) 3" polishing backing pad (1) 2" sanding backing pad
- (1) wool pad
- (1) yellow foam pad (1) white foam pad
- **Tool-Free Accessory Change**

Side Handle

Kit Includes (1) M12[™] Variable Speed Polisher/Sander (Tool M12[™] Variable Speed Polisher/Sander (Tool Only); (1) M12[™] Lithium-ion Battery Charger;
 M12[™] XC High Capacity REDLITHIUM[™] Battery;
 M12[™] REDLITHIUM[™] CP1.5 Battery Pack; (1) 5 PC Accessory Pack: (1) 3[°] polishing backing pad; (1) 2[°] sanding backing pad; (1) wool pad; (1) yellow foam pad; (1) white foam pad; (1) Side Handle; (1) Carrying Case

2492 N 200th Avenue • Barry, IL 62312 217-335-2236 Fax 217-210-4808

2"

Metal

Cut-Off

Wheel

49-94-2000

\$13.50







M12 FUEL™ 5-3/8" Circular Saw

Key Features

- POWERSTATE™ Brushless Motor: Delivers maximum power and provides up POWERSTATE Distincts in State 2 is to 2x longer motor life.
 REDLINK PLUS™ Intelligence Provides optimized performance and overload
- protection using total system communication between tool, battery and charger
- REDLITHIUM[™] XC4.0 Battery Pack: Provides superior pack construction, more work per charge and more work over the life of the pack than competitive batteries.
- 'Cut Capacity allows saw to cut 2x dimensional lumber. 1-5/8'· LED Light for greater cutline visibility in low light situations.
- Milwa

M12 FUEL™ 1/2" Digital Torque Wrench w/ONE-KEY[™] Kit 2466-22 KIT......\$529.00

Key Features

- Delivers up to 50% Faster Installation by replacing the hand tool or two tool installation process with the POWERSTATE™ brushless motor and torque wrench in one tool
- Precise Torque Accuracy of up to ±2% CW, ±3% CCW of full scale for torque
- Precise Torque Accuracy of the second second
- · Adjustable run-down torque to control the tools output torque via the motor to
- Four notification modes that the tool is reaching, meeting or exceeding the torque target (audible, LED, LCD, and vibratory)
 Durable design to withstand the most demanding jobsite environments
- Kit Includes (2) M12™ REDLITHIUM™ CP2.0 Battery; (1) M12™ Lithium-ion Battery Charger; (1) Carrying Case; (1) Calibration Certificate

Milwaukee

M12 FUEL™ 3/8" Digital Torque

Wrench w/ONE-KEY[™] Kit

2465-22 KIT......\$529.00

- **Key Features**
- Delivers up to 50% Faster Installation by replacing the hand tool or two tool installation process with the POWERSTATE™ brushless motor and torque wrench in one tool
- Precise Torque Accuracy of up to $\pm 2\%$ CW, $\pm 3\%$ CCW of full scale for torque critical fasteners
- Faster, More Productive Torque Reporting w/ ONE-KEY™ providing torque data and customizable reports for inspectors or owners ONE-KEY™ technology allows for customization, tracking, tool security,
- and inventory management Adjustable run-down torque to control the tools output torque via the motor
- to prevent over torque Four notification modes that the tool is reaching, meeting or exceeding the torque target (audible, LED, LCD, and vibratory)
 Four measurement modes (ft-lb, in-lb, Nm, Kgcm)
 Durable design to withstand the most demanding jobsite environments

8

(2) M12[™] REDLITHIUM[™] CP2.0 Battery; (1) M12[™] Lithium-ion Battery Charger; (1) Carrying Case; (1) Calibration Certificate

M12 FUEL[™] HACKZALL® **Recip Saw Kit**

2520-21XC KIT	.\$1	85.00
2520-20 TOOL ONLY	.\$1	45.00

Key Features

 One-handed design provides superior control & versatility over a standard recip saw
 Compact size allows for cutting in tight spaces, and light weight makes overhead work easier

Milwaukee

- POWERSTATE™ Brushless Motor supplies constant power for faster cuts and reduced heat for extended life
- REDLINK PLUS™ Intelligence provides optimized performance and overload protection
- using total system communication between tool, battery and charger
 REDLITHIUM™ XC 4.0 Battery Pack (not included) provides superior pack construction, more work per charge and more work over the life of the pack than competitive batteries

Kit Includes (1) M12 FUEL™ HACKZALL® Recip Saw; (1) M12™ REDLITHIUM™ XC 4.0 Extended Capacity Battery Pack; (1) M12™ Lithium-ion Battery Charger

M12 FUEL[™] **Jig Saw** 2545-20 TOOL ONLY \$165.00

Key Features

- REDLINK PLUS™ Intelligence: Ensures maximum performance and protects from overloads, heating, and over-discharge
- Ergonomic barrel grip design delivers more control and enhanced
- maneuverability. Variable speed dial provides 5 adjustment
- settings that range from 3000 800 SPM. Orbital action with 5 adjustment levels offers
- greater cut versatility in application.
- Integrated blower clears the cut line of debris and allows user to turn off when using dust extraction.
- Accepts T-Shank jig saw blades.
 On-board blade storage
 Tool-free quick eject blade change
- Durable aluminum base plate with bevel detents at 0°, 15°, 30°, and 45°.
 Includes Dust Cover, Splinter Guard, Shoe Cover, Vacuum Shroud
- On-board hex wrench for quick, efficient bevel adjustments
- 2492 N 200th Avenue Barry, IL 62312 | 217-335-2236 | Fax 217-210-4808









M12 FUEL™ Compact **Band Saw Bare Tool**

2529-20 TOOL ONLY......\$239.00

Key Features

- Integrated rafter hook for easy storage
 Built-In LED Work Light
- Variable Speed Trigger
- Pipe Reamer Compatibility
 Integrated Blade Covers for One-Handed Use

- Compact and Lightweight Design
 REDLINK PLUS intelligence: integrates full-circle communication between tool,
- battery and charger POWERSTATE Brushless Motor delivers longer life and higher performance Jobsite Armor™ Provides Long-Lasting Durability

Related Accessories:



COMPACT EXTREME THICK METAL BAND SAW BLADE

COMPACT BAND SAW REAMER ATTACHMENT 49-90-2029 \$35.00

30-9/16 in. 8/10 TPI 3-PACK **\$20.00** 25-PACK **\$137.50** \$20.00 48-39-0630 48-39-0635 30-9/16 in. 12/14 TPI 48-39-0631 3-PACK \$20.00 48-39-0636 25-PACK \$137.50

M12 FUEL™ 3" **Compact Cut Off Tool Kit**

2522-20 TOOL ONLY......\$145.00 **Key Features**

- 20,000 RPM for fast and accurate cutting
- performance Reversible blade rotation for ultimate
- cutting control Part of the M12[™] System, featuring over
- REDLINK PLUS™ intelligence provides optimized performance and overload protection Tool free guard adjustment for convenience and
- ease of use
- · Compatible with common 3" cut off wheels with 3/ 8" arbor
- · Includes 7/16" flange adapter for compatibility with
- 3" Dremel Saw-Max accessories LED light for improved visibility in confined spaces
- and low light situations

Milwaukee

M12 FUEL[™] Oscillating Multi-Tool Kit

2526-20 TOOL ONLY......\$145.00

- Tool Free Blade Change for Faster Accessory Changes
 Variable Speed Dial to Allow Users to Adjust the Speed to the Application
 Oscillating Multi-Tool delivers 10,000 to 20,000 OPM to provide the fastest speed of cut on a 12V Platform
- LED Light for better Visibility in Low-Light Situations
 Oscillation Angle: 3.9 Degrees for Faster Cutting

M12[™] Soldering Iron

2488-21 KIT......\$155.00

2488-20 TOOL ONLY......\$109.00

Key Features

- Heats Quickly, Maintains Optimized Temperature
 Ready-to-Use & Safe-to-Store Tip Indicator
 18 Second Heat Up Time
- Green LED Indicates Operating Temperature Reached
- Red LED Indicates Tool is Off and Still Hot
- 3-Stop Pivoting Head: Delivers Unmatched Access
 Tool-Free Tip Change: Easily Switch Between Chisel and Pointed Tips LED Work Light

- (1) M12™ Soldering Iron (Tool Only); (1) Chisel Tip; (1) Pointed Tip

M12™ **Rotary Tool**

2460-20 TOOL ONLY......\$96.75 **Key Features**

- Powerful 12-volt motor: Delivers 5,000-32,000 RPM for superior speed and performance under load
- Unique Milwaukee design: Delivers up to 10X the tool life with grinder-style exhaust ports and front bearing protection Variable-speed dial: Offers fluid control
- 1/8" Collet: Accommodates all 1/32" 1/8" shank accessories for thousands of applications Compact, lightweight design: Allows you to work
- comfortably in tight spaces and all day







M12™ 600 MCM Cable Cutter

2472-21XC KIT......\$499.00

2472-20 TOOL ONLY \$359.00 **Key Features**

Powerful open jaws: Cut effortlessly through 600 MCM copper and 750 MCM aluminum
 Superior blade geometry: Delivers a round and

Breakthrough ratcheting mechanism: Fits into tight panels for more effective cutting Auto release lever: Cut, reload and quickly

repeat for maximum productivity 2-Speed gear box: Delivers power for large cables and speed for common smaller cables Built-in LED light: Illuminates the line of cut





Related Accessory: M12[™] 600 MCM CABLE **CUTTER BLADE** 48-44-0410 \$80.00

M12™ Copper Tubing Cutter Kit

D

2471-21 KIT......\$229.00 2471-20 TOOL ONLY \$149.00

Key Features

- Cutting mechanisim automatically adjusts diameter to cut Type K, L and M copper pipes from 3/8" to 1"
- Produces more than 200 cuts in a single charge Cuts copper tubing with as little as 1-1/2" of clearance
- Powerful 500-RPM motor: Cuts up to 10X faster than conventional cutters Metal Cutting Head is corrosion and rust resistant and sealed for water protection Electronic Overload Protetion along with uni-body construction for increased
- durability Inline Design reduces wrist drain in confined spaces
- Built-in LED light illuminates the lie of cut for better visibility

Kit Includes (1) M12™ Copper Tubing Cutter (Tool Only); (1) M12™ Lithium-ion Battery Charger; (1) M12™ REDLITHIUM™ CP1.5 Battery Pack; (1) Carrying Case

Related Accessory: ER CUTTER WHEEL COPP 2 PACK

48-38-0010 \$9.50

M12[™] M-SPECTOR[™] 360™ 3 Ft. Kit

2323-21 KIT......\$240.00

Key Features

- Features a 9mm 640 x 480 digital image sensor
 4 Adjustable LED lights
 Rotating screen for fluid image control
 Optimized 2.7 in. LCD, larger screen delivers crisp, clear image
- 9 mm 640 x 480 digital image sensor for superior image quality in nearly half the size
- · 4 surround LED lights provide best-in-class
- Brightness without shadows or glare
 Enhanced cable, aluminum head and improved flexibility deliver
 - unmatched durability and pipe maneuverability Included hook, magnet and mirror attachments for added functionality

Kit Includes (1) M-SPECTOR 360[™] Console (Tool Only); (1) M12[™] Lithium-ion Battery Charger; (1) M12[™] REDLITHIUM[™] CP1.5 Battery Pack; (1) Carrying Case; (1) Hook, Magnet and Mirror Attachments

M12[™] Cordless LITHIUM-ION Grease Gun

2446-21XC.....\$245.00

Key Features

- Powerful 12-volt motor: Delivers more than 8,000 PSI max operating pressure
 Integrated hose storage: Adds convenience
- Onboard fuel gauge: Helps you increase productivity and avoid interruptions
 Air bleeder valve: Priming mechanism provides quick flow
- Kit Includes (1) M12™ REDLITHIUM™ XC3.0 Battery Pack; 36° Flex Hose with Spring Guard, Grease Coupler, Charger and Carrying Case.

M12[™] 10oz. Caulk and Adhesive Gun

Key Features

- Features a rotational speed dial and variable-speed trigger
- Rotating collar provides optimal application around corners
 Part of the M12 System, featuring over 70 tools
 Provides up to 400 lbs. of expulsive force
- · Adjustable rack doubles as a hook to hang up when not in use
- **Related Accessories:**

10





M12[™] Plastic Pipe Shear Kit

2470-21	КІТ	\$245.00
2470-20	TOOL ONLY	\$199.00

Key Features

- Slices through 2" schedule 80 PVC in just 3 seconds
- Produces more than 200 cuts in a single charge
 Ultra Sharp Pierce-Point delivers burr-free cuts

M12

- · Quick Blade Return: Increases productivity in repetitive cuts
- Stainless Steel Blade and Aluminum Jaw: Impact, water and rust resistant
 Offset Blade Optimized for cutting installed pipe closer than traditional shears
- Variable Speed Trigger for controlled cuts in warm and cold weather
 Cuts PVC, CPVC, PEX Tubing, BlazeMaster®, ABS, Non-Metallic Conduit,
- Rubber Hose, and more

Kit Includes

(1) M12™ Plastic Pipe Shear (Tool Only); (1) M12™ Lithium-ion Battery Charger; (1) M12™ REDLITHIUM™ CP1.5 Battery Pack; (1) Carrying Case



Related Accessory: M12™ PLASTIC PIPE SHEAR BLADE 48-44-0405 \$40.00



M12[™] ProPEX[®] Expansion Tool

- 2432-22 KIT......\$450.00 2432-20 TOOL ONLY......\$195.00
- **Key Features**
- Built to Make Fast 3/8"-1" Connections
 Designed Specifically for Uponor® ProPEX®
- Auto-Rotating Mechanism for the Most Consistent Installations
 All-Metal Gears and Integrated Metal Frame for Maximum All-Metal Gears and Integrated Metal Frame for Maximum Jobsite Durability
 Compact, Right Angle Design for Use in Tight Locations
 Battery Fuel Gauge Displays Remaining Run-time
 LED Work Light Illuminates Work Space in Dark Location
 Paddle Trigger for Easy Reach in Confined Spaces
 Quick Cam Mechanism for Fast, Continuous Expansion
 ProPEX® Expansion Heads Sold Separately

- Capacity: 3/8" to 1" ProPEX connections
- Kit Includes (1) M12[™] ProPEX® Expansion Tool
- **Related Accessories:**

PROPEX® EXPANSION HEADS



49-16-2403

\$60.00



49-16-2404

\$60.00





3/4" 49-16-2405 49-16-2406 \$60.00 \$60.00

49-16-2408 \$60.00

M12[™] ROVER[™] **Mounting Flood Light**

Key Features 1000 Lumens of TRUVIEW™ High Definition

- Output TRUEVIEW™ High Definition Output provides
- Replaces 250w Halogen Floodloces an even beam pattern for clearer visibility
 Replaces 250w Halogen Floodlights
 Powered by M12™ REDLITHIUM™ Battery Packs
 Three Light Output Modes for Optimal Brightness and Burghing
- and Runtime
- Stick, Clamp, Hang or Carry with integrated magnets, spring loaded clamp, and hanging keyhole
- Impact Rating: Survives drops up to 9 feet IP54 Rated: Water and Dust Resistant
- LED Limited Lifetime Warranty: LEDs never need to be replaced

M12[™] Work Light

49-24-0146 TOOL ONLY.......\$39.00 Key Features • 100 Lumens of TRUEVIEW™ High Definition

- Output TRUEVIEW™ High Definition Output provides
- neutral white color and produces an even beam pattern for clearer visibility 90° rotating head for flexible, focused illumination
- Magnetic back: Hands Free
- Impact resistant lens
 IP54 Rated: Water and Dust Resistant
- · LED Limited Lifetime Warranty: LEDs never need to be replaced

M12[™] Paint and Detailing **Color Match Light**

Key Features

5 Color Temperatures and 3 Brightness Modes for Complete Control 1000 Lumens to Illuminate Metallics and Identify Scratches in

Paint Strong Magnet for Storage

Ergonomic Design for Handheld Maneuverability IP54: Dust and Water Resistance

Impact Resistant

M12™ Mounting Fan 0820-20 TOOL ONLY

Key Features

- 360° Head Rotation
 Max Air Volume up to 400 CFM
- Magnets 2" Spring-Loaded Base Clamp 360" Head Rotation for unlimited directional air
- flow
- · 3 Speed Settings: High, Medium, Low



11



Illilwaukee

859

915



M12™ Spot Light 2353-20 TOOL ONLY \$69.00

Key Features

- 750 Lumens of TRUEVIEW™ High Definition Output
 TRUEVIEW™ High Definition Output provides neutral white color and produces an even beam pattern for descentistent clearer visibility
- 700 yard beam distance 3 Modes for Brightness, Clarity and Safety
- Impact Resistant Lens Cover
 IP54 Rated: Water and Dust Resistant
- · LED Limited Lifetime Warranty: LEDs never need to be replaced



M12[™] Trouble Light w/USB Charging

Key Features

Up to 67 hours of run time

- Op to 67 hours of run inne Quickly charges electronics with onboard 2.1A USB port 400 Lumens of TRUEVIEW™ High Definition Output Rotating collar adjusts light from task to area mode IP54 Rated: Water and Dust Resistant TRUEVIEW™ High Definition Output provides neutral
- white color and produces an even beam pattern for clearer visibility
- Four Modes: High, Medium, Low, Strobe Two Stainless Steel Hooks: Designed to be used as a hook or a handle
- · LED Limited Lifetime Warranty: LEDs never need to be replaced





M12[™] Underhood Light 2125-20 TOOL ONLY......\$199.00

Key Features

- 1,350 Lumens of TRUEVIEW[™] High Definition Output
 TRUEVIEW[™] High Definition Output provides neutral white color and produces an even beam pattern for clearer visibility
 FINISHGUARD[™] hooks provide lasting protection against scratches to a unbidited faileb
- vehicle's finish
- 2x more gripping surface for maximum hold
- A mole glipping surface for marking mole
 Rotate, slide, remove and hang light bar for added flexibility and versatility
 Mounting Hooks Extend up to 78" to cover wide cars and trucks
- Light bar with stainless steel hook
 Two light output modes: High and Low
- Sturdy aircraft aluminum frame
- Impact and chemical resistant lens

M12[™] 12:1 Infrared Temp-Gun™

- **Key Features** Measures surface temperatures -22°F to 1022°F
- for use in a variety of applications 12:1 distance-to-spot ratio measures a 1 ft. spot

- 12:10 Istallice-IO-sportate Incoderce of Practice Incoderce Incoderce Incoderce of Practice Incoderce Incoderce of Prac drops
- Hold, Max, Min, Avg, Diff Modes
 Clear button functions, easy setup Overmolded
- 0.95 Fixed Emissivity
- M12[™] ROCKET[™] Dual **Power Tower Light**

2132-20 TOOL ONLY......\$155.00

- **Key Features** • 1,400 Lumens of TRUEVIEW™ High Definition Output
- TRUEVIEW™ High Definition Output provides neutral white color and produces an even beam pattern for clearer visibility
- Light head rotates 210° and pivots 270° for light in any direction
- Powered by M12™ REDLITHIUM™ Batteries or Extension Cord 45% smaller footprint than M18™ ROCKET™ Tower
- Lights Collapses down to 31" with three side handles for
- easy transportation and storage
- Impact resistant, reinforced legs Protective guard secures head during transport and storage
- Low battery indicator flashes when battery pack is
- · LED Limited Lifetime Warranty: LEDs never need to be replaced



12

M12[™] ROVER[™] Service and Repair Flood Light w/USB Charging

Kev Features

700 Lumens of TRUEVIEW™ High Definition Output

- 120° Proving Light Head
 Up to 24 Hours of Runtime with 4.0XC Battery
 Magnetic Mounting

- 2.1Amp USB Output
 Integrated Keyhole for Hanging Overhead
 IP54: Dust and Water Resistance
- 9 ft. Drop Rating





M12 FUEL™ 1/2" X 18" Bandfile

Key Features

- Best in Class Spot Weld Removal Rate
 2 Speed Adjustment Settings (High 3,600 SFM |
 Low 1,800 SFM)
- Forward & Reverse
- Lock-on Button
- Variable Speed Trigger Tool-Free Arm Rotation
- 360 Degree Arm Rotation
- Tool-Free Belt Change
- Belt Alignment Adjustment
- Replaceable Contact Wheel
 Includes: (2) 60 Grit 1/2" x 18" Sanding Belts

M12 FUEL[™] 3/8" X 13" Bandfile

- Key Features Best in Class Spot Weld Removal Rate 2 Speed Adjustment Settings (High 3,600 SFM | Low 1,800 SFM) Forward & Reverse

- Lock-on Button
- Variable Speed Trigger
 Tool-Free Arm Rotation
- 360 Degree Arm Rotation
 Tool-Free Belt Change
- Belt Alignment Adjustment
 Replaceable Contact Wheel
- · Includes: (2) 60 Grit 3/8" x 13" Sanding Belts

M12 FUEL™ **Orbital Detail** Sander

2531-20 TOOL ONLY......\$145.95 **Key Features**

- POWERSTATE™ Brushless Motor: Generates the power to deliver 14K max OPM
- POWERSTATE [™] Brushess Motor: Generates the power to deliver 14K max OPM under load for faster material removal.
 REDLINK PLUS™ Intelligence: Ensures maximum performance and protects from overloads, heating, and over-discharge.
 Orbital sanding motion with 1.5mm orbit diameter delivers a scratch-free stain grade surface finish.
 Compatible with the full lineup of new Milwaukee POWERGRID™ Mesh Sanding Sheats
- Sheets. Lightweight, ergonomic design at 1.3lbs and low vibration minimizes user fatigue.
 Variable speed trigger with lock on button provides unmatched control across four
- speed settings The LED light illuminates the work surface to provide maximum visibility on the jobsite.
- Pad saver protects against excessive heat buildup to extend the life of the backing pad material.
- Sponge pad allows the abrasive to contour to the work surface when working with complex trim profiles

M12 FUEL[™] Low Speed Tire Buffer

2409-21 KIT.....\$275.00

Key Features

- POWERSTATE™ Brushless Motor delivers the power to complete passenger, light truck, and commercial flat repair
- Dedicated buffing and drilling 2-Mode Drive Control™ avoids costly mistakes and performs more consistent flat repairs
- Unmatched Performance with the runtime to complete up to 30 flat repairs on a single XC4.0Ah battery
- · Eliminates Compressors and Hoses, providing greater productivity, portability, and lower cost of ownership LED light to illuminate the work area
- Premium rubber overmold withstands corrosive materials and provides increased comfort when in use
- · Quick change collet for fast and easy change of buffing wheel or carbide cutter
- (1) M12 FUEL™ Low Speed Tire Buffer; (1) Quick Change Adapter

Kit Includes (1) M12™ REDLITHIUM™ CP2.0 Battery; (1) M12™ REDLITHIUM™ XC 4.0 Extended Capacity Battery Pack; (1) M12[™] Lithium-ion Battery Charger; (1) Quick Change Adapter; (1) Carrying Case



M12 FUEL[™] 16 Gauge Variable Speed Nibbler

2476-20 TOOL ONLY......\$219.95

- **Key Features**
- Fast, Clean Cuts in 16GA Mild Steel Up to 7 Feet per Minute
 Power to Cut 22GA Spiral Duct Seams
- Lighter Weight
- Power to Cut 18GA Stainless and 12GA Aluminum Variable Speeds Provides Maximum Control for any Job
- Ergonomically Designed to be Light Weight, Balanced and Comfortable for Continuous Use
- Tool Free 360 Degree Die Holder Rotation
 Chip Collection Bag Included for Easy Clean Up
 LED Work Light









M12[™] Brushless 2" Planer

Key Features

- POWERSTATE ™ Brushless Motor delivers maximum power and long motor life
 14,500 RPMs and 2 Carbide blades for a smooth surface finish
- Dual sided shavings port to direct shavings to either side of the tool · Included universal hose adapter provides compatibility with a wide range of vacuum sizes
- Compact and lightweight design at only 3.1lbs
 2" wide shoe optimized for common trim materials
- 21 depth settings varying from 0 5/64"
 On-tool blade storage for added convenience
- Includes: (1) M12 Brushless 2" Planer, (1) Shavings Port Adapter, (1) Universal Hose Adapter, (4) 2" Carbide Blades, (1) Hex Key

M12[™] Green 360° **3-Plane Laser Kit**

Key Features

- All Day Runtime 15+ Hours
 Brightest Green Laser Optimized for Distance
 Micro Control Pivots on Point

- Micro Control Prote on Fourt 125 ft. Working Range 165 ft. Range with Detector Accuracy: +/- 1/8" @ 33 ft Amplified Rare Earth Magnets Will Not Slide on Steel Studs
- Self Leveling: +/- 4° Tilt IP54 Rated: Water and Dust Resistant
- 1m Impact Resistance
- 1/4-20 & 5/8-11 Thread Mount

(1) M12[™] Green 360° 3-Plane Laser Kit; (1) M12[™] REDLITHIUM[™] XC 4.0 Extended Capacity Battery Pack; (1) M12[™] Lithium-ion Battery Charger; (1) Responsive Laser Alignment Targe; (1) Carrying Case



M12[™] Green 360° Single Plane Laser Kit

3631-21 KIT......\$429.00

- 3631-21 KII

 Key Features

 All Day Runtime 30+ Hours

 Brightest Green Laser Optimized for Distance

 Tether Ready Lanyard Hole Eliminates Drops

 125 ft. Working Range

 165 ft. Range with Detector

 Accuracy: +/- 1/8" @ 33 ft

 Amplified Rare Earth Magnets Will Not Slide on Steel Studs

 Self Leveling: +/- 4° Tilt
- Self Leveling: +/- 4° Tilt
 IP54 Rated: Water and Dust Resistant
- 1m Impact Resistance
- 1/4-20 & 5/8-11 Thread Mount Includes
- (1) M12[™] Green 360° Single Plane Laser Kit; (1) M12[™] REDLITHIUM[™] XC 4.0 Extended Capacity Battery Pack; (1) M12[™] Lithium-ion Battery Charger; (1) Responsive Laser Alignment Target; (1) Laser Track Clip; (1) Carrying Case

2492 N 200th Avenue • Barry, IL 62312 217-335-2236 Fax 217-210-4808 14

Milwaukee

M12[™] Brushless Rotary Tool

Key Features

- Fastest Applications, Most Durable.
 Best-In-Class Application Speed with 30% Faster RPM Under Load.
 Brushless Motor, Redlink™ Intelligence, and steel collet design delivers longer tool life and greater reliability.
 Variable speed with 12 settings offers RPM adjustments from 27 500 to 5 000.
- Variable speed with 12 settings offers RPM adjustments from 27,500 to 5,000. Compact design at 0.8 lbs and ergonomic grip provides greater comfort and control.
- · Integrated collet wrench allows for quick accessory changes with less downtime. • Included 1/8" collet. Compatible with 1/32", 1/16", and 3/32" (not included). • Includes: (1) M12[™] Brushless Rotary Tool







M12 FUEL™ HATCHET™ **6" Pruning Saw Kit**

2527-21 KIT.....\$269.00

Key Features

POWERSTATE ™ Brushless Motor delivers the power to complete cuts in demanding materials

Milwaukee

6

A 46 6 6

lilwaukee

- · Full House Chain minimizes vibration and delivers clean cuts
- Easy Access Chain Tensioner allows for quick adjustments to chain tension
 Automatic Oiler delivers proper chain lubrication and increased productivity
- Translucent Oil Reservoir allows for clear visibility to oil levels
 All Metal Bucking Spikes allow for increased leverage during applications
 Variable Speed Trigger increases user control
 Onboard Storage for Scrench
 Transluce than 5 lba

- Tool with battery weighs less than 5 lbs

- (1) M12 FUEL[™] HATCHET[™] 6" Pruning Saw; (1) M12[™] REDLITHIUM[™] XC
 4.0 Extended Capacity Battery Pack; (1) M12[™] Lithium-ion Battery Charger; (1) Oregon Bar and Chain; (1) Scabbard; (1) Scrench

Related Accessories:



Tilwaukee



M12[™] Compact Spot Blower

• • •

Key Features

- More controlled, faster cleanup
 2-modes and variable speed trigger increase control
 Compact size & rubber nozzle for tight spaces
- Axial fan for best combination of power & run-time
 Maximum Air Speed: 110 MPH
- Maximum Air Volume: 175 CFM
 Rubber nozzle removes debris in hard-to-reach places
- Wide sweeping nozzle efficiently clears debris in open spaces
 Lock-on switch reduces user fatigue



Milwaukee® 6" Saw Chain

49-16-2732.....\$23.75

- **Key Features**
- Length: 6" Pitch: 3/8" Low Profile
- Gauge: .043'
- Drive Links: 28
 To be used with Narrow Kerf Bars
- File Size: 4.5mm
 Optimized to increase run-time

M12[™] Stick Transfer Pump 2579-20 TOOL ONLY......\$195.00

- **Key Features**
- ¾" Outlet Attaches to Standard Garden Hose
- Up to 9 Gallons Per Minute
 Up to 275 Gallons on (1) M12[™] REDLITHIUM[™] XC4.0 Battery
 360° Filter Maximizes Flow in Heavy Debris
 36° Submersible Barrel for Easier Inlet Control
- Threaded Filter Designed for Easy Removal







M12[™] Brushless Pruning Shears

2534-22 KIT......\$245.00 2534-20 TOOL ONLY......\$195.00

Key Features

- Fastest Pruning. Most Control. Reduced Fatigue.
 Power to Cut 1-1/4" Branches
 Fully Compatible with the M12 System, Featuring 150+ Tools
 Up To 1,000 Cuts per Charge in ½" Branches
 Brushless Motor More Power, Longer Life
 Active Blade Control Blade Movement Mirrors trigger Movement for Increased Control and Access Mode Select – Select Full or Half Mode to Match Cut Capacity to Specific
- Applications
 Optimized In-Line Design Increased Access in Tight Spaces
 Slim, Ergonomic Grip More Comfort During Use
 High-Strength Steel Blades Increased Durability
 Wrist Strap Included Retain Pruning Shears, More Control in Application

Includes (1) M12[™] Brushless Pruning Shears; (1) M12[™] Lithium-ion Battery Charger; (1) M12[™] REDLITHIUM[™] CP2.0 Battery



M12[™] 1 Gallon Handheld Sprayer Kit

Key Features

- · Best Pressure Control. No Manual Pumping.
- Instant, Constant, Adjustable Pressure
 Up to 80 PSI & 17' Vertical Spray Distance
- 3-mode pressure adjustment knob to match pressure to application
- Up to 80 Gallons Per Charge With M12™ REDLITHIUM™ CP2.0 Battery Dual diaphragm pump for longer pump life
- One and two hand use for added versatility PSI: 20-80
- Flow Rate: 1 3 GPM
 On-board measuring cup for quick measurements
 Strainer for debris free pouring

(1) M12[™] 1 Gallon Handheld Sprayer Kit; (1) M12[™] Lithium-ion Battery Charger; (1) M12[™] REDLITHIUM[™]

M12 FUEL™ 8" Hedge Trimmer

2533-21 KIT.....\$245.00

- Key Features Increased Control and Access
- Power to Cut 1/2" Branches
 Fastest Cutting
 One Hand Use
- · 8" Blade
- Cut Capacity: 1/2"
- Strokes Per Minute: 2,700
- Weight: 2.8 Lbs. (Tool Only)
 POWERSTATE™ Brushless Motor: delivers 2700 SPM delivering the fastest cutting subcompact hedge trimmer.



M12[™] 2 Gallon Handheld Sprayer Kit

Key Features

- Best Pressure Control. No Manual Pumping
 Instant, Constant, Adjustable Pressure
 Up to 80 PSI & 17' Vertical Spray Distance
 3-mode pressure adjustment knob to match pressure to application
- Up to 80 Gallons Per Charge With M12[™] REDLITHIUM[™] CP2.0 Battery
 Dual diaphragm pump for longer pump life
 One and two hand use for added versatility
- PSI: 20-80 • Flow Rate: .1 - .3 GPM
- On-board measuring cup for quick measurements Strainer for debris free pouring

Includes (1) M12[™] 2 Gallon Handheld Sprayer Kit; (1) M12[™] Lithium-ion Battery Charger; (1) M12[™] REDLITHIUM™ CP2.0 Battery





M18[™] FORCE LOGIC[™] 6T **Knockout Tool Kit** 2677-23 KIT......**\$1,439.99**

M18

- Key Features Punches up to 4" Holes in 14 gauge Mild and Stainless Steel.
- Quick Connect Alignment System speeds up alignment by delivering the easiest set-up, and enabling the clearest view of the work surface
 Part of the M18™ System, featuring over 200+ tools
- 40% Lighter Weight and Compact Size deliver the best clearance in tight spaces
 EXACT™ Punches and Dies are rated for both mild and stainless steel punching
 EXACT™ Dies feature vivid red cross hairs for clearerst alignment.
- clearest alignment Large size ID markings permit easy punch and die
- selection
- The tooth geometry of EXACT™ Punches, and Slug Removal Ports in EXACT™ Dies, deliver optimal slug removal Compatible with competitive accessories

• Compatible With competitive accessories Includes (1) M18[™] FORCE LOGIC[™] 6T Knockout Tool Kit; (1) M18[™] REDLITHIUM[™] CP2.0 Battery; (1) M18[™] & M12[™] Multi-Voltage Charger; (1) 7/ 16" Draw Stud; (1) 3/4" Draw Stud; (1) EXACT[™] Rapid Reset 3/4" Draw Stud Set; (1) Carrying Case; (1) Quick Connect Alignment System

M18[™] Compact Heat Gun Kit

2688-21 KIT......\$299.00

- High Performance Heating Coil: Reach operational temperature in 7 seconds
 REDLINK™ Intelligence: Temperature management system provides maximum life
 Compatible with all M18™ REDLITHIUM™ Battery Packs
 Most emperate logiting heat guin; 6.4™ logge
- · Most compact electric heat gun: 6.4" long
- Guarded Nozzle: Increased protection for work surfaces
- Ladder Hook: Easily hang between applications LED Light
- (1) M18[™] Compact Heat Gun (Tool Only); (1) M18[™] REDLITHIUM™ XC5.0 Extended Capacity Battery Pack

Knockout Tool Kit 2676-23 KIT......\$1,935.00 2676-20 TOOL ONLY \$1,349.00

M18[™] FORCE LOGIC[™] 10T



- Powerful hydraulic pump delivers up to 10 tons of force
- Powerful hydraulic pump delivers up to 10 fors of force Powerful enough to punch 6" Holes in 12 gauge mild steel, and 14 gauge Stainless Steel Part of the M18[™] System, featuring over 200+ tools Quick Connect Alignment System speeds up alignment by delivering the easiest set-up, and enabling the clearest view of the work surface
- EXACT™ Punches and Dies are rated for both mild and
- stainless steel punching
- EXACT™ Dies feature vivid red cross hairs for clearest alignment
- Large size ID markings permit easy punch and die selection The tooth geometry of EXACT™ Punches, and Slug Removal Ports in EXACT™ Dies, deliver optimal slug removal Includes

Includes (1) MI8™ FORCE LOGIC™ 10T Knockout Tool Kit; (2) MI8™ REDLITHIUM™ XC Extended Capacity Battery; (1) MI8™ & MI2™ Multi-Voltage Charger; (1) 7/ 16" Draw Stud; (1) 3/4" Draw Stud; (1) Adaptor for Other Major Brands of Punches and Dies; (1) EXACT™ Rapid Reset 3/4" Draw Stud Set; (1) Ball Stud; (1) Carrying Case; (1) Coupler; (1) Quick Connect Collar



M18[™] Brushless **Threaded Rod Cutter** Kit

2872-21 KIT......\$425.00 2872-20 TOOL ONLY......\$359.00

- **Key Features**
- 1-1/2" Trim Length Delivers Even, Uniform Cuts Every Time · Auto Jaw Opening for Fast, Repetitive Cuts
- Brushless Motor provides more power, more run-time, and longer life
- Centered Grip Optimized for One-Handed **Overhead Operation**
- Clearest Line of Sight While Making Overhead Cuts Cuts 1/4", 3/8" & 1/2" Mild Steel, 1/4" & 3/8'
- Stainless Steel, Coarse Threaded Rod Delivers 400+ Cuts on 3/8" Mild Steel Per Charge with a M18™ 2.0Ah Battery Delivers Clean, Burr-Free Cuts for Threading Nuts
- on by Hand Easy Die Changes Using Allen Key Stored On
- Tool Flat Horizontal Position for Benchtop Use
- Four Sided Rotatable Cutting Dies Allow You to Cut Three Different Sizes of Threaded Rod With the Same Tool
 Improved Cutting, No Chips or Sparks
 LED Light Illuminates Cut Area
 Powers through 1/2" Mild Steel & 3/8" Stainless
- Steel Threaded Rod in Seconds Reverse Button for Unintended Cuts



Related Accessories:

1/4", 3/8", 1/2" REPLACEMENT

CUTTING DIE SET

48-44-2872

\$65.00

2 aunan f









M18 FUEL™ 1/2" Hammer Drill/Driver Kit

2904-22 KIT......\$309.00

Key Features

M18 FUEL[™] Mud Mixer with 180° Handle

2810-22 KIT......\$350.00 2810-20 TOOL ONLY......\$210.00

Key Features

Milwauk

- Power To Mix Heavy Compounds, such as concrete and mortar
- Ultimate Speed Control: 3 different ways of controlling speed for clean and consistent mixes (8-Speed Setting Dial, Variable Speed Trigger and a Lock On Button) Up To 15 Buckets Per Charge (5.0Ah battery and 5
- gallon buckets) 180° Adjustable handle with 16 adjustable settings for
- user to optimized based on preference and comfort 1/2" Keyed Chuck
- Chuck Key with on-tool storage

LED Light
 Kit Includes

 (1) M18 FUEL™ Mud Mixer with 180° Handle (Tool Only)
 (1) Chuck Key



M18 FUEL™ 1-1/2" Lineman Magnetic Drill High Demand[™] Kit 2788HD KIT......\$2699.99

- **Key Features**
- Self-Powered Magnet Base Operates Independently of Power Source and Delivers up to 2,000 lbs. of Holding Force
 1-1/2" Annular Cutter Capacity 1/2" Twist Bit Capacity
 2 Speed Gear Box: 400/690 RPM
 Stroke Length: 5-3/4"

- Motor Head Adjustment: 5-1/8"

Mit Includes (1) M18 FUEL™ 1-1/2" Lineman Magnetic Drill; (2) M18™ REDLITHIUM™ HIGH OUTPUT™ XC8.0 Battery; (1) Safety Strap; (1) Magnetic Lubrication Tank; (1) Chuck Key; (1) Carrying Case; (1) AC/DC Vehicle Charger; (1) 3/4" Weldon to ½" Chuck adapter; (2) 1" Retractable Pilot Pin

- Most Powerful Hammer Drill
 Only 6.9" in length for access into tight spaces and reduced fatigue
 Auto-Stop™ Control Mode, Enhanced Safety
 Fastest Drilling and Driving applications under load
 Auto-Stop Feature to Protect from overroation in a bindup for enhanced safety equipmed with a dedicated autostop for enhanced safety, equipped with a dedicated autostop light on foot of tool to indicate a protection event
- 1/2" all-metal chuck with carbide teeth for maximum durability, grip and bit retention Mechanical Clutch for consistency in driving a wide range of
- fasteners Unmatched Performance with the most runtime in class with
- the XC5.0Ah batteries Hammer Drill Mode for Fast Drilling into Brick, Block or
- Concrete All-metal belt clip for portability
- 1400 in-lbs of torque
- LED light for better visibility in low-light situations
 Kit Includes

 (1) M18 FUEL™ 1/2" Hammer Drill/Driver Kit;
 (2) M18™
 REDLITHIUM™ XC5.0 Extended Capacity Battery Pack;
 (1) M18™ & M12™ Multi-Voltage Charger;
 (1) Side Handle;
- (1) Blow Molded Case



Milwaukee

M18 FUEL[™] 1/2" **Drill/Driver Kit**

2903-22 KIT				
2903-20 TOOL ONLY	\$ 17	9.	0	0
Key Eastures				

reatures

- Most Powerful Drill Only 6.9" in length for access into tight spaces and reduced fatigue
- Auto-Stop™ Control Mode, Enhanced Safety
 Fastest Drilling and Driving applications under load
 Auto-Stop Feature to Protect from overroation in a bindup for enhanced safety, equipped with a dedicated autostop light on foot of tool to indicate a protection event
 1/2" all motal chuck with corbide tooth for maximum
- 1/2" all-metal chuck with carbide teeth for maximum durability, grip and bit retention Mechanical Clutch for consistency in driving a wide range of
- fasteners Unmatched Performance with the most runtime in class with
- the XC5.0Ah batteries All-Metal Gearcase for ultimate durability
- All-metal belt clip for portability
 1400 in-lbs of torque
- LED light for better visibility in low-light situations
- Kit Includes

 (1) M18 FUEL™ 1/2" Drill/Driver Kit; (2) M18™

 REDLITHIUM™ XC5.0 Extended Capacity Battery Pack;

 (1) M18™ & M12™ Multi-Voltage Charger; (1) Side Handle;

 (1) Blow Molded Case

M18[™] Right Angle Drill

Key Features

- 3/8-inch Single Sleeve Ratcheting Chuck: Allows quick
- and easy bit changes and maximum grip Built-in LEDs: Illuminate work surface and indicate clutch position • Innovative Electronic Clutch: Delivers up to 125 in-lbs of
- torque with 11 settings plus drill mode for complete control in fastening applications











M18 FUEL™ SUPER HAWG™ Right Angle Drill w/QUIK-LOK™

2811-20 TOOL ONLY......\$412.00

Key Features • All Metal Side Handle for optimal control

- As Fast As Corded
 Compatible with all M18™ batteriesPart of the M18 FUEL™ System Featuring 175+ **Power Tool Solutions**
- Generates Corded Power
- UED light to illuminate work areas
 M18 REDLITHIUM™ HIGH OUTPUT™ XC6.0 Battery Pack delivers over 100 2-9/16" holes per charge, and has 50% More Power and Runs 50% Cooler vs. REDLITHIUM™ XC
- XC
 Mechanical Clutch in Low Speed
 POWERSTATE ™ Brushless Motor provides constant power under heavy load to power through 6-1/4" in. holes
 QUIK-LOK ™ Chuck
 REDLINK PLUS ™ Intelligence ensures maximum performance and protects from surploads heating and over-discharge
- overloads, heating and over-discharge Up to 100 2-9/16" Holes Per Charge



M18 FUEL[™] HOLE HAWG® 1/2" **Right Angle Drill**

2807-20 TOOL ONLY......\$287.00

Key Features

- Fastest Rough-Ins
 Lightest right angle drill
 Up to 220-7/8 in. holes per charge
- All metal 1/2 in. keyed chuck POWERSTATE™ brushless motor provides constant power under heavy load to
- FOWERSTATE™ brushless motor provides constant power under heavy load to power through 2-9/16 in. holes M18™ REDLITHIUM™ HIGH OUTPUT™ XC6.0 battery pack delivers over 220-7/8 in. holes per charge, and has 50% more power and runs 50% cooler versus REDLITHIUM™ XC
- LED light to illuminate the work area Compatible with all M18[™] Batteries
- · Ergonomic top handle for maximum comfort

M18 FUEL™ Hole Hawg™ Right Angle Drill w/Quik-Lok™

Milwaukee

2808-20 TOOL ONLY......\$299.95

Key Features

- Fastest Rough-Ins
 Lightest Right Angle Drill
 Up to 220 7/8" Holes Per Charge
 QUIK-LOK™ Chuck
 POWERSTATE™ Brushless Motor provides constant power under heavy load to
- POWERSTATE [™] Brushiess Motor provides constant power under neavy load to power through 2-9/16" in. holes
 REDLINK PLUS™ Intelligence ensures maximum performance and protects from overloads, heating and over-discharge
 M18 REDLITHIUM™ HIGH OUTPUT™ XC6.0 Battery Pack delivers over 220 7/8" holes per charge, and has 50% More Power and Runs 50% Cooler vs. REDLITHIUM™ XC
- LED light to illuminate the work area Compatible with all M18[™] batteries
- Ergonomic Top Handle for maximum comfort



M18 FUEL[™] SUPER HAWG[™] 1/2" Right Angle Drill

Key Features

- All Metal 1/2" Keyed Chuck
 All Metal Side Handle for optimal control
- As Fast As Corded Compatible with all M18[™] batteries
- Generates Corded Power

- LED light to illuminate work areas
 Mechanical Clutch in Low Speed
 Part of the M18 FUEL™ System Featuring 175+ Power Tool Solutions
 POWERSTATE™ Brushless Motor provides constant power under heavy load to power
- REDLINK PLUS™ Intelligence ensures maximum performance and protects from overloads, heating and over-discharge
- Up to 100 2-9/16" Holes Per Charge



M18 FUEL™ 1-3/4" SDS MAX Rotary Hammer Kit w/(2) 12.0 Batteries

• Max Control, Enhanced Safety • Chips 1/2 Ton of Material Per Charge • ONE-KEY™ Compatible: Ability to Customize, Track and Manage tools for increased

(1) M18 FUEL™ 1-3/4" SDS Max Rotary Hammer w/ ONE KEY™; (2) M18™
 (1) M18 FUEL™ 1-3/4" SDS Max Rotary Hammer w/ ONE KEY™; (2) M18™
 REDLITHIUM™ HIGH OUTPUT™ HD12.0 Battery Pack; (1) M18™ & M12™ Rapid
 Charger products; (1) Carrying Case; (1) Grease Tube; (1) Side Handle

Key Features

AUTOSTOP™ E-Clutch

· 2.900 BPM

8.1 ft lbs Impact Energy
Generates 15A Corded Power

productivity and investment protection • 380 RPM

2 Mode: Rotary Hammer and Hammer Only





M18 FUEL™ 1" SDS Plus D-Handle **Rotary Hammer**

2713-22 KIT.		\$499.00
2713-20 TOO	L ONLY	\$245.00

Key Features

- 1.7 ft lbs of impact energy Compatible with all M18 batteries and M18 chargers
- Drilling Mode 3-Mode: Rotary Hammer, Hammer Only, Rotation Only
 FUEL technology: delivers faster than corded speed, corded durability, and all day work on one charge
- · In-line ergonomics provide extended reach for overhead and downward drilling POWERSTATE Brushless motor provides faster than corded speed
- REDLINK PLUS intelligence: integrates full-circle communication between tool, battery and charge
- REDLITHIUM XC 5.0 battery packs: provide 20% more power and 2X more recharges than standard lithium-ion batteries
- Solid Bit Capacity 1 inch
 Thin Wall Core Bit Capacity 2-1/2 inch
- (1) M18 FUEL[™] 1" SDS Plus D-Handle Rotary Hammer (Tool Only)



2915-232DE KIT	.\$829.00
2915-20 TOOL ONLY	.\$449.00

29.00

Key Features

POWERSTATE™ Brushless Motor delivers maximum power and long motor life
 REDLINK PLUS™ Intelligence: Integrates full-circle communication between tool.

- battery and charger to protect from overloading, overheating, and over-discharging.
 The M18™ REDLITHIUM™ HIGH OUTPUT™ XC6.0 Battery Pack provides 50% more power and runs 50% cooler vs M18™ REDLITHIUM™ XC battery packs
- 3.6 ft-lbs Impact Energy ONE-KEY™ technology
- ONE-KEYT^M technology allows for tracking, tool security, and inventory management
 AVS Anti-Vibration System: Minimizes vibration for maximum comfort
- · 3 Mode: Rotary Hammer, Hammer Only, Rotary Only
- 800 RPM

4 600 BPM

Kit Includes (1) M18 FUEL™ 1-1/8" SDS Plus Rotary Hammer w/ ONE-KEY™

M18 FUEL™ 1-9/16" SDS Max **Rotary Hammer** 2717-22HD KIT......\$865.00

2717-20 TOOL ONLY......\$585.00 **Key Features**

- Milwaukee® POWERSTATE™ Brushless Motor provides more power, more run-
- time, and longer life. REDLINK PLUS™ Electronic Intelligence enables advanced communication between your batteries and tools, allowing for unmatched levels of performance, protection, and productivity. The Milwaukee® REDLITHIUM™ Battery Pack is the most durable pack on the

REDLINK Plus™ intelligence: integrates full-circle communication between the tool, battery and charger to protect from overloading, overheating and over-discharging. **Kit Includes**

(1) M18 FUEL™ 1-9/16" SDS Max Rotary Hammer

M18[™] Cordless 5/8" SDS Plus **Rotary Hammer** 2612-20 TOOL ONLY

\$229.00

Key Features 2-Mode operation: Choose rotary hammer or rotation only for added

versatility LED light: Illuminates dark work spaces
 Powerful 18-volt motor: Delivers 0-1,300 RPM and 0-7,000 BPM







Milwa

Milwauke

M18



M18 FUEL™ 1" SDS Plus Rotary Hammer

2912-22 KIT.....\$599.00 2912-20 TOOL ONLY \$330.00

Key Features

- POWERSTATE™ Brushless Motor: Provides 2 ft-lbs of impact energy, 1,330
- POWERSTATE™ Brushless Motor. Frondes 2 tens of impact energy, 1,000 RPM, and 4,800 BPM
 The M18™ REDLITHIUM™ HIGH OUTPUT™ XC6.0 Battery Pack provides 50% more power and runs 50% cooler vs M18™ REDLITHIUM™ XC battery packs
 REDLINK PLUS™ Intelligence: Integrates full-circle communication between tool, battery and charger to protect from overloading, overheating, and over-discharging
- Fastest drilling rotary harmer in class
 AUTOSTOP Kickback Control enhances safety by electronically sensing a tool
- With the M18 REDLITHIUM HIGHOUTPUT 6.0 Battery, the M18 FUEL 1" SDS
 Plus Rotary Hammer can deliver up to 125 holes of runtime of 3/8" x 2" holes
- AVS Anti-Vibration System: Minimizes vibration for maximum comfort
 3 Mode: Rotary Hammer, Hammer Only, Rotary Only
- Kit Includes (1) M18 FUEL™ 1" SDS Plus Rotary Hammer

M18™ **HAMMERVACTM Dedicated Dust** Extractor

2715-DE TOOL ONLY \$179.50

Key Features

- Adjustable Depth Stop and Ruler: Easily and precisely adjusts for accurate hole depths. High Capacity Dust Box: Work longer without emptying dust box as often.
- Dust Containment Box: Built-in cleaning mechanism achieves OSHA Table 1 Compliance for better suction over time
- Replaceable Certified HEPA Filter: Filters 99.97% of all particles greater than 0.3 µm

M18™ HAMMERVAC™ **Dedicated Dust** Extractor

2712-DE KIT \$170.00 **Key Features**

- · Adjustable Depth Stop and Ruler: Easily and precisely adjusts for accurate hole depths.
- High Capacity Dust Box: Work longer without emptying dust box as often.
- Dust Containment Box: Built-in cleaning mechanism achieves OSHA Table 1 Compliance for better suction over time.
- Replaceable Certified HEPA Filter: Filters 99.97% of all particles greater than 0.3 µm

M18 FUEL[™] 1/4" Hex Impact Driver Kit

2953-22 KIT	\$309.00
2953-20 TOOL ONLY	\$159.00
Key Features	

- POWERSTATE™ Brushless motor delivers unmatched power for full range of capability to complete the widest variety of applications
- Increase productivity on the jobsite with the fastest driving speed of any impact driver without sacrificing power or control
- ULTIMATE TRIGGER CONTROL by providing smooth acceleration for small fasteners to prevent stripping of screws or damaging of materials Tri-LED Lighting for maximum workspace visibility Compact Size (4.47") for access in tight spaces 4-Mode Drive Control

- 2000 in-lbs of torque 3900 RPM
- Single Handed Bit Insertion for Ease of Use

- Allos (with battery) All-metal belt clip for portability Compatible with all M18™ batteries & chargers Most Powerful
- Fastest Driving Speed
- Ultimate Trigger Control

Kit Includes (1) M18 FUEL™ 1/4" Hex Impact Driver; (2) M18™ REDLITHIUM™ XC5.0 Extended Capacity Battery Pack; (1) M18[™] & M12[™] Multi-Voltage Charger; (1) Blow Molded Case; (1) Belt Clip



2760-22 KIT	\$329.00
2760-20 TOOL ONLY	\$159.00
Key Features	-

- FLUID-DRIVE hydraulic powertrain reduces metal on metal contact within the tool, delivering quieter
- operation, smoother performance and increased durability over a standard impact POWERSTATE™ brushless motor outperforms all
- leading competitors REDLINK PLUS intelligence prevents damage to the
- tool and battery due to overloading or overheating 4-mode drive control provides greater control over
- output speed and power Includes: one 2760-20 1/4 in. hex hydraulic driver,
- belt clip, 1 bit holder Compatible with all M18™ batteries and chargers
- Kit Includes
 (1) M18 FUEL™ SURGE™ 1/4" Hex Hydraulic Driver;
 (1) Belt Clip; (1) Bit Holder







M18 FUEL[™] Drywall Screw Gun

2866-20 TOOL ONLY......\$159.00 **Key Features**

 Auto Start Mode: The tool trigger can stay locked on without the motor running. Once the screw comes in contact with the drywall, the motor automatically starts, resulting in less noise between screws and 3x longer run time. Compatible with all M18™ batteries

- Ergonomically designed to be light weight, balanced and comfortable for continuous use
- LED on foot of tool for better lighting in dark
- spaces M18™ REDLITHIUM™ XC5.0 battery pack: Delivers 64 sheets per charge and the CP2.0
- delivers 27 sheets per charge POWERSTATE™ Brushless Motor: Delivers 4,500 RPM's to provide faster than corded productivity

Related Accessory:



Collated Magazine

M18

Key Features Screw Capacity: Up to 2"
 Compatible with all major screw brands.
 49-20-0001 \$89.00

M18[™] Cordless 2-Speed 1/4" Right Angle Impact Driver

- **Key Features** Head allows for greater access to complete a wider variety of
- applications Speed Drive-Control[™] offers greater control over applications
- 1/4" hex drive with 1" bit acceptance for tighter accessibility and a wider range of useable accessories
- · Extended paddle switch for multiple grip options



M18[™] Cordless 2-Speed 3/8" Right Angle Impact Wrench

2668-20 TOOL ONLY......\$179.00

- Key Features 1.4" Head allows for greater access to complete a wider variety of applications
- applications 2-Speed Drive-Control™ offers greater control over applications 3/8″ anvil with friction ring for fast, easy socket change
- Extended paddle switch for multiple grip option

M18 FUEL[™] 1/4" Blind Rivet Tool w/ ONE-KEY™

Milwaukee

Key Features

- Up to 50% faster than cordless competitors
 Maximum tool and jaw durability provide up to 3X longer life
 Eliminates compressors and hoses providing lower cost of ownership, greater
- productivity, more portability and more safety Installs 3/16" (4.8mm), 7/32" (6.0mm), 1/4" (6.4mm) and 9/32" (7.0mm) aluminum, steel, and stainless steel rivets
- Installs up to 500 1/4" aluminum blind rivets on one REDLITHIUM™ CP 2.0Ah battery
- charge POWERSTATE™ Brushless Motor delivers 4,500 lbs. (20kN) of pulling force for high strength blind rivets in all materials
- 1.18" stroke length
 Weighs only 5.6 lbs. with REDLITHIUM™2.0Ah battery
- Only 12.5" in length including the mandrel collector
 ONE-KEY™ Compatible: Ability to Track and Manage tools for increased productivity and investment protection · Premium rubber over-mold withstands corrosive materials and provides increased

comfort when in use **Related Accessories:**



49-16-2660RP \$35.00









MIRELIEI

M18 FUEL™ 5-Tool Combo Kit

Key Features

2904-20 Hammer Drill: Only 6.9" in length for access into tight spaces and reduced fatique

Milwaukee

MOFUEL

- Patigue
 2904-20 Hammer Drill: Auto-Stop Feature to prevent from over-rotation in a bindup for enhanced safety, equipped with a dedicated autostop light on foot of tool to indicate a AutoStop event
 2953-20 Impact Driver: Tri-LED Lighting for maximum workspace visibility
 2953-20 Impact Driver: ULTIMATE TRIGGER CONTROL by providing smooth acceleration for small fasteners to prevent stripping of screws or damaging of materials.
- materials 2821-20 SAWZALL Recip Saw: 1-1/4 in. stroke length removes more material with each stroke
- 2730-20 6-1/2 in. Circular Saw: POWERSTATE brushless motor: outpowers all other
- 18-volt cordless circular saws and provides up to 3x longer tool life 2735-20: Milwaukee M18 cordless LED work light has more than 600-times the life of conventional incandescent bulbs and runs up to 4-times as long
- REDLITHIUM XC 5.0 Ah battery packs: deliver more work per charge and more work over the life of the pack than competitors • REDLINK PLUS intelligence: ensures optimal performance and provides overload
- protection to prevent damage to the tool and battery during heavy applications while still maintaining compatibility across the entire M18 system Compatible with all M18 batteries and tool
- Includes: one 2904-20 hammer drill/driver, one 2953-20 impact driver, one 2821-20 SAWZALL reciprocating saw, one 2730-20 6-1/2 in. circular saw, one 2735-20 LED work light, two 48-11-1850 batteries, one 48-59-1812 battery charger, 1 contractor

M18 FUEL™ 7-Tool Combo Kit

3697-27 COMBO KIT......\$1,179.00

Key Features

- 2904-20 Hammer Drill: Only 6.9" in length for access into tight spaces and reduced fatique
- 2904-20 Hammer Drill: Auto-Stop Feature to prevent from over-rotation in a bindup for enhanced safety, equipped with a dedicated autostop light on foot of tool to indicate a AutoStop event
- 2953-20 Impact Driver: Tri-LED Lighting for maximum workspace visibility
 2953-20 Impact Driver: ULTIMATE TRIGGER CONTROL by providing smooth acceleration for small fasteners to prevent stripping of screws or damaging of materials
- · 2821-20 SAWZALL Recip Saw: 1-1/4 in. stroke length removes more material with each stroke 2730-20 6-1/2 in. Circular Saw: POWERSTATE brushless motor: outpowers all other
- 18-volt cordless circular saws and provides up to 3x longer tool life • 2880-20 M18 Fuel 4-1/2 in Grinder w/Paddle switch: Power to grind: world's first


- 2880-20 M18 Fuel 4-1/2 in Grinder w/Paddle switch: Power to grind: world's first cordless grinder with corded performance
 2962-20 Mid Torque Impact Wrench: 4-mode DRIVE CONTROL provides greater control over output speed and power, includes auto shut-off and bolt-removal control
 2735-20: Milwaukee M18 cordless LED work light has more than 600-times the life of conventional incandescent bulbs and runs up to 4-times as long
 REDLITHIUM XC 5.0 Ah battery packs: deliver more work per charge and more work over the life of the pack than competitors
 REDLINK PLUS intelligence: ensures optimal performance and provides overload protection to prevent damage to the tool and battery during heavy applications while protection to prevent damage to the tool and battery during heavy applications while still maintaining compatibility across the entire M18 system • Compatible with all M18 batteries and tool
- Includes: one 2904-20 Hammer Drill/Driver, one 2953-20 Impact Driver, one 2821-20 SAWZALL Reciprocating Saw, one 2730-20 6-1/2 in. Circular Saw, one 2880-20 M18 Fuel 4-1/2 in Grinder w/Paddle switch, one 2962-20 M18 Fuel 1/2" Mid Torque Impact Wrench w/Friction Ring, one 2735-20 LED work light, two 48-11-1850 batteries, one 48-59-1812 battery charger, 2 contractor bags

M18 FUEL[™] 2-Tool Combo Kit

Milwaukee

- Key Features POWERSTATE™ Brushless Motor delivers the power to complete the widest range of applications of any hammer drill driver POWERSTATE™ Brushless motor delivers unmatched power for full range of
- capability to complete the widest variety of applications
- Increase productivity on the jobsite with the fastest driving speed of any impact driver without sacrificing power or control
 Drill is only 6.9" in length for access into tight spaces and reduced fatigue
 ULTIMATE TRIGGER CONTROL by providing smooth acceleration for small fasteners to prevent stripping of screws or damaging of materials
- Fastest Drilling and Driving applications under load Auto-Stop Feature to Protect from over-rotation in a bind-up for enhanced
- safety, equipped with a dedicated autostop light on foot of tool to indicate a protection event
- Impact is only 4.47" for access in tight spaces 4-Mode Drive Control 2000 in-Ibs of torque

- Mechanical Clutch for consistency in driving a wide range of fasteners Hammer Drill Mode for Fast Drilling into Brick, Block or Concrete Up to 3900 RPM for the Impact Driver









Milwauk

M18 FUEL™ 1/2" **Compact Impact** Wrench w/Friction **Ring Kit**

2855-22 KIT	\$439.00
2855-20 TOOL ONLY	\$219.00

Key Features

- 4.9^s in length provides most access in tight spaces
 The POWERSTATE™ brushless motor delivers up to 250
- ft-lbs. of nut-busting torque Tri-LEDs deliver high definition lighting to increase workspace visibility with less shadows
 4-Mode DRIVE CONTROL™ provides greater control over
- output speed and power. Includes auto shut-off and bolt-
- removal mode
- Auto shut-off mode prevents over tightening and increases productivity by applying no more than 20 ft-lbs. of torque.
 Bolt-removal mode offers more control after bolt breakaway as RPMs drastically slow down once the bolt is loosened.

As the weat of the static and show down once the both is locsened. Kit Includes (1) M18 FUEL™ 1/2" Compact Impact Wrench w/ Friction Ring Bare Tool; (2) M18™ REDLITHIUM™ XC5.0 Extended Capacity Battery Pack; (1) M18™ & M12™ Multi-Voltage Charger; (1) Carrying Case

M18 FUEL[™] 1/2" **Compact Impact** Wrench w/Pin Detent Kit

2855P-20 TOOL ONLY......\$219.00 **Key Features**

- 4.9^{tr} in length provides most access in tight spaces
 The POWERSTATE™ brushless motor delivers up to 250 ft-lbs. of nut-busting torque
- Tri-LEDs deliver high definition lighting to increase In-LEDs deriver high deministringing to instance workspace visibility with less shadows
 4-Mode DRIVE CONTROL™ provides greater control
- over output speed and power. Includes auto shut-off and bolt-removal mode
- Auto shut-off mode prevents over tightening and increases productivity by applying no more than 20 ftlbs, of torque
- Bolt-removal mode offers more control after bolt breakaway as RPMs drastically slow down once the bolt is loosened.

M18 FUEL™ 3/8" **Compact Impact Wrench** w/ Friction Ring Kit

2854-22 KIT	
2854-20 TOOL ONLY	\$219.00
Mary Prostantian	

- Kev Features
- POWERSTATE™ Brushless Motor delivers 210 ft-lbs. of fastening torque • REDLINK PLUS™ Intelligence prevents damage to the tool
- and battery due to overloading or overheating REDLITHIUM™ Batteries deliver more work per charge
- and more work over the life of the battery 4-Mode DRIVE CONTROL[™] provides greater control over
- Utilizes a Friction Ring design to ensure quick & easy socket changes

Kit Includes (1) M18 FUEL™ 3/8" Compact Impact Wrench w/Friction Ring (Tool Only); (2) M18™ REDLITHIUM™ XC5.0 Extended Capacity Battery Pack; (1) M18™ & M12™ Multi-Verberger (4) Operating (2) Pack (1) M18™ & M12™ Multi-Voltage Charger; (1) Carrying Case; (1) Belt Clip

M18 FUEL[™] 1/2" **Mid-Torque Impact** Wrench w/Pin Detent

2962P-22 KIT......\$469.00 2962P-20 TOOL ONLY \$249.00

Key Features

- Best power to weight ratio is offered as the tool provides
 650 ft-lbs. of nut-busting torque at only 5.1 lbs. with a 5.0Ah battery
- 6.0" in length provides most access in tight spaces · Tri-LEDs deliver high definition lighting to increase
- workspace visibility with less shadows 4-Mode DRIVE CONTROL™ provides greater control over output speed and power. Includes auto shut-off and bolt-removal mode
- Auto shut-off mode prevents over tightening and increases productivity by applying no more than 35 ftlbs. of torque.

(1) M18 FUEL™ 1/2 " Mid-Torque Impact Wrench w/Pin Detent

M18 FUEL[™] 1/2" Mid-**Torque Impact Wrench** w/Friction Ring Kit

2962-22R		
2962-22 KIT	\$439.00	
2962-20 TOOL ONLY	\$249.00	

Key Features

- Best power to weight ratio is offered as the tool provides 650 ft-lbs. of nut-busting torque at only 5.1 lbs. with a 5.0Ah battery.
- 6.0" in length provides most access in tight spaces Tri-LEDs deliver high definition lighting to increase workspace visibility with less shadows 4-Mode DRIVE CONTROL™ provides greater control
- over output speed and power. Includes auto shut-off and bolt-removal mode
- Auto shut-off mode prevents over tightening and increases productivity by applying no more than 35 ft-
- lbs. of torque. Bolt-removal mode offers more control after bolt breakaway as RPMs drastically slow down once the bolt is loosened

Is roosened. **Kit Includes** (1) M18 FUEL[™] 1/2" Mid-Torque Impact Wrench w/ Friction Ring; (2) M18[™] REDLITHIUM[™] XC5.0 Extended Capacity Battery Pack; (1) M18[™] & M12[™] Multi-Voltage Charger; (1) Carrying Case

M18 FUELTM 3/8" Mid-**Torque Impact Wrench** w/Friction Ring Kit

2960-22 KIT	\$439.00
2960-22R KIT	\$499.00
2960-20 TOOL ONLY	\$249.00

- Best power to weight ratio is offered as the tool provides 600 ft-lbs. of nut-busting torque at only 5.0 lbs. with a
- 6.0" in length provides most access in tight spaces
 Tri-LEDs deliver high definition lighting to increase
- workspace visibility with less shadows 4-Mode DRIVE CONTROL™ provides greater control over output speed and power. Includes auto shut-off and bolt-removal mode
- · Auto shut-off mode prevents over tightening and increases productivity by applying no more than 35 ftlbs. of torque.

Kit Includes (1) M18 FUEL™ 3/8 " Mid-Torque Impact Wrench; (2) M18™ REDLITHUM™ XC5.0 Extended Capacity Battery Pack; (1) M18™ & M12™ Multi-Voltage Charger; (1) Carrying Case



M18



M18



M18



24



Key Features 5.0Ah battery



M18 FUEL[™] w/ONE-**KEY[™] High Torque** Impact Wrench 3/4" Friction Ring Kit

2864-20 TOOL ONLY......\$349.00

Key Features • Up to 1500 ft-lbs Nut-Busting Torque

- Most Compact
- Most Repeatable Torque POWERSTATE™ brushless motor delivers up to 1200ft-lbs of fastening torque and 1500ft-lbs of nut-busting torque • Most compact cordless High Torque Impact Wrench in its class
- at 8.59° in length M18 FUEL with ONEKEY™ technology provides the most repeatable Impact Wrench in the industry
- Easily toggle up to four custom performance profiles that can be saved to the memory of the tool
- Features a friction ring with thru-hole design to ensure quick and easy socket changes

· LED light to illuminate the work area

Kit Includes (1) M18 FUEL™ w/ ONE-KEY™ High Torque Impact Wrench 3/4" Friction Ring Bare Tool; (2) M18™ REDLITHIUM™ XC5.0 Extended Capacity Battery Pack; (1) M18™ & M12™ Multi-Voltage Charger

M18 FUEL[™] 1" High **Torque Impact Wrench** w/ONE-KEY[™] Kit

2867-22 KIT......\$1,029.00 2867-20 TOOL ONLY......\$759.00

Key Features

- POWERSTATE™ Brushless Motor delivers up to
- POWERSTATE III BUSINESS Motor delivers up to 1,800 ft-lbs. Nut-Busting Torque
 Up to 7 lbs. Lighter Weight allowing for less user fatigue
 Eliminates Compressors and Generators, providing greater portability and lower cost of ownership
- 4-Mode DRIVE CONTROL™ provides greater control over
- Integrated lanyard loop allows for safer use and easier storage
 ONE-KEY™ Compatible: Ability to Customize, Track and Manage tools for increased productivity and investment protection. Includes the ability to set a repeatable torque output
- for maximum control. Handle rotates 270 degrees and easily adjusts without a tool
- LED light to illuminate the work area
 Premium rubber overmold withstands corrosive materials and
- provides increased comfort when in use

 (1) M18 FUEL™ 1" High Torque Impact Wrench w/ONE-KEY™;
 (2) M18[™] REDLITHIUM™ HIGH OUTPUT™ XC8.0 Battery;
 (1) M18[™] & M12[™] Rapid Charger;
 (1) Tool-Free Adjustable Handle; (1) Lanyard Loop

M18 FUEL™ 1" D-Handle Ext. Anvil **High Torque Impact Wrench w/ ONE-**KEY[™] Kit

2869-22HD KIT......\$1,359.00

Key Features

- POWERSTATE™ Brushless Motor delivers up to 2,000 ft-lbs. Nut-Busting Torque, Making it the World's Most Powerful Cordless Impact Wrench
 Unmatched Productivity with the runtime to Remove & Install up to 120 Lug Nuts on a single HIGH OUTPUT™ HD12.0Ah battery
 4-Mode DRIVE CONTROL™ provides greater control over output speed and power.
 ONE-KEY™ Compatible: Ability to Customize, Track and Manage tools for increased productivity and investment protection. Includes the ability to set a repeatable forcing output
- productivity and investment protection. Includes the ability to set a repeatable torque output
- for maximum control Tri-LEDs deliver high definition lighting to increase workspace visibility with less shadows
 360° adjustable and removable side handle
- (1) M18 FUEL™ 1" D-H; (2) M18™ REDLITHIUM™ HIGH OUTPUT™ HD12.0 Battery Packp; (1) M18 FUEL™ 1" D-H; (2) M18™ REDLITHIUM™ HIGH OUTPUT™ HD12.0 Battery Packp; (1) M18™ & M12™ Rapid Charger; (1) Tool-Free Adjustable Handle; (1) Lanyard Loop; (1) Carrying Case

M18 FUEL[™] **1" D-Handle High Torque Impact Wrench** w/ONE-KEY[™] Kit

Milwaukee

- Key Features
 POWERSTATE™ Brushless Motor delivers up to 2,000 ft-lbs. Nut-Busting Torque, Making it the World's Most Powerful Cordless Impact Wrench
- Unmatched Performance with the runtime to install Up To 200 1-1/4" Bolts on a single HIGH OUTPUT™ HD12.0Ah battery
- · Eliminates Compressors and Hoses, providing greater productivity, portability, and lower cost of ownership 4-Mode DRIVE CONTROL[™] provides greater control over output speed and
- power. ONE-KEY™ Compatible: Ability to Customize, Track and Manage tools for increased productivity and investment protection. Includes the ability to set a repeatable torque output for maximum control
- · Tri-LEDs deliver high definition lighting to increase workspace visibility with less shadows
- 360° adjustable and removable side handle
- Integrated lanyard loop allows for safer use and easier storage
 Premium rubber overmold withstands corrosive materials and provides increased comfort when in use

Kit Includes
 (1) M18 FUEL™ 1" D-Handle High Torque Impact Wrench w/ ONE-KEY™;
 (2) M18™ REDLITHIUM™ HIGH OUTPUT™ HD12.0 Battery Pack; (1) M18™ & M12™ Rapid Charger; (1) Tool-Free Adjustable Handle; (1) Lanyard Loop;

M18 FUEL[™] ½" Ext. Anvil Controlled **Torque Impact Wrench** W/ONE-KEY™

2769-20 TOOL ONLY......\$395.00

Key Features

- Controlled Torque Output LED light to illuminate the work area
- 4 customizable Drive Control™ modes provide multiple fastening torque outputs designed for vehicles such as sedans, light trucks and box trucks
- Premium rubber overmold withstands corrosive materials and provides increased comfort when in use ONE-KEY™ Compatible: Ability to Customize, Track and Manage tools for increased productivity and
- and Manage tools for increased productivity and investment protection Up to 1,100ft-lbs Nut-Busting Torque Enables users to perform Faster Tire Service by removing the hassle of pneumatic hoses, compressors, and torque sticks



Milwaukee

25

Precision Machine & Repai





Milwaukee

M18 FUEL™ High Torque ½" Impact Wrench with Pin Detent

2766-20 TOOL ONLY......\$279.00 **Key Features**

- Most compact cordless High Torque Impact Wrench in its class at 8.1" in length
- Features a pin detent design for maximum socket retention
- Reduced user fatigue at only 7.1lbs with battery (battery not included) Bolt removal mode provides maximum nut-busting torque
- to break fastener free, then slows to 750rpm for more control when removing fasteners
- Premium rubber overmold withstands corrosive materials and provides increased comfort when in use
- · LED light to illuminate the work area

M18 FUEL[™] w/ONE-**KEY[™] High Torque** Impact Wrench 1/2" **Friction Ring**

2863-22 KIT......\$559.00

Key Features

- Up to 1400 ft-lbs Nut-Busting Torque
 Most Repeatable Torque
 Most compact cordless High Torque Impact Wrench in its Class at 8.39" in length
 M18 FUEL with ONE-KEY™ technology provides the most
- repeatable Impact Wrench in the industry · Features a friction ring design to ensure quick and easy
- socket changes
- LED light to illuminate the work area
 Most Compact
 ONE-KEY[™] Compatible: Customize, Track and Manage
- tool's performance and location Easily toggle up to four custom performance profiles that
- can be saved to the memory of the tool Premium rubber overmold withstands corrosive materials

and provides increased comfort when in use

Kit Includes (1) M18 FUEL[™] w/ ONE-KEY[™] High Torque Impact Wrench 1/2" Friction Ring

M18 FUEL™ 1/2" **High Torque Impact** Wrench with Friction Ring Kit

2763-22 KIT......\$439.00 2763-20 TOOL ONLY......\$220.95

Key Features

- · Superior performance: Delivers up to 700 ft-lbs of maximum fastening torque, up to 1,100 ft-lbs of nut-busting torque and up to 2X more runtime
- REDLINK PLUS™ Intelligence: allows the operator to choose Detween 2 fastening modes with Milwaukee's proprietary DRIVE CONTROL™ feature. Mode 1 delivers up to 100 ft-lbs of maximum fastening torque, and Mode 2 up to 700 ft-lbs maximum fastening torque • REDLITHIUM™ XC5.0 Battery Pack (not included): Provides
- superior pack construction, electronics and performance to deliver 2X more runtime
- 1/2" Anvil with friction ring for fast, easy socket changes **Kit Includes**

26

(1) M18 FUEL™ 1/2" High Torque Impact Wrench with Friction Ring (Bare Tool); (2) M18™ REDLITHIUM™ XC5.0 Extended Capacity Battery Pack; (1) M18™ & M12™ Rapid Charger

M18 FUEL™ 1/2" High **Torque Impact Wrench** w/Friction Ring

2967-22 KIT......\$499.00

Key Features

Milwaukee

Milwauke

- Most Power Dense Best Combination of Power and Size.
 POWERSTATE™ Brushless Motor delivers up to 1,200 ft-lbs of Fastening Torque & 1,600 ft-lbs of Nut-Busting Torque w/ M18™ REDLITHIUM™ FORGE™ Battery
 Up to 2" Shorter Length. 7.6" in length provides most access in tight provides most access
- Fastest Removal Speeds. Maximize productivity on the jobsite and in the shop.
- Patented battery isolation system ensures a secure battery connection and
- controls vibration transmitted to the pack Tri-LEDs deliver high definition lighting to increase workspace visibility with
- ess shadows
 4-Mode DRIVE CONTROL™ provides greater control over output speed and power. Includes auto shut-off and bolt-removal mode
- Bolt removal mode provides maximum nut-busing torque to break fastener free, then slows to 750 RPM for more control when removing fasteners
 AUTO-SHUTOFF™ control prevents over tightening and increases

- Friction ring (hog ring) ensures quick and easy socket changes
 Friction ring (hog ring) ensures quick and easy socket changes
 REDLITHUM[™] batteries deliver more work per charge and more work over
- REDLINK PLUS[™] Intelligence ensures maximum performance and protects from overloads, heating and over-discharge Compatible with all M18[™] batteries & chargers



M18 FUEL[™] SUPER **SAWZALL® Reciprocating Saw**

2722-20 TOOL ONLY......\$239.00 **Key Features**

- Purposely built for the M18 FUEL[™] SUPER SAWZALL[™] to generate the
- Provides 50% more power and runs 50% cooler versus standard REDLITHIUM™ HD packs. Superior pack construction provides the
- industry's best protection against jobsite conditions. 1-1/4" Stroke length removes more material with each stroke
- Variable speed trigger and 5 Speed dial provide ultimate speed control
- Integrated rafter hook for easy storage between cuts
 LED light for increased accuracy and visibility
- Adjustable Shoe- extends the life of the blade
 QUIK-LOK® Blade Clamp for toolless blade changes
 Selectable On/Off Orbital action provides agressive cutting in wood and smooth cuts in metal.
- · Adjustable shoe extends the life of the blade

2492 N 200th Avenue • Barry, IL 62312 | 217-335-2236 | Fax 217-210-4808

M18

Milwaukee





M18[™] SAWZALL® **Reciprocating Saw**

Key Features

- Counter Balance Mechanism reduces vibration for more control and less fatigue
 All metal gearing and gear case provide maximum durability
 Lever Action QUIK-LOK™ Blade Clamp provides fast and easy blade changes
 REDLINK™ Intelligence: Advanced overload protects the tool against abusive
 aituations and provides maximum life situations and provides maximum life



M18 FUEL[™] SAWZALL® **Recip Saw**

2821-22 KIT......\$335.00

Key Features

- 1-1/4" Stroke length removes more material with each stroke Adjustable shoe extends the life of the blade
- Built-In LED light illuminates the work surface while cutting
 Compatible with all M18 batteries and M18 chargers
- Hang hook: allows for convenient storage on the job
 Lever Action QUIK-LOK™ Blade Clamp provides fast and easy blade changes
 Wear resistant lever actuated QUIK-LOK(TM) blade clamp provides fast and easy
- blade changes Anti-Corrosion Blade Clamp delivers prolonged blade clamp durability with less
- downtime due to corrosion Metal Reinforced Battery Connection provides improved durability and battery retention over life

Kit Includes (1) M18 FUEL™ SAWZALL® Recip Saw

M18 FUEL[™] HACKZALL®

Milwauke

- 2719-22 KIT......\$299.00

Key Features

- Cuts up to 50% faster than competitive one-handed recip saws
- Up to 4x lower vibration for smooth cut starts & one-handed control
 Compact and lightweight design allows for easier cutting in tight spaces or overhead
- applications
- · One-handed design provides superior control and versatitily over standard reciprocating saws
- 7/8" stroke length removes more material with each stroke resulting in the faster cuts
 Pivoting shoe provides constant contact with the work-piece resulting in smoother cuts with less bucking and vibration

Kit Includes (1) M18 FUEL™ Hackzall®

M18 FUEL™ 6-1/2" Circular Saw

Milwauk

BAMIN

2730-20 TOOL ONLY......\$210.00 **Key Features**

POWERSTATE™ Brushless Motor: Outpowers all other 18-volt cordless circular

saws and provides up to 3X longer tool life REDLINK PLUS™ Intelligence: The most advanced electronic system on the market maximizes performance REDLITHIUM™ XC5.0 Battery Pack: Offers up to 4X more runtime, 20% more power



2732-22 KIT	\$459.00
2732-20 TOOL ONLY	\$259.00
Kev Features	P

2-1/2" Cut Depth

- Electric brake to stop blade after trigger is released
 Integrated dust port on guard and included vac adaptor
 Integrated rafter hook for easy storage

- LED light for increased accuracy and visibility
 Magnesium shoe and guards for maximum durability
- Kit Includes

(1) M18™ REDLITHIUM™ HIGH OUTPUT™ HD12.0 Battery Pack; (1) M18™ & M12™ Rapid Charger; (1) Blade; (1) Blade Wrench; (1) Contractor Bag

and up to 2X more recharges than competitive batteries







M18[™] Cordless LITHIUM-ION 6¹/₂" **Circular Saw**

26306-20 TOOL ONLY \$139.00

- **Key Features**
- Fully compatible with the M18 system, featuring over 200+ tools
 Aircraft aluminum shoe provides greater accuracy
- Electronic brake stops blade quickly
 Ergonomic, compact and lightweight design with soft-grip handle for operator comfort
 On tool wrench storage for easy blade changes

FRAMING

Milwauke

M18 FUEL[™] Rear Handle 7-1/4" Circular Saw 2830-20 TOOL ONLY......\$269.00

Key Features

- Cuts Faster Than 15A Corded
 Generates 15 Amp Corded Power LED Work Light
 Magnesium Shoe and Guards
 Multi Size Rafter Hook
- No Gear Oiling Required
 Up to 570 Cuts per charge Electric Blade Brake

Kit Includes (1) M18 FUEL™ Rear Handle 7-1/4" Circular Saw - Tool Only; (1) Blade; (1) Wrench

M18 FUEL[™] 8" Metal Cutting **Circular Saw**

- Key Features Blade Cut Capacity: 2-9/16" Onboard Chip Collection
- Overload Indicator Light
 Dual action trigger: eliminating accidental trigger actuation
- Electric Blade Brake
- Cuts 120' of Decking Per Charge
- Adjustable Depth

M18 FUEL™ **Metal Cutting Circular Saw**

- **Key Features**
- Brushless motor with 3,900 RPMs delivers the fastest cutting metal cutting saw
- Brushless motor has no wearable components delivering longest tool life
 M18™ REDLITHIUM™ Batteries (not included) deliver up to 370 cuts in 3/4" EMT for
- all day work

Integrated hang hook allows tool to hang on ladders and common building materials reducing damage due to drops



Circular Saw Framing Blade 4T.....\$10.50

48-40-0620		6 ¹ / ₂ "	24
49 44 0740		71/."	21

. 7¼" 24T......\$8.25 48-41-0720 7¼" 24T......\$10.25

Key Features

Milwaukee's anti-friction coating keeps the blade cool while cutting and resists corrosion & gumming.
Laser cutting technology from 100% sheet steel increase cutting

- accuracy Laser cut vibration slots minimize wobble and warping Cobalt Infused Tungsten Carbide
- Thin Kerf Blade
- Optimized for Both Cordless & Corded Tools Great for use with: Softwoods, Hardwoods, Wet Lumber, Treated Lumber and Laminated Woods such as Plywood, OSB, LVL, PSL, LSL & OSL

2492 N 200th Avenue • Barry, IL 62312 217-335-2236 Fax 217-210-4808

28





Milwaukee 564

M18 FUEL[™] Barrel Grip Jig Saw 2737B-20 TOOL ONLY.......\$195.00

- **Key Features**
- 4 position orbital cutting provides versatility for application specific cutting Features 6 speed settings 0-3500 strokes per minute and an auto-control start feature that starts slow and ramps to full speed when the electronics detect that the blade is
- in material · Ambidextrous switches on the left and right sides provide easy access to power the
- Ambidextrous switches on the left and right sides provide easy access to power the tool on or off from multiple hand positions
 On/Off Cut Line Blower keeps the cut line clear of debris, and allows user to turn off blower when using dust extraction
 LED light illuminates the cut line
 Accepts T-shank jig saw blades
 Includes dust cover and dust extraction tube
 Hav key on board for quick based changes

- Hex key on-board for quick bevel changes. Positive stops at 0°, 15°, 30° and 45° ensure accurate bevel angles. Compatible with over 150+ tools on the M18 Platform

Kit Includes (1) M18 FUEL™ Barrel Grip Jig Saw (Tool Only); (1) Anti-Splinter Guard; (1) Dust Collection Tube; (1) Dust Cover; (1) Hex Wrench; (1) Shoe Guard

M18 FUEL[™] Oscillating Multi-Tool 2836-20 TOOL ONLY......\$229.00

Key Features

- Variable Speed Dial to Allow Users to Adjust the Speed to the Application
 Auto-Load Feature to allow the user to start slowly when making precise cuts, and automatically ramp up to the highest speed once under load, to provide unmatched
- productivity
- 180 Degree Span LED Light for better Visibility in Low-Light Situations
 Oscillation Angle: 4.2 Degrees for Fastest Cutting
 Vibration Dampening Technology for Lowest Full Tool Vibration
 Tool Free Blade Change for Faster Accessory Changes



M18 FUEL[™] D-Handle Jig Saw

2737-20 TOOL ONLY \$195.00

Key Features

- Variable speed ranges between 0 and 3500 strokes per minute, providing precise control for clean cuts with less chipping
 4-position orbital cutting provides versatility for application-specific cutting
 Toolless shoe bevel with positive stops allows for quick and accurate shoe adjustment with detents at 0°, 15°, 30° and 45°
 On/Off cut line blower keeps the cut line clear of debris, and allows user to turn off blower when using dust extraction
- blower when using dust extraction
 LED light illuminates the cut line
- · Includes dust cover and dust extraction tube
- Includes non-marring shoe cover for protection of finished surfaces · Accepts T-Shank jig saw blades

Key Features Powerful motor: Delivers 11,000 to 18,000 OPM

All-metal gear case: Provides added jobsite durability
 Tool-free blade change: Offers faster changes and no tools to misplace

M18[™] Cordless Multi-Tool

12/

Built-in LED light: Illuminates dark work spaces







M18 FUEL[™] 8-1/4" Table Saw w/ One-Key™ Kit

2736-21HD KIT......\$649.95

Key Features

- · 24-1/2" Rip Capacity to rip 4x8 sheets of plywood or OSB
- All metal frame to handle tough jobsite conditions
 On board storage for guard, riving knife, push stick, fence and miter gauge
 Rack and Pinion Fence System for square cuts and easy adjustment
- Single wrench blade change
 Tool free guard and riving knife changes
- Iti Includes
 (1) M18™ REDLITHIUM™ HIGH OUTPUT™ HD12.0 Battery Pack; (1) M18™ & M12™ Rapid Charger; (1) Anti Kick Back Pawls; (1) Blade; (1) Blade Wrench; (1) Guard; (1) Miter Gauge; (1) Riving Knife

COMPACT

ROUTER OFFSET BASE

48-10-5602

\$110.00

Milwaukee

56

M18 FUEL™ **Compact Router**

Key Features

Kit includes (1) M18 FUEL™ Compact Router; (1) 1/4" Collet; 4" Round Sub-base Plate; (1) 5-3/4" Template Sub-base plate; (1) 11/16" collet wrench; (1) 7/16" Spindle wrench; (1) Dust Shroud; (1) Fixed Base; (1) Straight Edge Guide

Related Accessories:

COMPACT ROUTER **PLUNGE BASE** 48-10-5601 \$145.00





M18[™] Cut Out Tool

2627-22 KIT.....\$345.00 2627-20 TOOL ONLY......\$119.00

Key Features

- Delivers up to 20% faster cuts than other tools in the market Tool Free Depth Adjustment
 4-pole motor: 28.000 RPM's
- REDLITHIUM 3.0Ah battery provides up to 120 cuts on one charge Tool free depth adjustment
- LED light
- · Vent on top of tool to blow debris away from the user **Kit Includes**
- (1) Belt Clip; (1) M18[™] Cut Out Tool (Tool Only)



M18 FUEL™ 1/2" Router

- Key Features POWERSTATE™ Brushless Motor: Generates the power and torque of 2.25
- Micro-adjust knob offers precise depth tuning at 1/64" increments and the macro-adjust button provides fast adjustments throughout the 2" of total fixed base
- Variable speed dial provides precise RPM adjustments from 25k to 12k to
- optimize bit speed to the application. Included ½" and ¼" collets for compatibility across common router bit shanks. Tool-free spindle lock provides easy bit changes with one 1-1/16" collet wrench
- Dual-LED lights illuminate the workpiece for greater application visibility in low light conditions.
- Included edge guide with micro and macro adjustments expand the versatility on the jobsite.
- Included templating 6" sub-base plate accepts 1-3/16" guide bushings.
 Part of the Milwaukee M18™ System, featuring over 200+ tools.
 Included universal hose adapter provides compatibility with a wide range of vacuum sizes.
- Compatible with the Milwaukee 1/2" Router Plunge Base and Guide Rail Adapter (Sold separately)
- Includes: 1x M18 FUEL ½" Router console, 1x fixed base, 1x 1/2 in. collet, 1x 1/4 in. collet, 1x 6 in. standard sub-base plate, 1x 6 in. template sub-base plate, 1x dust shroud, 1x universal hose adapter, 1x straight edge guide, 2x 1-1/16 in. wrenches.

2492 N 200th Avenue • Barry, IL 62312 217-335-2236 Fax 217-210-4808

30



Precision Machine & Repair

M18 FUEL™ 7-1/4" Dual **Bevel Sliding Compound Miter Saw**

2733-21 KIT	\$599.00
2733-20 TOOL ONLY	\$459.00

Key Features

- Only 28 lbs with Battery

- Only 28 lbs with Battery
 Dual Bevel with stops at 45° and 48°
 Over 600 Cuts per Charge
 3-1/2" Vertical Capacity (base against fence)
 2x8 Horizontal Capacity (lying flat at 90°)
 3-5/8" Nested Crown Capacity
 Cam Locking Miter Detent System
 Shadow cut line indicator for quickly lining up cuts
 Integrated an and eide energy backlos for near trans

 Integrated top and side carry handles for easy transportation **Kit Includes**

(1) Blade Wrench; (1) Carbide Tipped Blade; (1) Clamp



M18 FUEL™ 10" Dual Bevel Sliding Compound Miter Saw

2734-21 KIT......\$629.00

- **Key Features**

- 5-3/4" Vertical Capacity (Base Board Against the Fence)
 2x12 Horizontal Capacity (Laying Flat at 90°)
 5-1/4" Vertical Capacity Nested Crown
 Cam Locking Miter System with Adjustable Stainless Steel Miter Detent Plate and 11 detent locations
 Duel Boyel with 9 detects and easy access bayel layer

- Dual Bevel with 9 detents and easy access bevel lever Shadow Cut Line Indicator for quickly lining up cuts Top and Side Carrying handles for maximum portability Detent Override for Easily Setting Miter Locations Outside of Detents Up to 400 Cuts per Charge Tall Sliding / Removable Fences to Support Large Base and Crown Against The Eance Fence
- Easy Access Blade Change

Kit Includes (1) M18 FUEL™ 10" Dual Bevel Sliding Compound Miter Saw; (1) Carbide Tipped Blade; (1) Blade Wrench; (1) Clamp; (1) Dust Bag

M18 FUEL™ 12" Dual Bevel Sliding **Compound Miter Saw**

2739-21HD KIT\$715.95	
2739-20 TOOL ONLY	

Key Features

- Comfortable horizontal handle for convenient on/off operation
 Dual Horizontal Steel Rails with Three Large Linear Bearings-deliver smooth sliding
- action
- Light weight aluminum construction for easy portability Tall Sliding / Removable Fences to Support Large Base and Crown Against The Fence
- Detent Override for Easily Setting Miter Locations Outside of Detents
 Integrated top and side carry handles for easy transportation
 Shadow cut line indicator for quickly lining up cuts

- * Shadow cut me indicator for quicky mining up cuts
 (1) M18 FUEL™ 12" Dual Bevel Sliding Compound Miter Saw Tool Only; (1) 12"
 Miter Saw Blade; (1) M18™ REDLITHIUM™ HIGH OUTPUT™ HD12.0 Battery Pack;
 (1) M18™ & M12™ Multi-Voltage Charger; (1) Clamp; (1) Handle











M18™ 18 Gauge **Double Cut Shear Kit** 2635-20 TOOL ONLY......\$245.00

Key Features

- Redesigned body and an inline wrist design maximize control
- 360° Tool-Free Rotating Head Steel capacity: 18-Gauge
- Stainless steel capacity: 20-Gauge
- Ergonomic Body Design Variable Speed Trigger



M18[™] 14 Gauge **Double Cut Shear Kit**

- 2636-20 TOOL ONLY......\$325.00 **Key Features**
- Redesigned body and an inline wrist design maximize control
- 360° Tool-Free Rotating Head
 Steel capacity: 14-Gauge
 Stainless steel capacity: 16-Gauge
- Ergonomic Body Design
 Variable Speed Trigger

M18 FUEL[™] **14" Abrasive** Chop Saw Kit 2990-20 TOOL ONLY \$440.00

Key Features

- Generates 15 Amp Corded Power
 RAPID STOP™ braking feature brakes accessories in under 3 seconds
 Up to 200 Cuts Per Charge
 Tool-Free Fence Adjustment
 Tool-Free Blade Change
 POWERSTATE BRUSHLESS MOTOR
 REDLINK PLUS intelligence: integrates full-circle communication between tool, battery and charger battery and charger
- Overload Indicator Light
 4,000 RPM
- 5" Cut Capacity



M18 FUEL™ 6-1/2" Plunge Track Saw Kit

2831-21 KIT......\$665.00 2831-20 TOOL ONLY \$390.00

Key Features

- Smooth plunging action for easy plunge cuts
 Variable speed dial for setting blade RPM to your application
 Adjustable cam system allows user to dial in track to rail fitment for laser straight

- Rojustable call system allows user to that in track to rail infinite for laser structs
 Riving knife keeps materials from pinching on blade and reduces kickback
 Easy slide depth stop allows for quick and accurate adjustments
 Onboard allen wrench storage for easy blade changes
 Bevel stops at 0, 22.5, and 45 degrees.

- Micro adjust depth knob for perfect depth setting
 Compatible with 1-7/8" Vac hoses.

(1) M18 FUEL™ 6-1/2" Plunge Track Saw Kit; (1) M18™ REDLITHIUM™ HIGH OUTPUT™ XC6.0 Battery Pack; (1) M18™ & M12™ Rapid Charger; (1) PACKOUT[™] XL Tool Box

M18[™] 18 Gauge Single Cut Shear Kit

Key Features

Redesigned body and an inline wrist design maximize control
 360° Tool-Free Rotating Head

-

- Steel capacity: 18-Gauge
 Stainless steel capacity: 20-Gauge
 Ergonomic Body Design
- Variable Speed Trigger

2492 N 200th Avenue • Barry, IL 62312 | 217-335-2236 | Fax 217-210-4808

32





Milwaukee

M18 FUEL[™] Compact Band Saw

- **Key Features** · Integrated rafter hook for easy storage between cuts
- Variable Speed Trigger
 Variable Speed Trigger
 Tool-Free locking adjustable shoe: Button actuated tool-free design allows user
 to quickly adjust from an extended shoe to no shoe in seconds
 Built-In LED Light illuminates work surface
 Jobsite Armor[™] Provides Long-Lasting Durability
 All metal direct drive: Delivers maximum tool life with all metal direct drive

- gearing system, while requiring less servicing than a chain drive
- Kit Includes (1) Extreme Thick Metal 8/10 TPI Band Saw Blade **Related Accessory:**

COMPACT BAND SAW REAMER TTACHMEN⁻ 49-90-2029 \$30.00

M18 FUEL[™] Deep Cut Band Saw

Milwauke

Key Features

- Dual-Actuation Trigger: Providing enhanced control and productivity
 Constant Power Technology: Maintains cut speed in the toughest
- Over 90% same parts as Milwaukee's Corded Deep Cut Band Saw
 Over 90% same parts as Milwaukee's Corded Deep Cut Band Saw
 Jobsite Armor Technology™: Proprietary composite material and crush zone barriers provide long lasting rugged protection
 All metal direct drive: Delivers maximum tool life with all metal direct drive confine system while continuing less servicing than a chain drive
- gearing system, while requiring less servicing than a chain drive Tool-Free locking adjustable shoe: Button actuated tool-free design allows
- user to quickly adjust from an extended shoe to no shoe in seconds Industry's largest cut capacity: Versatility to cut up to 5 in. by 5 in. material in one pass and adjustable shoe allows for less tool rotation when cutting
- material above 5 in. · LED light: Illuminates work surface for increased accuracy and productivity

STANDARD REPLACEMENT BLADES

Kev Features

 Fast cutting: Precision-formed teeth create fast, clean cuts Exceptional durability: Matrix II high-speed steel teeth excel in metal-cutting applications

Long life: Alloy backing steel provides extended blade life	
10 TPI Portable 48-36-0501 - 3 PACK	\$17.00
Versatility: Designed for cutting common materials 5/16" - 1/2" thick	
	A

- Versatility: Designed for cutting common materials 5/32" 3/16" thick and very hard materials 3/16" 5/16" thick

24 TPI Portable 48-36-0531 - 3 PACK......\$17.00 • Versatility: Designed for cutting common materials up to 5/32" thick and very hard materials

5/32" - 3/16" thick

COMPACT REPLACEMENT BLADES

Kev Features

- Fast cutting: Precision-formed teeth create fast, clean cuts
 Exceptional durability: Matrix II high-speed steel teeth excel in metal-cutting applications
- Long life: Alloy backing steel extends blade life 10 TPI Portable 48-36-0509 - 3 PACK......\$16.95 • Versatile: Designed for cutting common materials 5/16" - 1/2" thick
- 14 TPI Portable 48-36-0519 3 PACK......\$16.95

• Versatile: Designed for cutting common materials 3/16" - 5/16" thick and very hard materials 5/16" - 1/2" thick

24 TPI Portable 48-36-0539 - 3 PACK.......\$16.95

Versatile: Designed for cutting common materials up to 5/32" thick and very hard materials 5/32" - 3/16" thick

EXTREME REPLACEMENT BLADES

Key Features

- More Cuts. Less Blade Changes
- 3X Life in Stainless Steel and Other Extreme Metals
 2X Faster in Thin Metals
- Variable TPI for Versatility in All Metal Thicknesses
- Optimized Tooth Design for Clean Cuts 25% More Cuts Per Charge
- Made in USA
 1 Blade for All Metal Thicknesses

8/10 TPI 48-36-0601 - 3 PACK	\$20.00
12/14 TPI 48-36-0611 - 3 PACK	
Compact 48-36-0609 - 3 PACK	
Key Features	1.0

- Made in the USA with global materials
- •44 7/8" Length Fits any saw this size Aggressive tooth design for 2X Faster cuts in Thick Metals
- Cuts More Materials
- Fastest cutting blade in thick, hard metals
 One blade for all metal thicknesses
- · Variable TPI, Cuts More Materials





Milwaukee

M18 FUEL[™] 5" Flathead Braking Grinder, Paddle Switch No-Lock

2886-20 TOOL ONLY......\$295.00

Key Features

- · Low profile, flathead design provides more access to tight spaces where a traditional 5" grinder would not be able to reach. • RAPIDSTOP™ Brake stops most wheels in less than 2 seconds.
- Paddle Switch Design for Increased Comfort and Ease-Of-Use when Operating in Various Positions
- Tool-Free Guard Adjustment for faster guard installations and adjustments



M18 FUEL™ Variable Speed, **Braking Die Grinder, Paddle Switch** w/ONE-KEY™

2984-20 TOOL ONLY......\$295.00

Key Features

- . 5 Speeds, Increased Control, Allows users to alter the speed based on the application

- application RAPIDSTOP™ Brake stops most wheels in less than 2 seconds LED Work Light, Maximizing Visibility ONE-KEY™ Tracking and Tool Management Spindle Lock, One Wrench Accessory Change Paddle Switch Design for Increased Comfort and Ease-Of-Use when Operating in Various Desitions Various Positions
- Fits all 1/4" Shank Accessories
- 20,000 RPM Brushless Motor is designed to deliver corded performance with 2" Cutting Wheel and 3" Sanding Wheel I Compatibility

Milwaukee

M18 FUEL[™] Braking Die Grinder, Slide Switch

2939-20 TOOL ONLY......\$239.00 **Key Features**

- Generating 11A Corded Power, The M18 FUEL™ Braking Die Grinder gives users
- RAPIDSTOP™ Brake stops cutting and sanding accessories in under 2 seconds.
 Spindle Lock, One Wrench Accessory Change
 Slide Switch, Designed to Reduce User Fatigue
- Fits all 1/4" Shank Accessories
- 27,000 RPM Brushless Motor is designed to deliver corded performance with 2" Accessory Sanding and Cutting Wheel Compatibility

Milwaukee

M18 FUEL[™] 4-1/2" / 5" Variable **Speed Braking Grinder, Paddle** Switch No-Lock

Key Features

- Variable speed provides 5 speed setting between 3,500 RPM and 8,500 RPM for greater control. • RAPIDSTOP™ Brake stops most wheels in less than 2 seconds.
- Paddle Switch Design for Increased Comfort and Ease-Of-Use when Operating in Various Positions
- Tool-Free Guard Adjustment for faster guard installations and adjustments Tool-Free Accessory Changes with Integrated FIXTEC Nut Technology

Milwaukee

M18 FUEL[™] 5" Flathead Braking **Grinder, Slide Switch Lock-On**

Key Features

- · Low profile, flathead design provides more access to tight spaces where a traditional S" grinder would not be able to reach.
 RAPIDSTOP™ Brake stops most wheels in less than 2 seconds.
 Slide Switch Designed to Reduce User Fatigue
 Tool-Free Guard Adjustment for faster guard installations and adjustments



M18 FUEL™ 4-1/2" / 5" Braking Grinder Slide Switch, Lock-On

Key Features

- RAPIDSTOP™ Brake stops most wheels in less than 2 seconds. Electronic Clutch for Kickback Protection
- Overload Protection to Maximize Motor Life
- Slide Switch Designed to Reduce User Fatigue Tool-Free Guard Adjustment for faster guard installations and adjustments
- Tool-Free Accessory Change with Integrated FIXTEC Technology 5/8"-11 Spindle for Use with Common Grinding Accessories Anti-Vibration Side Handle for Increased User Comfort and Safety

- **Kit Includes** (1) M18 FUEL™ 4-1/2" / 5" Braking Grinder Slide Switch, Lock-On; (1) T27 Guard; (1) T1 Clip-On Guard; (1) Side Handle; (1) Wrench; (1) Back Flange; (1) Flange Nut





M18 FUEL™ 4-1/2" - 6" Braking Grinder Kit, Paddle Switch No-Lock 2980-20 TOOL ONLY......\$239.00

Key Features

- POWERSTATE BRUSHLESS MOTOR
 Generates 13A Corded Power
- · Rapid stop braking feature brakes accessories in under 3 seconds
- Fully compatible with the M18 system, featuring over 200+ tools
 Metal housing & gearing system provides legendary durability
 100% Tool Free: Make all accessory changes and guard adjustments without a

wrench for increased productivity.

M18 FUEL™ 4-1/2" - 6" Braking Grinder Kit, Slide Switch, Lock-On

Key Features

- Compatible with all M18 batteries
- POWERSTATE Brushless motor provides faster than corded speed
- Generates 13A Corded Power
 100% tool free: Make all accessory changes and guard adjustments without a wrench
- for increased productivity
- Rapid Stop braking feature stops all accessories in 3 seconds or less
 Metal housing & gearing system provides legendary durability
 Compatible with all M18 Batteries



M18 FUEL™ 4-1/2" / 5" Braking **Grinder Paddle Switch, No-Lock**

Key Features

- RAPIDSTOP™ Brake stops most wheels in less than 2 seconds.
- Electronic Clutch for Kickback Protection
- · Paddle Switch Design for Increased Comfort and Ease-Of-Use when Operating in
- Various Positions Overload Protection to Maximize Motor Life
- Tool-Free Guard Adjustment for faster guard installations and adjustments
 Anti-Vibration Side Handle for Increased User Comfort and Safety
 Tool-Free Accessory Change with Integrated FIXTEC Technology
 5/8"-11 Spindle for Use with Common Grinding Accessories

M18 FUEL™ 7" / 9" Large Angle Grinder

Key Features

- Delivers the power of 15 Amp corded large angle grinder
 Tool free accessory changes and guard adjustments
 Fully compatible with the M18 system, featuring over 200+ tools
 POWERSTATE brushless motor: purposely built for the M18 FUEL 7 in./9 in. L
 angle grinder to generate the power and performance of a 15 Amp corded large
 angle grinder. angle grinder 100% tool free: make all accessory changes and guard adjustments without a
- wrench for increased productivity Metal housing and gearing system providing legendary durability
- Dual action trigger: eliminating accidental trigger actuation
- Advanced ergonomics for increased mobility and productivity
 Corded Performance: World's first 18v Large Angle Grinder
- Metal housing & gearing system providing legendary durability



M18 FUEL™ 4-1/2" / 5" Braking Grinder w/ONE-KEY™ Paddle Switch, No Lock

2882-20 TOOL ONLY......\$195.95 **Key Features**

- Includes a RAPIDSTOP™ Brake, to quickly stop accessories and Enhance Safety
 Paddle Switch Design for Increased Comfort and Ease-Of-Use when Operating in Various Positions
- Tool-Free Guard Adjustment for faster guard installations and adjustments
- Tool-Free Accessory Change with Integrated FIXTEC Technology
 Electronic Clutch for Kickback Protection
- 5/8"-11 Spindle for Use with Common Grinding Accessories
- Overload Protection: Maximizes motor life
 Anti-Vibration Side Handle for Increased User Comfort and Safety
 ONE-KEY™ Tracking and Tool Management





N 1

Milwaukee

Milwa

M18 **FUEL™ 16 Gauge Angled Finish** Nailer Kit 2841-20 TOOL ONLY \$349.00

Key Features

- Tool Free Depth Adjustment
 Tool Free Jam Clearing Latch
 Sequential and contact actuation
- Tip Storage On Magazine
 LED Work Light
 Reversible Belt Hook

- No Gas Cartridge
- Power to Nail Hardwoods & Softwoods Compatible with all 16GA Angled Finsih Nails
- Fires 3 Nails Per Second
- Fires 800 Nails Per Charge on M18 CP2.0 Battery 110 Nail Magazine Capacity
 - M18 FUEL™ **15 Gauge** Finish Nailer Kit

2839-20 TOOL ONLY \$339.00

Key Features

- Tool Free Depth Adjustment Tool Free Jam Clearing Latch
 Sequential and contact actuation firing modes Tip Storage On Magazine
 LED Work Light Reversible Belt Hook No Gas Cartridge
 Power to Nail Hardwoods & Softwoods
- Fires 3 Nails Per Second
 Fires 750 Nails Per Charge on M18™ CP2.0 Battery

110 Nail Magazine Capacity

M18 FUEL[™] **21 Degree Framing Nailer** 2744-20 TOOL ONLY

- \$395.00 **Key Features**
- Pivoting Rafter Hook
- Belt Hook
- Tool Free Drive Depth Adjustment
- On Board Hex Key Storage No-Mar Tip Cover On/Off Power Button
- Sequential and Contact Actuation Firing Modes Power to Nail Engineered Lumber Fires 3 Nails Per Second No Gas Cartridge Required Completely

- Battery Operated
 Zero Ramp Up Time
 Dry Fire Lockout

(1) M18 FUEL[™] 21 Degree Framing Nailer **Related Accessory:**

> 21° FRAMING NAILER EXTENDED CAPACITY MAGAZINE 48-08-2744 \$95.00

M18 FUEL™ 30 **Degree Framing Nailer Kit**

2745-21 KIT **\$479.00** 2745-20 TOOL ONLY \$395.00 **Key Features**

- Rafter hook included
- Belt Hook
- Dry Fire Lockout
 No-Mar Tip Cover
- On/Off Power Button
- Fires 3 Nails Per Second
 Power to Sink Nails in Engineered Lumber
- Zero Ramp Up Time
- No Gas Cartridge Required Completely Battery Operated
 On Board Hex Key Storage
 Sequential and Contact Actuation Firing Modes
 Accessory Extended Capacity Available Separately
- Kit Includes (1) M18 FUEL™ 30 Degree Framing Nailer Kit **Related Accessory:**

30° FRAMING NAILER EXTENDED CAPACITY MAGAZINE 48-08-2745 \$95.00

M18 FUEL[™] **18 Gauge Brad Nailer**

2746-21CT KIT......\$399.00

2746-20 TOOL ONLY......\$299.00

Key Features

- Tool Free Depth Adjustment

- Sequential and contact actuation firing modes
 Built-in LED light: Illuminates work surfaces in
- modes

M18 FUEL™ 16 **Finish Nailer**

Key Features

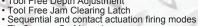
- Tool Free Depth Adjustment
- Tip Storage On Magazine
- LED Work Light
 Reversible Belt Hook
- No Gas Cartridge
 Power to Nail Hardwoods & Softwoods
 Compatible with all 1 2 ½" 16GA Straight Finish Nails

2492 N 200th Avenue • Barry, IL 62312 | 217-335-2236 | Fax 217-210-4808

- Tool Free Jam Clearing Latch
- LED Work Light
 Adjustable belt hook
- dark locations
- Integrated sequential and contact actuation trigger for easy changing between firing

Kit Includes (1) M18 FUEL™ 18 Gauge Brad Nailer

- Gauge Straight



36

Fires 3 Nails Per Second Fires 700 Nails Per Charge on M18 CP2.0 Battery 110 Nail Magazine Capacity







M18 FUEL[™] Pipe Threader w/ONE-**KEY**TM

2874-22HD KIT......\$1,800.99

Key Features

- Auto-Stop[™] Kickback Control
 AUTOSTOP[™] kickback control prevents severe kickback
 Compatible with ridgid® 12-R and Reed R12+ die heads
- Dedicated Support Arm enables threading without pipe stand Fits M18™ Batteries
- Magnesium enforced carry handle

- Multi-Speed Selector optimizes thread quality across pipe sizes
 Offset die head for closer threading near pipe bends and against walls.
 ONE-KEYTM technology allows for tracking, tool security, and inventory management Over 25, 2" pipe threads per charge
- Side grip and die head retention lock for no engagement with spinning die head
 Side Grip Thread Starts
 Threads Faster than Corded

Kit Includes

(1) M18 FUEL™ Pipe Threader w/ ONE-KEY™; (1) Threading Support Arm; (1) Carrying Case

M18 FUEL[™] Utility **Fencing Stapler**

2843-21 KIT......\$799.00 2843-20 TOOL ONLY \$629.00

Key Features

- · Only compatible with Milwaukee 9GA
- Galvanized Staples No Gas Cartridge Required - Completely Battery Operated
- Tool Free Depth Adjustment
 Tool Free Jam Clearing Latch
 Integrated lanyard loop ensures easy transfer
- and storage
 Manual Trigger Lock Switch
 LED Work Light
 Fires 2 Staples Per Second

Dry Fire Lockout

Kit Includes (1) M18 FUEL™ Utility Fencing Stapler

M18 FUEL[™] 18 **GAUGE 1/4" Narrow**. Crown Stapler

2749-21CT KIT......\$399.00 2749-20 TOOL ONLY......\$319.00 **Key Features**

- Dry Fire Lockout
- Tool Free Depth Adjustment
- Reversible Belt Hook
 (2) Interchangeable, Non-Marring, Precision
- Point Tips Included On/Off Power Button
- Sequential and contact actuation firing modes

(1) M18 FUEL™ 18 GAUGE 1/4" Narrow Crown Stapler



Milwaukee

M18 FUEL[™] 3"x18" Belt Sander

2832-20 TOOL ONLY......\$267.00

Key Features

Milwaukee

- Compatible only with 3" x 18" sanding belts.
 Variable Speed Dial provides a belt speed range from 1350SFM to 750SFM (Surface Feet per Minute) for greater control of the removal rate in application
- The tool-free belt change lever allows for quick belt changes to minimize
- Automatic belt tracking technology keeps the sanding belt centered on the drive rollers for straight alignment.
- Tool-free belt tracking knob allows the user to adjust the sanding belt from left to right across the platen.
- · Tool-free adjustable pommel provides a compact footprint for storage and allows for flush sanding against the flat nose. The dual-LED work lights illuminate the work surface and offer greater
- visibility in low light environments.
 Durable cotton dust bag delivers greater resistance against tears and leaks.
 Included universal hose adapter provides compatibility with a wide range of vacuum sizes

M18™ Orbital 1/4 Sheet Sander

2649-20 TOOL ONLY \$149.00

Key Features

 Low vibration levels deliver enhanced comfort and user control to reduce fatigue Up to 95% dust collected for a cleaner work environment with less clean up time.
 Variable Speed Dial offers adjustment from 13K to 11K OPM for greater control of

Milway

- the material removal rate.
- Two-step clamp system allows for quick and easy sandpaper changes Orbit diameter of 1.6mm delivers strong balance of removal rate and surface finish
- Durable cotton dust bag delivers greater resistance against tears and leaks.
 Included universal hose adapter provides compatibility with a wide range of vacuum sizes



M18[™] Transfer Pump

Key Features Head height: up to 75 ft.
 Lift up to 18 ft. Industry's first cordless transfer pump

 Inlet connection: 3/4 in. brass Outlet connection: 3/4 in. brass · Self-priming; connect and go



M18 FUEL™ 4' Concrete Penci

 Consolidate up to 20 cubic yards per charge with HIGH OUTPUT™ 6.0 Battery Pack
 No extension cords: easier set up and transportation, eliminates trip hazards · Square head design delivers greater amplitude for increased productivity compared to round heads Generates up to 3 times more power than comparable cordless pencil concrete

(1) M18 FUEL™ 4' Concrete Pencil Vibrator; (1) M18™ REDLITHIUM™ HIGH OUTPUT™ XC6.0 Battery Pack; (1) M18™ & M12™ Rapid Charger

2910-21 KIT......\$529.00 2910-20 TOOL ONLY......\$385.00

Variable speed trigger for maximum control





3701-21T KIT......\$1,259.00 3701-21 LASER KIT \$1,079.00

Key Features

- Withstands 1.5m Drops Reinforced Housing
- · Prevents Beam Interference: Masking Shutters **One-Button Setup**
- 3/32 In. Accuracy @ 100 ft.
 70 Hours of Run-Time
- Laser Receiver Reduces Interference Strobe Light Protection
- Laser Receiver Features Easy Read Backlit Display
 2000 Ft. (Diameter) Working Range w/Receiver
- 600 RPM
- Low/High Bump Sensitivity Modes
 5/8-11 in. Threaded insert

Kit Includes

Kit Includes (1) M18™ Red Exterior Rotary Laser Level Kit w/ Receiver; (1) Red Exterior Rotary Laser Receiver; (1) M18™ REDLITHIUM™ XC Extended Capacity Battery; (1) M18™ & M12™ Multi-Voltage Charger; (1) Rotary Laser Tripod; (1) Shoulder Strap; (1) Grade Rod; (1) Receiver Clamp; (2) AA Batteries; (1) Carrying Case

M18™ 18V **Cordless Tire** Inflator



Key Features

- Fastest 18V Cordless Tire Inflator
- Truefill™ Technology: Auto Pressure Check Feature Activates to Ensure PSI Target is Achieved, Automatic Shut- off at Selected PSI Prevents Overinflation
- Tire Capacity: Premium Components and Unmatched Durability to Handle Tires Over 100 PSI, Rated for 150 PSI Max

- Optimized for Passenger, Light Truck and Other Medium Duty Tires
 PSI Memory Preset: Save Your Most Used PSI Rating With Up to 4 PSI Slots
 On-Board Hose & Nozzle Storage: Easily Store 36" Hose and Attachments
 Accessories: Includes All Brass Schrader Chuck, Inflation Needle, Inflator Nozzle, & Presta Chuck

Milwa

=UE

M18 FUEL™ 8' Concrete Pencil Vibrator Kit

2911-21 KIT.....\$590.00 2911-20 TOOL ONLY \$439.00

Key Features

Vibrator

Key Features Generates 1.8 Peak HP

vibrators


- Generates 1.8 Peak HP
 Consolidate up to 20 cubic yards per charge with High Output 6.0 Battery Pack
 No extension cords: easier set up and transportation, eliminates trip hazards
 reductive transportation and transportation. Square head design delivers greater amplitude for increased productivity compared
- to round heads Generates up to 3 times more power than comparable cordless pencil concrete
- vibrators Variable speed trigger for maximum control

Kit Includes (1) M18 FUEL™ 8' Concrete Pencil Vibrator; (1) M18™ REDLITHIUM™ HIGH OUTPUT™ XC6.0 Battery Pack; (1) M18™ & M12™ Rapid Charger

M18 FUEL[™] 2 Gallon **Compact Quiet** Compressor

2840-20 TOOL ONLY \$395.00 **Key Features**

- Easily carry design for less fatigue taking on and off the jobsite
 Single Turn Regulator
 Up to 1,600 nails per charge



2492 N 200th Avenue • Barry, IL 62312 | 217-335-2236 | Fax 217-210-4808

38












M18 FUEL QUIK-LOK™ ATTACHMENT SYSTEM

Designed to meet the needs of landscape maintenance professionals, the M18 FUEL[™] QUIK-LOK[™] Attachment System is a versatile outdoor power equipment system featuring multiple attachments powered by a single M18 FUEL[™] Power Head. With the M18 FUEL[™] QUIK-LOK[™] Attachment System, you have the capacity to switch between multiple attachments including a string trimmer, edger, hedge trimmer and pole saw to complete a wide range of applications. The M18 FUEL[™] QUIK-LOK[™] Attachment System utilizes the

The M18 FUEL[™] QUIK-LOK[™] Attachment System utilizes the most advanced cordless technology to deliver best-in-class and run-time for landscaping and trade professionals, achieving instantaneous throttle response and outperforming higher voltage platforms.


M18 FUEL[™] POWER HEAD w/QUIK-LOK[™] 2825-21ST, 2825-20ST PAGE 42







M18 FUEL STRING TRIMMER W/QUIK-LOKTM







M18 FUEL 10" POLE SAW W/QUIK-LOK™







M18 FUEL[™] Brush Cutter

Key Features

- Power to Clear Thick Brush: Complete demanding applications without bogging down
 Reaches full throttle in under one second, Boosting
- productivity and control Dual Shoulder Strap Harness: More support, lighter

weight, reduced fatigue in extended cutting

- Milwaukee® Easy Load Trimmer Head: 14"-16" Cutting Swath, accepts .080" & .095" trimmer line; Easily reload trimmer line without head disassembly Brush Cutter Blade: 9" diameter, 4-

- Tooth Blade Design RPM: 0 4900 / 0 6200 2 Speed Control: High speed for demanding applications and low speed for maximizing run-time

M18TM **Brushless** String Trimmei

2828-20 TOOL ONLY......\$175.00 **Key Features**

- More Power, Larger Cut Capacity
 Milwaukee® Brushless Motor delivers up to 6,200 RPM
- Fully compatible with the M18™ System featuring over 200 tools
- Adjustable Cutting Swath: 14" for maximizing run-time and 16" for increased clearing capacity
 2 Speed Control: High speed for demanding
- 2 Speed control: high speed for maximizing run-time
 Variable Speed Trigger: Allows trigger feathering for ultimate user control
 Easy Load Trimmer Head: Easily reload trimmer line without boad diagascentby
- line without head disassembly Compatible with .080" and .095" trimmer line

M18 FUEL[™] String Trimmer w/QUIK-LOK™



2825-21ST KIT.....\$325.00 2825-20ST TOOL ONLY......\$199.00

- **Key Features**
- Features the Milwaukee® Easy Load Trimmer Head
 RPM: 0 4900 / 0 6200
 Cutting Swath: 14" 16"
- Line Diameter: 0.080" / 0.095"
 Trigger: Variable Speed

 * Inggel. variable Speed

 Kit Includes

 (1) M18 FUEL™ Power Head w/ QUIK-LOK™; (1) M18

 FUEL™ QUIK-LOK™ String Trimmer Attachment;

 (1) M18™ REDLITHIUM™ HIGH OUTPUT™ XC8.0

 Battery; (1) M18™ & M12™ Rapid Charger



M18 FUEL™ QUIK-LOK™ String **Trimmer Attachment**

49-16-2717 TOOL ONLY......\$179.00

Key Features

- Cutting Swath: 14" 16"
 Easy Load Trimmer Head: Easy Line-Loading, Under 30 seconds
- Feed System: Bump Feed
- Lenath: 36.25"
- Line Diameter: 0.080" / 0.095"
- Protected Drive-Shaft: Provides Greater Durability To Drive-Shaft Against
- Damage From Drops and Storage Elements RPM: 0 4900 / 0 6200
- · Weight: 3.75 lbs

M18 FUEL™ QUIK-LOK™ Edger Attachment

49-16-2718 TOOL ONLY......\$129.00 **Key Features**

- Adjustable Wheel: Optimizes Blade Depth and Tool Angle For Maximum Control
- · Blade Size: 8 High Strength Guard: Metal Alloy Guard Delivers Greater Durability And Includes Blade Indication For Cut-Line Visibility
- Length: 38"
- Mud Flaps: Prevents Dirt and Debris Kick-Back Skid Plate: Protects Gear Box From Concrete Contact
- Weight: 5.25 lbs

2492 N 200th Avenue • Barry, IL 62312 | 217-335-2236 | Fax 217-210-4808

42

Trimmer Line 49-16-2712 - .080"x150'.....\$15.00

49-16-2713 - .095"x250'......\$27.00 **Key Features** Longer life

 Greater cutting power Longer run-time

M18 FUEL™ QUIK-LOK™ 3' Attachment Extension

Kev Features

Milwan

- Compatible with QUIK-LOK[™] Hedge Trimmer and Pole Saw Attachments Delivers 3' of additional reach
 Length: 40.5"
 Padded Grip: For Optimal Hand Placement and Increased Comfort
- Protected Drive-Shaft: Provides Greater Durability To Drive-Shaft Against Damage From Drops and Storage Elements
 QUIK LOK Coupler: Positive-Locking Mechanism And Alignment Guide For
- fast, Tool Free Attachment Changes · Weight: 1.95 lbs







M18 FUEL™ QUIK-LOK™ **Cultivator Attachment**

49-16-2739 TOOL ONLY......\$249.00

- **Key Features**
- Compatible with the M18 FUEL™ Power Head w/ QUIK-LOK™
- 9" Steel Tines Optimized for longer life
 Optimized Guard Design for Best Material Containment
- 9" Tilling Width Four 9" Diameter, Four Tine Bolo Style Blades
- ength: 41.5'





M18 FUEL[™] QUIK-LOK[™] Bed

Redefiner Attachment

49-16-2795 TOOL ONLY......\$219.00

- Durable Steel Blade maintains a 2.75" deep x 3.0" wide Tapered Edge
 Part of the M18 FUEL™ QUIK-LOK™ Attachment System, featuring 13
 different attachments for all-season versatility
- Adjustable Wheel: Optimizes Blade Depth and Tool Angle for Maximum Control
- · Optimized Guard Design for Best Material Containment and Includes Blade Indication for Trench-Line Visibility Length: 35"
- Mud Flaps: Prevents Dirt and Debris Kick-Back
- RPM: 2,000
- Skid Plate: Protects Gear Box from Wear
- Weight: 6.4 lbs.
 Trench Depth: 2.75
- Trench Width: 3.0'



M18 FUEL™ QUIK-LOK™ **Reciprocator Attachment** 49-16-2794 TOOL ONLY......\$399.00

Key Features

- Compatible with the M18 FUEL[™] Power Head w/ QUIK-LOK[™]
- Designed for precise, close proximity trimming with a 1/2 inch cut capacity
 Part of the M18 FUEL™ QUIK-LOK™ Attachment System, featuring 13 different
- attachments for all-season versatility Blade Diameter: 9"
- · Cut Capacity: 1/2'

- SPM: 1,200
 Length: 38"
 Weight: 5.2 lbs.

M18 FUEL[™] QUIK-LOK[™] **Bristle Brush Attachment**

49-16-2741 TOOL ONLY......\$285.00

Key Features

- Compatible with the M18 FUEL[™] Power Head w/ QUIK-LOK[™] Bristles: Optimized Design for Longer Life
- Optimized Guard Design for
- Best Material Containment
- 23" Clearing Width
 Protected Drive-Shaft: Provides
- Greater Durability To Drive-
- Shaft Against Damage From Drops and Storage Elements
- Alignment Label: Indicates when attachment is fully inserted into M18 FUEL™ Power Head Length: 48.75" Weight: 14.4 pounds

M18 FUEL[™] QUIK-LOK[™] Rubber Broom Attachment

49-16-2740 TOOL ONLY......\$295.00

- **Kev Features** Compatible with the M18 FUEL[™] Power Head w/ QUIK-LOK[™]
- Optimized Guard Design for
- Best Material Containment 23" Clearing Width Protected Drive-Shaft: Provides Greater Durability To Drive-Shaft Against Damage From Drops and Storage Elements
- Length: 48.75' • Weight: 16.2 pounds



M18 FUEL™ QUIK-LOK™ Brush Cutter Attachment

49-16-2738 TOOL ONLY......\$169.00 **Key Features**

- Compatible with the M18 FUEL™ Power Head w/ QUIK-LOK™ Blade Guard: Optimized design for
- best material containment Brush Cutter Blade: 4-Tooth Blade
- Design RPM: 0 - 4900 / 0 - 6200
- Protected Drive-Shaft:

Provides Greater Durability To Drive-Shaft Against Damage From Drops and Storage Elements

Alignment Label: Indicates when attachment is fully inserted into M18 FUEL™

- Power Head Blade Diameter: 9"
- Weight: 3.66 lbs Length: 40.6'





M18 FUEL™ 10" **Pole Saw Kit** w/QUIK-LOK™



10" Saw Chain

49-16-2723.....\$**21.75**

- **Key Features** · Bar Length: 10'
- Bai Length: 10
 Drive Lengths: 40
 For Use with the Milwaukee® M18 FUEL™ QUIK-LOK™ 10" Pole Saw
 Gauge: .043"
 Pitch: 3/8" Low Profile™

 - · To be used with Narrow Kerf Bars

\$429.00 2825-21PS KIT..... 2825-20PS TOOL ONLY \$295.00 **Key Features**

- · Bar Length: 10'
- Chain Gauge: .043"
 Chain Pitch: 3/8" Low Profile
- RPM: 4,600

Kit Includes

Kit Includes (1) M18 FUEL[™] Power Head w/ QUIK-LOK[™]; (1) M18 FUEL[™] QUIK-LOK[™] 10" Pole Saw Attachment; (1) M18 FUEL[™] QUIK-LOK[™] 3" Attachment Extension; (1) Shoulder Strap; (1) M18[™] REDLITHIUM[™] HIGH OUTPUT[™] XC8.0 Battery; (1) M18[™] & M12[™] Rapid Charge; (1) Oregon Bar and Chain; (1) Scrench

M18 FUEL[™] QUIK-LOK[™] 10" **Pole Saw Attachment**

49-16-2720 TOOL ONLY \$179.00

Key Features

- Automatic Oiler: For Proper Chain Lubrication and Increased Productivity
- Bar Length: 10"
 Branch Hook: For Added Cutting Leverage and Branch Removal
- · Chain Gauge: .043"
- · Chain Pitch: 3/8" Low Profile
- Easy Access Chain Tensioner: Quick Adjustments to Chain Tension
- Padded Grip: For Optimal Hand Placement and Increased Comfort
 Translucent Oil Reservoir: Clear visibility to oil levels

AAAAA

M18 FUEL[™] QUIK-LOK[™] **Articulating Hedge Trimmer** Attachment

49-16-2719 TOOL ONLY \$179.00

Key Features

- Articulating Head Design: Adjustment Handle And Sliding Adjustment Collar Allow for 270° Blade Set Rotation, Delivering 13 Operating Positions and 1 Storage Position
- Blade Length: 20'
- Cut Capacity: 1
- · Length: 60
- · Padded Grip: For Optimal Hand Placement and Increased Comfort
- Tip Guard: Prevents Damage To Blade and Surrounding Work Area Weight: 5.8 lbs

	\sim			16	/			/	
		-							the second se
20	m	10	NO	5		100	AA	11.11	

M18 FUEL[™] QUIK-LOK[™] **Hedge Trimmer Attachment**

49-16-2796 TOOL ONLY......\$169.00

Key Features

- P Has the power to cut 3/4" Branches Part of the M18 FUEL™ QUIK-LOK™ Attachment System, featuring 13 different Part of the M18 FUEL™ QUIK-LOK™ Attachment System, featuring 13 attachments for all-season versatility
 Compact Fixed Shaft Style Design
 Tip Guard: Prevents Damage to the Blade and Surrounding Work Area
 Blade Length: 20" to Clear More in a Single Pass
 Cut Capacity: 3/4"
 SPM: 3,500
 Length: 41.2"
 Weight: 4.3 lbs.

4.4

M18 FUEL[™] **Telescoping Pole Saw Kit**

3013-20 TOOL ONLY......\$595.00

- Subsection of the section of the section

- Ergonomic adjustment collar to easily change shaft length
 Captured bar nut: nut retained to sprocket cover
- Sight line for increased visibility and control in precision cutting
- Robust metal branch hook
- Onboard scrench storage
- Side access chain tensioner for quick adjustment to chain tension
- Intuitive trigger lock off for user protection and increased control
 Automatic oiler to ensure proper lubrication of the cutting system
- · Compact design to allow entire saw to be stored inside a 6" conduit carrier

M18[™] Brushless **Telescoping Pole Pruning Shears**

Key Features

- Fast, Clean Pruning. No Manual Pulling.
 3X Faster Compared to Manual Solutions
 Reduce Peak Muscle Activation Up To 80% Compared to Manual Solutions 7' - 10' Telescoping Length - Attachment Free Extended Reach Pruning Up to 10' Power to Cut 1-3/4" Branches
- Up to 2,000 Cuts per Charge in 1" Branches Brushless Motor More Power, Longer Life
- Brushless Molof Mole Power, Longer Life
 Ergonomic Adjustment Collar Optimized Grip With Overmold, Quick, Secure Adjustments to Telescoping Shaft Length
 Optimized Shaft Design Increased Comfort and Control
 High Strength Steel Blade Increased Durability







M18 FUEL[™] 2 Tool Combo Kit

3000-21 KIT......\$450.00

- M18 FUEL™ String Trimmer: Features the Milwaukee® Easy Load M18 FUEL™ Blower: 450 CFM / 120 MPH
 M18 FUEL™ Blower: 450 CFM / 120 MPH
 M18 FUEL™ Blower: Up to 4 lbs Lighter than Competitors
 M18 TREDLITHIUM™ HIGH OUTPUT™ XC8.0 Battery: provides 50% more power and runs 50% cooler vs. M18™ REDLITHIUM™ XC Battery Declar

- Packs

Kit Includes (1) M18 FUEL™ String Trimmer w/ QUIK-LOK™; (1) M18 FUEL™ Blower; (1) M18™ REDLITHIUM™ HIGH OUTPUT™ XC8.0 Battery; (1) M18™ & M12™ Rapid Charger



M18 FUEL™ 17" Dual **Battery String Trimmer Kit**

3006-22 KIT......\$699.00

- Key Features
 POWERSTATE™ Brushless Motor delivers more power than high voltage systems and gas systems providing users up to 2.5Nm peak torque and
- 2.5HP of peak power. Requires (2) M18™ REDLITHIUM™ batteries to operate
- Reaches full throttle under 1 second and eliminates the headaches of gas like pull starts, high noise levels, emissions, mixing gas and oil, and engine maintenance
- Cutting Swath: 15" 17"
 Features the Milwaukee® Easy Load Trimmer Head
 Line Diameter: 0.080" / 0.095" / 0.105"
 RPM: 0-4900 / 0-6200

- Variable Speed Trigger for increased user control
 Optimized for the REDLITHIUM™ HIGH OUTPUT™ XC 8.0 batteries

(1) M18 FUEL™ 17" Dual Battery String Trimmer Kit; (2) M18™ REDLITHIUM™ HIGH OUTPUT™ XC8.0 Battery; (1) M18™ Dual Bay Simultaneous Rapid Charger; (1) Easy Load Trimmer Head; (1) Shoulder Harness

M18 FUEL[™] QUIK-LOK[™] Blower Attachment

49-16-2793 TOOL ONLY......\$159.00

- **Key Features**
- Delivers 500 CFM and 120 MPH
 Part of the M18 FUEL™ QUIK-LOK™ Attachment System, featuring 13 different attachments for all-season versatility
 Sound pressure rating of 59db(A) per ANSI B175.2
 Milwaukee™ Blower Nozzle Accessory Capable

- Length: 34"
 Weight: 4.6 lbs.



M18 FUEL[™] 24" Hedge Trimmer

2726-21HD KIT	\$339.00
2726-20 TOOL ONLY	\$195.00
Key Features	

Milwaukee® POWERSTATE™ Brushless Motor provides more power, more

 Milwaukee® POWERSTATE™ Busiless Motor provides more power, more run-time, and longer life.
 M18™ REDLITHIUM™ HIGH OUTPUT™ XC8.0 Battery Pack: Provides 50% more power and runs 50% cooler vs. M18™ REDLITHIUM™ XC Battery Packs
 REDLINK PLUS™ Electronic Intelligence enables advanced communication between your batteries and tools, allowing for unmatched levels of performance, protection, and productivity.

Kit Includes (1) M18 FUEL™ 24" Hedge Trimmer

M18 FUEL™ 18" Hedge Trimmer 3001-20 TOOL ONLY \$195.00

Key Features

- Cut capacity: 3/4 in.
 Strokes per minute: 3,400
- All metal gear case
 Hardened steel blades cut branches up to 3/4 in. thick

- Blade Tip Guard
 Professional Ergonomics
 Power to Cut 3/4" Branches
 Cuts up to 30% Faster
 Up to 2 Hours Per Charge





Milwo

M18 FUEL™ 16" Chainsaw

....

- 2727-20 TOOL ONLY......\$319.00
- **Key Features**

- 16" Oregon Bar and Chain
 Variable speed trigger for full control
 Dual-stud for improved bar and chain retention
 Automatic oiler for proper chain lubrication and increased productivity
 Onboard storage for scrench

Kit Includes (1) M18 FUEL™ 16" Chainsaw (Tool Only); (1) 16inch Oregon Bar; (1) Scrench

Milwanke



M18 FUEL™ 14" Top Handle Chainsaw Kit

2826-21T KIT.....\$499.00

2826-20T TOOL ONLY......\$389.00

Key Features

- POWERSTATE TM Brushless Motor delivers the power to complete cuts in demanding applications providing up to 2.7HP peak power and 3.2Nm of peak torque
 Fully compatible with the M18TM System, featuring over 250+ tools
 Optimized for REDITHIUMTM HIGH OUTPUTTM batteries delving 150 cuts per charge with an XC 8.0 and 225 cuts per charge with HD12.0 in cedar 4"x4"

- Completes the same applications as gas-powered top handle chainsaws without pull starts, high noise levels, emissions, mixing gas and oil, or engine maintenance Easy access chain tensioner allows for quick adjustments to chain tension

- Onboard storage for scrench
 Metal bucking spikes allow for increased leverage and control during applications
- Translucent oil reservoir allows for clear visibility to oil levels
- Climbing scabbard covers bucking spikes, locks on to saw, and has tie off points for aerial applications

Mile

Variable speed trigger increases user control

- Kit Includes (1) M18 FUEL™ 14" Top Handle Chainsaw (Tool-Only); (1) M18 ™ REDLITHIUM™ HIGH OUTPUT™ XC8.0 Battery; (1) M18™ & M12™ Rapid Charger; (1) Scotherdi; (1) Scother (1) Scabbard; (1) Scrench

M18 FUEL[™] **HATCHET**TM 8" Pruning Saw

3004-20 TOOL ONLY......\$299.00 **Key Features**

- Increased Access & Control
 Power to Cut Hardwoods
- Fastest Cutting Pruning Saw
 Full house chain minimizes vibration and delivers clean cuts
 Lanyard loop for tie off points in aerial applications
- Easy access chain tensioner for quick adjustments to chain tension Metal bucking spikes for increased control during applications
- Translucent oil reservoir for clear visibility to oil levels
- Variable speed trigger increases user control Automatic oiler delivers proper chain lubrication and increased productivity
- Climbing scabbard covers bucking spikes, locks on to saw, and has tie off points in aerial applications • Onboard storage for scrench

Chainsaw Case

49-16-2747......**\$85.00**

Key Features

- (1) M18 FUEL™ Chainsaw (2727) Compartment (1) REDLITHIUM™ M18™ Battery Compartment (1) M18™ & M12™ Rapid Charger (48-59-1808) Compartment (1) 1 QT Bottle of Bar and Chain Oil Compartment, Detachable for Easy Cleaning
- Space for Miscellaneous Items
- Exterior Dimensions: 25.3"x14"x11.5"
- Recessed Top Carry Handle
- · Lock







49-16-2715.....\$**21.99 Key Features** For use with the M18 FUEL[™] 16" Chainsaw Low Kickback Saw Chain

16" Saw Chain Replacement for

- Weather resistant
- · Replacement 16" Saw Chain

2727-20 Chainsaw

- .043" Gauge 3/8" Low Profile Chain 56 Drive Lengths
- To be used with Narrow Kerf Bars
- High efficiency chain increases saw run-time File size: 4.5mm
- **14" Top Handle**

Chainsaw Chain

49-16-2744.....**\$27.00**

Key Features

- Blued cutters deliver high-quality protection
 against corrosion High-strength alloy steel provides greater
- durability Low kickback saw chain
- Pitch: .325 Low Profile
- Gauge: .043'
- 59 Drive Links
- To be used with narrow kerf bars
- File Size: 5/32"
 File Angle: 30 Degrees

8" Pruning Saw Chain

- 49-16-2750.....**\$22.50 Key Features**
- For use with the Milwaukee® M18 FUEL™ HATCHET™ 8" Pruning Saw (3004-20) and 8" Pruning Saw Guide Bar
- Full house design minimizes vibration and delivers clean cuts
- Length: 8 Pitch: 3/8" Low Profile
- Gauge: .043" Drive Links: 33
- File Size: 11/64
- To be used with Narrow Kerf bars
- Optimized to increase run-time Low kickback saw chain





M18 FUEL[™] Blower

2724-20 TOOL ONLY......\$179.00

Key Features Power to Clear From 15

- Full Throttle In Under 1 Second
- Up to 4 lbs. Lighter
 Maximum Air Volume: 450 CFM
 Maximum Air Speed: 120 MPH
 Lock On Button: Yes

- High/Low Speed Settings



M18 FUEL™ Dual Battery Blower

2824-20 TOOL ONLY......\$295.00

Key Features

- WERSTATE™ Brushless Motor delivers 600 CFM and 145 MPH
- Delivers the highest constant power by maintaining performance throughout battery pack discharge

- Reaches full throttle in under one second, boosting productivity and control Requires (2) M18™ REDLITHIUM™ batteries to operate (2) M18™ Batteries Required for Operation Variable Speed Trigger for increased user control Includes tapered and flat nozzle attachments, optimizing airflow for different
- applications No Gas Headaches: No Pull Start, No Engine Maintenance, Low Noise, No Emissions, Less Vibration

M18 FUEL[™] Blower

Key Features

POWERSTATE ™ Brushless Motor delivers a constant 500 CFM, 120 MPH, and 12.2 N of blow force

Millionite

- Reaches full throttle in under one second, boosting productivity and control
- Control Up to 40% quieter than competitors at only 54 dB(A) Fully compatible with the M18[™] System, featuring over 250+ tools Variable Speed Trigger for increased user control REDLINK PLUS[™] Intelligence offers total system communication between tool soft better for uncertained layed of conferences are
- between tool and battery for unmatched levels of performance, protection, and productivity
- Optimized balance and ambidextrous sliding lock-on deliver improved clearing control
- · No Gas Headaches: No Pull Start, No Engine Maintenance, Low Noise, No Emissions, Less Vibration • Nozzle attachment capable, optimizing airflow for different applications

M18 FUEL[™] Dual **Battery Backpack** Blower

- Key Features POWERSTATE™ Brushless Motor delivers 650 CFM and 155 MPH Delivers a higher blowing force than up to 60cc gas while
- maintaining a noise level of 62dB(A) Reaches full throttle in under one second, boosting
- For the second s
- comfort for extended use Requires (2) M18™ REDLITHIUM™ batteries to operate Use up to (4) M18™ REDLITHIUM™ batteries for
- extended runtime Mode select and variable speed trigger provide ability to
- optimize performance for different applications No Gas Headaches: No Pull Start, No Engine Maintenance, Low Noise, No Emissions, Less Vibration

M18™ Compact Blower

· 3-Speed electronic switch and variable speed trigger allow for versatile clearing powerLock-on switch reduces user fatigue

Milwank

- Extension nozzle clears dust and debris easily from the ground or overhead without having to lean over or stretch • Universal inflator/deflator for easy set-up and take-down of most inflatable
- products Shock-absorbing polymer and reinforced handle resists drops
- · Nozzle made from soft plastic to resist crushing or cracking









M18 FUEL[™] 21" Self-Propelled **Dual Battery Mower Kit**

Key Features

- · Steel Deck with 21" Cut Capacity
- Rear Wheel Self-Propelled w/ Active Speed Management from 0 4 MPH
 Single Point Height Adjustment Delivers 1" 4" Height Range with 7 Positions at 1/2" Increments

- 3-in-1 Grass Management: Mulch, Bag and Rear Side Discharge
 High Lift Mode Delivers Higher Blade Speed for Superior Air Flow and Increased Lift
 Front & Side LED Lights Allow for 180° Visibility in Low Light Scenarios
 Folding Handles with Vertical Storage Allows for Compact Storage
 2 Deck Handles Deliver Grasping Points for Lifting Mower In and Out of Storage and Trapport Transport
- Ergonomic Handle with Recessed Bail Bar Design No Gas Headaches: No Pull Start, No Engine Maintenance, Low Noise, No Emissions, Less Vibration
- (2) M18[™] Batteries Required for Operation

(2) M18[™] Batteries Required to Operation
 (1) M18 FUEL[™] 21" Self-Propelled Dual Battery Mower; (2) M18[™] REDLITHIUM[™]
 (1) M18 FUEL[™] 21" Self-Propelled Dual Battery Mower; (2) M18[™] REDLITHIUM[™]
 HIGH OUTPUT[™] HD12.0 Battery Pack; (1) M18[™] Dual Bay Simultaneous Rapid
 Charger; (1) Grass Bag; (1) Mulch Plug; (1) Rear Side Discharge Chute

BEST CUT QUALITY: MULCH, **BAG, SIDE DISCHARGE**

MORE MAX ORQUE THAN 200CC GAS

FULL THROTTLE UNDER SECOND

M18[™] Brushless 18" Fan

0821-20 TOOL ONLY......\$245.00 **Key Features**

- · CORDED PERFORMANCE. DURABLE COOLING. TOTAL MOBILITY
- Air circulation over 50 ft reach and 13.5 MPH air speed
 Reinforced design for impact, water, and dust resistance
- Brushless motor for durable cooling and increased life 18-inch blade allows for quick and efficient cooling, drying, or ventilation 360-degree head rotation to adapt to any job

- Stackable design for optimized storage and transportation
 3 speed settings: high, medium, low
 The M18™HD12.0 battery delivers 5 hrs. of runtime on high and 23 hrs. on low
- The M18™XC5.0 battery delivers 2 hrs. of runtime on high and 9 hrs. on low Integrated AC plug For extended runtime Fits all M18 batteries
- 1-year limited warranty



M18™ Jobsite Fan

Key Features

- Powerful Airflow System: Circulates Air Over 40 Feet
 REDLITHIUM™ XC5.0 Battery: Provides Up to 17 Hours of Run-Time on Low
 Adjustable Head: 120° Adjustable Head, and 9 Stopping Positions, Provide Best

AC Adapter

- Augustable Head: 120 Augustable Head, and Control of Airflow Direction
 AC Adaptor Included for Extended Run-Time
 Up to 284 CFMs & 18MPH Max Air Velocity
 3 Speed Settings: High, Medium, Low
- 4 Keyhole Hangers Allow for Multiple Hanging Orientations
- Hanging Holes Allow Fan to be Hung from Various Jobsite Materials
 Compact & Lightweight for Easy Storage and Transportation Includes
- 2492 N 200th Avenue Barry, IL 62312 217-335-2236 Fax 217-210-4808



M18[™] ROVER[™] Mounting Flood Light

2365-20 TOOL ONLY \$129.00

- **Key Features**
- 1500 Lumens of TRUVIEW™ High Definition Output TRUEVIEW™ High Definition Output provides neutral white color and produces an even beam pattern for clearer visibility
- Up To 20 Hours Run-time

- Powerful Magnetic Base Folding and Rotating Light Head Powered by M18™ REDLITHIUM™ Battery Packs Impact Rating: Survives drops up to 9 feet Three Light Output Modes for Optimal Brightness and But first
- Run-time IP54 Rated: Water and Dust Resistant
- LED Limited Lifetime Warranty: LEDs never need to be replaced
- Part of the M18™ System, featuring 200+ solutions Spring Loaded Clamp with 2" Capacity for Versatile Mounting Capabilities

M18[™] ROVER[™] Dual Power Flood Light

2366-20 TOOL ONLY \$149.00

- **Key Features** 4,000 Lumens of TRUEVIEW™ High Definition Output
- Up to 12 Hours of run-time on an XC5.0 Battery
- Powered by M18™ REDLITHIUM™ Batteries or a 120V AC Extension Cord
- 120° Light Head Rotation
- Integrated Keyholes for Hanging Overhead IP54: Dust and Water Resistance
- Impact Resistant



M18TM ROVERTM Flood Light

Key Features • 1500 Lumens of TRUEVIEW™ High Definition

- Output TRUEVIEW™ High Definition Output provides neutral white color and produces an even beam
- autom for clearer visibility
 30% Brighter than 250w Halogen Flood Light
 Two Light Output Modes for Optimal Brightness
- Multiple Hanging Features: EMT and Handle
- Hander
- Hanger Up to 10 Hours of Run-Time Impact Rating: Survives drops up to 12 feet IP54 Rated: Water and Dust Resistant Durable Roll Cage Protects Light Head and allows the light to be placed in multiple orientations

M18[™] Search Light

Key Features • IP54 Rated: Water and Dust Resistant

- Four Light Output Modes for Optimal Brightness and Run-Time: Spot, Flood, Spot/ Flood, and Strobe
 - Superior Beam Distance of 700 yards Low Battery Indicator

M18[™] RADIUS[™] Compact Site Light w/ Flood Mode

Key Features

- 2,200 Lumens of TRUEVIEW™ High Definition Output
- TRUEVIEW™ High Definition Output provides neutral white color and produces an even beam pattern for clearer visibility
- Dual Function: 360° Area Lighting, 90° Flood Lighting
 High Impact Polycarbonate Lens
 Powered by M18™ REDLITHIUM™ Battery or Extension Cord
- 4-1/4" Hanging Hook for Overhead Lighting
- Three Area and Task Modes for Optimal Brightness and Run-Time

M18[™] RADIUS[™] **Compact Site Light** 2145-20 TOOL ONLY......\$290.00

Key Features

- 4,400 Lumens of TRUEVIEW™ High Definition
- Output TRUEVIEW™ High Definition Output provides neutral white color and produces an even beam Pattern for clearer visibility High Impact Polycarbonate Lens AC In and Out: String up to 10 together

- Protected AC Plugs Powered by M18™ REDLITHIUM™ Battery or Extension Cord
- Self-Centering Metal Hook for Easy Overhead
- Hanging
- 180° and 360° Electronic Light Control
 IP54 Rated: Water and Dust Resistant

M18[™] RADIUS[™] Site Light

Key Features

- 9,000 Lumens of TRUEVIEW™ High Definition Output for Maximum Coverage
 TRUEVIEW™ High Definition Output provides neutral white color and produces
- TROEVIEW [™] Aligh Definition Output provides neutral white color and p an even beam pattern for clearer visibility
 Powered by One or Two M18™ Battery Packs for Extended Run-Time
 High Impact Polycarbonate Lens
 180° and 360° Electronic Light Control

- Plug-In and Daisy Chain
 IP54 Water and Dust Resistant



Precision Machine & Repair







0 - + *

Milwaukee





M18[™] ROCKET[™] Dual Pack Tower Light w/ **ONE-KEY**TM

Key Features

- 5400 Lumens of TRUEVIEW™ High Definition Output, up to 26 hours of run-time TRUEVIEW™ High Definition Output provides
- neutral white color and produces an even beam pattern for clearer visibility IP67 Rated: Waterproof and Dustproof
- 26 hours of run-time

- 7 second setup 55° extension
 Compact Storage: Only 22° long when collapsed
 Dual Battery Design: Use one or two M18™ REDLITHIUM™ batteries

- S leg positions: stowed, Tripod, 180 degrees
 ONE-KEY™ capable
 3 output modes for optimal brightness and runtime LED Limited Lifetime Warranty: LEDs never
- need to be replaced Part of the M18™ System, featuring 200+
- solutions · Waterproof: Fully Submersible up to 1 Meter

M18[™] Work Light

2735-20 TOOL ONLY \$69.00

- **Key Features** 100 Lumens of TRUEVIEW™ High
- Definition Output TRUEVIEW™ High Definition Output provides neutral white color and produces an even beam pattern for clearer visibility
- 90° Rotating Head for Flexible, Focused Illumination
- Integrated Hook for Hands-Free Use Impact Resistant Lens
- LED Limited Lifetime Warranty: LEDs never need to be replaced

M18[™] ROCKET[™] **Tower Light/Charger**

2136-20 TOOL ONLY \$430.00 Key Features • IP54 Rated: Water and Dust Resistant • 6,000 Lumens of Multidirectional Light

- 3 Independently Plottonectional Light
 3 Independently Plottoning Light Heads
 Built in M18 Charger
 5 Second setup, 7 Foot Extension
 Impact Resistant, Reinforced Legs
 Protective Guard to Secure head and lens during transport
- and storage 2.1 amp USB Port

50

Ergonomic Carry Rail



M18[™] ROCKET[™] Dual Power Tower Light 2131-20 TOOL ONLY......\$229.00

- **Key Features**
- Dual Power: Powered by M18 or Extension Cord
- 2500 Lumens of TRUEVIEW™ High Definition Output
 TRUEVIEW™ High Definition Output provides neutral
- white color and produces an even beam pattern for clearer visibility

- S Second Setup, 7 Foot Extension.
 Impact Resistant, Reinforced Legs
 Powered by M18™ REDLITHIUM™ Battey or Extension Cord
- · Protective Guard to Secure head and lens during transport and storage Compact Footprint, Low Center of Gravity
- Low Battery Indicator
 LED Limited Lifetime Warranty: LEDs never need to be replaced

M18[™] Trouble Light w/USB Charging

Key Features

- · Up to 100 hours of Run-Time
- Quickly Charge Electronics with Onboard 2.1A USB Port 700 Lumens of TRUEVIEW™ High Definition Output
- Rotating Collar Adjusts Light from Task to Area Mode
 IP54 Rated: Water and Dust Resistant
- TRUEVIEW™ High Definition Output provides neutral white color and produces an even beam pattern for
- Four Modes: High, Medium, Low, Strobe
 One Stainless Steel Hook for Easy Overhead Mounting
 LED Limited Lifetime Warranty: LEDs never need to be

M18[™] PACKOUT[™] Light/Charger

2357-20 TOOL ONLY **\$215.00**

- **Key Features**
- 3 Independent Pivoting Light Heads Provide 3000 Lumens of TRUEVIEW™ High Definition Output Lighting
- Full System Compatibility with PACKOUT™ Modular Storage System Lighting on and off the stack
- Integrated M18[™] and USB device charging
 9 Modes for up to 31 Hours of Run-Time
 IP54 Rated: Water and Dust Resistant
- 180 Degrees of Vertical Rotation
- 300 Degrees of Horizontal Rotation Dual Power: Powered by Extension Cord or M18[™] Battery



Milwan

clearer visibility replaced





Related Accessories:

FOAM

WET

49-90-2015

\$14.00

ILTER

1-1/4" ROUND

BRUSH TOOL

49-90-2017

\$10.00

HEPA

FILTER

49-90-1900

\$25.00

VACUUM

POWER TOOL

49-90-2018

\$10.00

0885-20 TOOL ONLY......\$299.00 Key Features • OSHA Compliance Solution: Objective data

complaint dust management solution for specific applications and durations to meet Occupational Health & Safety Administration (OSHA) regulation on respirable crystalline silica dust.

M18 FUEL

Vacuum

3-in-1 Backpack

- Crystalline silica dust.
 Cyclonic Technology: Powerful suction, long filter life, and easy-empty bag less debris collection
 Removable harness, integrated canister hook and handle for max versatility
- On-board storage for flexible hose, telescoping extension wand, floor tool, and crevice tool
 Certified HEPA filter
- High / Low switch
 1-gallon debris collection capacity
- Drv vacuum **Related Accessories:**



49-90-1963

\$30.00

Milwaukee

9' HOSE HEPA FILTER CCESSORY 49-90-1964 \$45.00



- Key Features POWERSTATE™ Brushless Motor + Two-Stage Dry Debris Separation optimized for dry jobsite debris

- Sofw fore Sustained Suction vs. Competition for more efficient clean-up
 Maximum Versatility: Five Dedicated Accessory Solutions
 Removeable canister for easy emptying of debris on or off tool
 Quick-change accessories for upright use at ground level, waist level, or overhead
 On-board accessory holder provided for flexible hose, crevice tool, utility tool, and brock tool brush tool

High / Low switch

.25-gallon cannister capacity
Certified washable HEPA Filter

(1) M18 FUEL [™] Compact Vacuum; (1) Extension Wand; (1) Powered Floor Tool; (1) Floor Tool; (1) 6' Flexible Hose; (1) Crevice Tool; (1) Utility Tool; (1) Brush Tool; (1) Accessory Holder; (1) M18 FUEL Compact Vacuum Filter; (1) Foam Pre-Filter **Related Accessory:**





M18 FUEL™ PACKOUT™ 2.5 Gallon Wet/Dry Vacuum

Key Features • Up to 70% More Suction

- Unmatched Mobility, Less Down Time
 Up to 2X Quieter
- 50 CFM
 47" Water Lift: Powerful suction for wet and dry applications
- Sound Power Level: 87 dB(A) Fully compatible with Milwaukee PACKOUT™ Modular Storage System
 Capacity: 2.5 Gallons
 OSHA objective data compliance for select silica dust producing applications
- OSHA objective data compliance for select slited of producing applications
 Built-in Blower Port
 High / Low switch
 Organized On-board Storage: Hose, Utility Nozzle,
 Creating Tool

- Crevice Tool
- Replacement washable certified HEPA filter: Model #: 49-90-1900
- Fleece dust bag compatible: Model #: 49-90-2016
 Certified HEPA filter

Kit Includes (1) M18 FUEL™ PACKOUT™ 2.5 Gallon Wet/Dry Vacuum; (1) Vacuum Power Tool Adapter; (1) HEPA Filter; (1) 6'

Flexible Hose; (1) Crevice Tool; (1) Utility Nozzle

2492 N 200th Avenue • Barry, IL 62312 | 217-335-2236 | Fax 217-210-4808

51

FLEECE

DUST

BAGS

3 PACK

49-90-2016

\$17.00



PACKOUTTM SYST 3

PACKOUTTM 2-Wheel Cart

48-22-8415 TOOL ONLY.......\$199.00 **Key Features**

- Stack or Hang
 400lbs Weight Capacity
 10" Flat-Free Wheels
 Impact Resistant Body
- Integrated Long Tool Storage
- Compact Width
- Folding Load Plate for Compact Storage
 In-Board Wheels for Compact Design
 Modular Connectivity with ALL PACKOUT™ Components

PACKOUT™ Dolly

Key Features

- 250lbs Weight Capacity
 QUICKSTOP™ Loading Lever Holds Dolly Securely During Stacking
- Smooth Roll Wheels Impact Resistant Polymer Construction
- Locking Casters
 Some Assembly Required
- Modular Connectivity with ALL PACKOUT™ Components

PACKOUTTM 2-Shelf **Racking Kit**

48-22-8480 TOOL ONLY \$135.00

Key Features

- Versatile Mounting: E-track Compatible
 50lbs Weight Capacity per shelf
 Metal Reinforced Frame
 Includes 2-PACKOUT Shelves and 2-
- 20" E-Track Sections Impact Resistant Body
- Easily Moveable
- Integrated Tie Down Points
- Modular Connectivity with ALL PACKOUT™ Components
- Integrated Handles

PACKOUTTM **Racking Shelf**

48-22-8481 TOOL ONLY......\$49.95

Key Features

- Versatile Mounting: E-track Compatible
 50 lbs Weight Capacity
 Impact Resistant Body

- Easily Moveable Integrated Tie Down Points
- Modular Connectivity with ALL PACKOUT™ Components
- Integrated Handles
 Metal Reinforced Frame

2pc 20" Vertica É-Track for PACKOUTTM **Racking Shelves**

Key Features

- Heavy Duty Steel Construction
 Rust Resistant
 (5) E-Track Mounting Slots Per Piece
- · 20" Length
- 3 5" Width
- Durable Powder Coated Finish

PACKOUTTM **Customizable** Work Top


48-22-8488 TOOL ONLY \$50.00 **Key Features**

- Fastener-Ready Mounting Surface
 Marine Grade Wood Top
- 50 lbs Weight Capacity Impact Resistant Polymer Construction
- 1/2" Thick Fastener-Ready Wood Top Smooth Work Surface
- Replaceable Wood Surface Sealed Wood Top
- **PACKOUT**TM Mounting

Plate

48-22-8485 TOOL ONLY \$35.00 **Key Features**

- 50 lbs Wall Mounted Capacity
 100 lbs Weight Capacity Floor Mounted
 Wall & Floor Mounting
- Metal Reinforced Mounting Points
 Metal Reinforced Tie-Down Points
- Impact Resistant Polymer Construction
- · 16" Hole Spacing for Easy Mounting to Studs









Precision Machine & Repai





PACKOUTTM SYSTEM

PACKOUT **15" Tool Bag**

48-22-8321 TOOL ONLY \$59.00

- **Key Features**
- Tear-Resistant 1680D Ballistic Material Impact Resistant Polymer Base
- All-metal hardware
- Included shoulder strap
- 2 Exterior pockets for quick access
- Spacious storage compartment
 Accessible storage opening
- · Daisy chains for additional storage
- Heavy duty zippers
 Reinforced side walls





Electrician's Work Belt

48-22-8110 TOOL ONLY......\$110.00 Key Features • 29 Pockets for organizing tools

- 1680D Nylon Construction
 Riveted Seams
- · All Metal Hardware
- Integrated Carry Handles
 Stable Base Allows pouches to stand upright on flat surfaces
- Puncture Resistant Pocket
- Tape Measure Clip
- · Belt Slot Fits up to a 3" work belt



48-22-8120 TOOL ONLY......\$139.00 **Key Features**

- 24 Pockets for organizing tools
 1680D Nylon Construction
- Riveted Seams
 All Metal Hardware

54

- Integrated Carry Handles
 Puncture Resistant Pocket
 Padded Work Belt Fits 30" to 53" waists

Smart Phone Pocket

PACKOUT 20" Tool Bag

48-22-8322 TOOL ONLY \$69.00

Key Features

- Tear-Resistant 1680D Ballistic Material
 Impact Resistant Polymer Base
- · All-metal hardware
- Included shoulder strap
 2 Exterior pockets for quick access
- 6 interior pockets for organization
- Spacious storage compartment
 Accessible storage opening
- · Daisy chains for additional storage
- Heavy duty zippers
 Reinforced side walls
 Exterior Dimensions -
- 20.9" W x 12.4" D x 4.0" H

PACKOUTTM Cooler 48-22-8302 TOOL ONLY

\$75.00

- Key Features Holds Ice for up to 24 Hours Impact resistant polymer base

- Exterior Dimensions -14.6" W x 9.8" D x 16.8" H

PACKOUT **Compact Tool Box**

- \$70.00
- Key Features Impact Resistant Body
- IP65 Rated Protection
- Quick-Adjust Dividers
 75 lbs Weight Capacity
- Interior Storage Tray
 Metal Reinforced Locking Point
 Mounting Location for the ONE-KEY™ TICK™

- Heavy Duty Latches
 Reinforced Hinge
 Integrated Top Handle



16

PACKOUT

Milwaukee

2492 N 200th Avenue • Barry, IL 62312 217-335-2236 Fax 217-210-4808

- All Metal Hardware Food Grade Leak-Proof Liner No Sweat Exterior 5 Storage Compartments
 Tape measure clip with bottle opener
 Included Padded Shoulder Strap

48-22-8422 TOOL ONLY

PACKOUT SYSTEM





PACKOUT™ 4 Drawer Tool Box 48-22-8444 TOOL ONLY......\$179.00

Key Features • Locking Security Bar • 50 lbs Weight Capacity

- Impact Resistant Body
 Internal Organization
- Metal Ball Bearing Drawer Slides
 Includes (4) Sets of Quick-Adjust Dividers
 Metal Reinforced Corners



PACKOUT™ Multi-Depth **3-Drawer Tool Box**

48-22-8447 TOOL ONLY......\$165.00 **Key Features**

- Locking Security Bar
 50 lbs Weight Capacity

- Impact Resistant Body
 Internal Organization
 Metal Ball Bearing Drawer Slides
 Includes (3) Set of Quick-Adjust Dividers
 Metal Reinforced Corners
 - Minute

PACKOUT[™] 2-Drawer Tool Box 48-22-8442 TOOL ONLY......\$140.00

Key Features

- Locking Security Bar
 50 lbs Weight Capacity
 Impact Resistant Body

- Internal Organization
 Metal Ball Bearing Drawer Slides
 Includes (2) Sets of Quick-Adjust Dividers
 Metal Reinforced Corners

PACKOUT™ 3-Drawer Tool Box

48-22-8443 TOOL ONLY \$160.00

and the second second

Key Features

- Locking Security Bar
 50 lbs Weight Capacity
- Impact Resistant Body
- Internal Organization
 Metal Ball Bearing Drawer Slides
 Includes (1) Set of Quick-Adjust Dividers

Metal Reinforced Corners



PACKOUT™ Tool Case W/ **Customizable Insert**

Key Features

- Included Customizable Foam Insert
- Impact Resistant Polymer Construction
 IP65 Rated Weather Seal
- 75 lbs Weight Capacity
- Metal Reinforced Locking Point
 Heavy Duty Latches
- Reinforced Hinge
- Heavy Duty Latches
 Mounting Location for the ONE-KEY™ TICK™ Tool and Equipment Tracker
 Exterior Dimensions 20.7" W x 15.2" D x 6.2" H
 Interior Dimensions 18.9" W x 12.6" D x 4.5" H

Customizable Foam Insert

48-22-8451 TOOL ONLY......\$29.00 **Key Features**

Layered Foam for easy customization
 Durable construction provides increased protection for Tools
 Designed to fit all PACKOUT™ Tool Boxes and Tool Cases



PACKOUTTM SYSTEM



PACKOUT™ Large Tool Box

- Key Features IP65 Rated Weather Seal
- Metal Reinforced Top Handle
 Metal Reinforced Corners
- Metal Reinforced Locking Point
- Interior Organizer Tray Mounting Location for the ONE-KEY™ TICK™
 - Heavy Duty Latches
 - Reinforced Hinge
- Exterior Dimensions 22.1" W x 16.2" D x 11.1" H Interior Dimensions 19.7"W x 13.2" D x 8.5" H

PACKOUTTM XL Tool Box 48-22-8429 TOOL ONLY \$120.00

Key Features

- 100 lb Weight Capacity
 Impact Resistant Polymer Construction
- IP65 Rated Protection Metal Reinforced Corners
- Metal Reinforced Locking Point
- Interior Organizer Tray Mounting Location for the ONE-KEY™ TICK™ Heavy Duty Latches Reinforced Hinges





PACKOUT™ Organizer

Key Features • IP65 Rated Weather Seal

- No-Travel Bins Seal Prevent Small Part Migration Between Bins
 Clear Top For Easy Identification Of Contents
 Integrated Center Slot For Long Bits and Blades
- - Integrated screw slots on the back of the bins allow them to be mounted to the wall
 Heavy Duty Latches

 - Reinforced Hinge Includes 8 small and 2 large bins
 Exterior Dimensions 19.7" W x 15.2" D x 4.6" H
 Interior Dimensions 18.0" W x 12.0" D x 3.9" H

PACKOUTTM Rolling **Tool Box**

48-22-8426 TOOL ONLY \$135.00 **Key Features**

- Industrial Grade Extension Handle
- 9" All-Terrain WheelsIP65 Rated Weather Seal
- Metal Reinforced Corners
- Metal Reinforced Locking Point
- Interior Organizer Tray
 Mounting Location for the ONE-KEY™ TICK™
 Heavy Duty Latches

PACKOUT™ Rolling Tool Chest

48-22-8428 TOOL ONLY......\$229.00

- **Key Features**
- Dual Stack Top
 250 lbs Weight Capacity
 9" All-Terrain Wheels
- Industrial Grade Extension Handle
 Water and Debris Protection
 Metal Reinforced Locking Points
- Interior Organizer Tray
 Metal Lid Kick Stand
- Heavy Duty Latches
 Reinforced Hinges



PACKOUT™ Tool Box

- Key Features IP65 Rated Weather Seal
- Metal Reinforced Corners
- Metal Reinforced Locking Point Interior Organizer Trays
- Mounting Location for the ONE-KEY™ TICK™
- Heavy Duty Latches Reinforced Hinge

56

- Exterior Dimensions 22.1"W x 16.2" D x 6.5" H
 Interior Dimensions 19.7" W x 13.2" D x 4.5" H

PACKOUTTM SYSTE





PACKOUT™ Compact Organ

- - Heavy Duty Latches
 - Reinforced Hinge
- Exterior Dimensions 9.8" W x 15.2" D x 4.6" H Interior Dimensions 8.0" W x 12.0" D x 3.9" H



PACKOUT™ Low-Profile Organizer

Key Features

- Slim Design for Organization of Small Items
 IP65 Rated Weather Seal
 No-Travel Bins Seal Prevent Small Part Migration Between Bins
 Clear Top For Easy Identification Of Contents
 Integrated Center Slot For Long Bits and Blades

- Heavy Duty Latches
 Reinforced Hinge Includes 8 small and 2 large bins
 Exterior Dimensions 19.7" W x 16.3" D x 2.5" H
 Interior Dimensions 18.0" W x 12.0" D x 1.8" H



PACKOUT™ Deep Organizer

Key Features • 50 lbs Weight Capacity • IP65 Rated Protection

- Quick-Adjust Dividers Impact Resistant Polymer Construction
- Clear Top For Easy Identification Of Contents
- Heavy Duty Latches
 Reinforced Hinge
- Includes 6 Dividers
 3 Large and 3 Small Dividers



PACKOUT™ Low-Profile Compact Organizer

48-22-8436 TOOL ONLY......\$26.00 **Key Features**

- Slim Design for Organization of Small Items
 IP65 Rated Weather Seal
 No-Travel Bins Seal Prevent Small Part Migration Between Bins
 Clear Top For Easy Identification Of Contents
- Includes 4 small and 1 large bin
 Heavy Duty Latches
 Reinforced Hinge

Exterior Dimensions - 9.8" W x 16.2" D x 2.5" H Interior Dimensions - 8.0" W x 12.0" D x 1.8" H

PACKOUT™ Crate

Key Features

- Stack or Hang Impact Resistant Polymer Body

- Impact Resistant Polymer Body 50lbs Weight Capacity Rear Hanging points for vertical use Top Attachment points for stacking full width PACKOUT™ components Integrated weep holes prevent water from collecting Integrated Side Handles for Easy Carrying 16" X 13" x 9" internal dimension 1872 Cu la of Storage Capacity
- - 1872 Cu In of Storage Capacity



PACKOUTTM SYSTEM

PACKOUT[™] 10" Tote

48-22-8310 TOOL ONLY \$109.00 **Key Features**

- Impact resistant molded base attaches to other PACKOUT™ products
 1680D ballistic material construction
- for heavy duty jobsite use All Metal Hardware
- Durable Overmolded Handle
 28 Total Pockets
- 2 Zippered Pockets
- Rugged Metal Zippers Tape Strap
 Reinforced Side Walls
- Exterior Dimensions -10.8" W x 10.9" D x 12.6" H

Milwaukee PACKOUT

Milwa

20" **PACKOUT**TM Tote

48-22-8320 TOOL ONLY \$119.00

- **Key Features** All Metal Hardware
- Padded shoulder strap
- Durable Overmolded Handle
 32 Total Pockets
- Metal Tape Clip
- Tape strap
 Reinforced side walls 2 Zippered Pockets

3 Pk Zipper Pouches 48-22-8193 \$25.99 **Key Features**

Rugged Metal Zipper Water Resistant Stand-up Base

- Hang Loop Allows puches to be attached together or to other bags Constructed of Heavy Duty No. 10 Canvas



Ultimate Jobsite Backpack

48-22-8201.....\$**109.00**

- Key Features 1680D ballistic material
- Impact resistant base
 Hardshell protected electronic and equipment pockets
- 5x more durable

Milwaukee

- 2x more padding Load-bearing harness evenly distributes weight 48 Total pockets 2 External pockets
- 46 Internal pockets
- Sternum strap
- · Tape measure clip
- Rugged metal zippers
 Attachment strap for dolly's



Jobsite Backpack

Key Features

- 35 Pockets for organizing tools
 Impact Resistant Molded Base Protects contents and allows backpack to stand up
- 1680 Ballistic Material
- Load-Bearing Harness- Padded and Breathable for all day comfort
- Laptop Sleeve Holds Laptops up to 15.6"
 Bulk Pocket Quick access to bulks items such as fish tapes and
- power tools
- Attachment Strap Allows bag to be easily and securely attached to vertical handles

PACKOUTTM SYSTEM

Precision Machine & Repair



40 QT XL Cooler

48-22-8462 \$250.00

- **Key Features** Holds Ice for 5 Days
 Impact Resistant Polymer Body
- IP65 Rated Protection
- Drain Plug
 Food-Grade Cutting Board & Divider
- Interior Storage Tray
 Integrated Bottle Opener
- Modular Connectivity with ALL PACKOUT™ Components Limited Lifetime Warranty



PACKOUTTM 20 oz. Tumbler

	RED\$28.	
48-22-8392B	BLACK\$28.	00
Koy Footu		

- Key Features PACKOUT™ Connectivity. Twist to Lock. All-Day Hot & Cold Retention Smooth Open & Close Dishwasher Safe Double Wall Vacuum Insulation

- 200z Capacity
 Sliding Magnetic Lid
 Modular Connectivity with ALL PACKOUT™
- Components
 Limited Lifetime Warranty

Milwaukee PACKOU

Milwaukee

PACKOUT

Milwaukee PACKOU

PACKOUTTM

30 oz. Tumbler 48-22-8393R RED.... \$33.00

48-22-8393B BLACK	1
Key Features	
DAOKOUTTN O	

- PACKOUT™ Connectivity. Twist to Lock.
 All-Day Hot & Cold Retention
 Smooth Open & Close
- Dishwasher Safe Double Wall Vacuum Insulation

- Sliding Magnetic Lid
 Sliding Capacity
 Modular Connectivity with ALL PACKOUT™
- Components Accurate Stripping. Easy



PACKOUT™ Insulated Bottle with Chug Lid

18 oz. Size

	RED	
	BLACK	\$35.00
24 oz.	Size	~
	RED	
48-22-8396B	BLACK	\$39.00
36 oz.	Size	1 0
48-22-8397R	RED	\$49.00
48-22-8397B	BLACK	\$49.00
• PACKOUT™ • All-Day Hot &	Connectivity. Twist to Cold Retention	Lock.

- Impact Resistant Body
- Leakproof Chug Lid Dishwasher Safe
- Double Wall Vacuum Insulation
- 18oz Capacity
 Modular Connectivity with ALL PACKOUT™
- Components Most Versatile, Durable Modular Storage System
- · Limited Lifetime Warranty



59



TWIST DRILL B

SHOCKWAVE™ RED **HELIX™** Titanium **Drill Bit Set - 4 Piece**

48-89-4644\$**12.00** 40-09-4044
40-09-4044
40-09-4044
40-09-4044
40-09-4044
40-09-4044
40-09-4044
40-09-4044
40-09-4044
40-09-4044
40-09-4044
40-09-4044
40-09-4044
40-09-4044
40-09-4044
40-09-4044
40-09-4044
40-09-4044
40-09-4044
40-09-4044
40-09-4044
40-09-4044
40-09-4044
40-09-4044
40-09-4044
40-09-4044
40-09-4044
40-09-4044
40-09-4044
40-09-4044
40-09-4044
40-09-4044
40-09-4044
40-09-4044
40-09-4044
40-09-4044
40-09-4044
40-09-4044
40-09-4044
40-09-4044
40-09-4044
40-09-4044
40-09-4044
40-09-4044
40-09-4044
40-09-4044
40-09-4044
40-09-4044
40-09-4044
40-09-4044
40-09-4044
40-09-4044
40-4044

- **Kit Includes**
- (1) 5/32"; (2) 3/16"; (2) 1/8"; (1) 1/4"



METAL

Shockwave Impact Duty™ Red Helix™ Titanium **Hex Drill Bits**

- Key Features They are engineered for use in impacts and Drill/ Drivers.
- Red Helix™ Drill bits features a QUADE EDGE™ Tip designed with four cutting edges that help decrease heat buildup and allow for faster drilling. These bits also feature an Enhanced Tapered Web, strengthening the bits' cores to increase flue durability, and a Variable Helix flute including
- aggreessive 35 degree Helix Angle which ends at 15 degrees. Designed to provide precision starts and prevent
- walking for fast, accurate holes in Wood, PVC and Mild Steel, Shockwave Red Helix™ Titantium Drill Bits provide up to 5X life vs. Black Oxide Drill Bits. Choose from single drill bit sizes ranging from 1/ 16" to 1/2" or from several drill bit sets.

1/4" HEX SHANK

1	1	Variable	Quad	1. 11
Part #	Diameter	Helix	Edge	Price
48-89-4601	1/16"			\$2.95
48-89-4602	5/64"	1	1	\$2.99
48-89-4603	3/32"	1 1	7	\$3.50
48-89-4604	7/64"			\$3.50
48-89-4605	1/8"	х		\$4.50
48-89-4606	9/64"	Х		\$2.75
48-89-4607	5/32"	x	· .	\$2.75
48-89-4608	11/64"	х		\$2.95
48-89-4609	3/16"	х	х	\$2.95
48-89-4610	13/64"	x	х	\$3.75
48-89-4611	7/32"	х	х	\$3.75
48-89-4612	15/64"	x	х	\$4.95
48-89-4613	1/4"	х	х	\$4.95
48-89-4614	17/64"	x	х	\$4.95
48-89-4615	9/32"	х	х	\$5.25
48-89-4616	19/64"	х	х	\$6.50
48-89-4617	5/16"	x	х	\$8.25
48-89-4618	21/64"	х	х	\$8.25
48-89-4619	11/32"	х	х	\$10.25
48-89-4620	23/64"	х	х	\$10.75
48-89-4621	3/8"	x	х	\$10.75
48-89-4622	25/64"	х	х	\$10.75
48-89-4623	13/32"	x	x	\$10.75
48-89-4624	27/64"	x	x	\$11.25
48-89-4625	7/16"	x	X	\$12.25
48-89-4626	29/64"	X	X	\$13.99
48-89-4627	15/32"	X	X	\$14.50
48-89-4628	31/64"	x	X	\$18.50
48-89-4629	1/2"	X	X	\$18.75
-0-02020		~	~	4 IOIIO



SHOCKWAVE Impact Duty[™] RED HELIX™ Titanium Drill Bit Set **10 Piece**

\$29.00 48-89-4633.....

- Key Features
 RED HELIX™ Technology combines QUAD EDGE™ tip, VARIABLE HELIX™ flute, and thicker tapered web
 QUAD EDGE Tip™ stays sharper longer
 VARIABLE HELIX™ flute designed for rapid chip removal
 Thicker tapered web design increases bit strength
 Titanium Coated for 5X Life vs. Black Oxide Drill Bits
 14/2" bet use with langet Driver and Drill Driver

- 1/4" hex shank for use with Impact Drivers and Drill Drivers
 Ideal for Metal, Wood, & Plastics
- Laser etched size for easy identification

60

- Customizable accessory case is designed for use in PACKOUT™ Kit Includes
- (2) 1/8"; (1) 9/64"; (1) 5/32"; (1) 11/64"; (1) 3/16"; (1) 7/32"; (1) 1/4"; (1) 5/16"; (1) 3/8"

TWIST RILL BITS





SHOCKWAVE Impact Duty™ RED HELIX™ Titanium Drill Bit Set -**15 Piece**

Key Features

- RED HELIX™ Technology combines QUAD EDGE™ tip, VARIABLE HELIX™ flute, and thicker tapered web
 QUAD EDGE Tip™ stays sharper longer
 VARIABLE HELIX™ flute designed for rapid chip removal
 Thicker tapered web design increases bit strength
 Titanium Coated for 5X Life vs. Black Oxide Drill Bits
 1/4" hex shank for use with Impact Drivers and Drill Drivers

- 1/4" hex shank for use with Impact Drivers and Drill Drivers
- · Ideal for Metal, Wood, & Plastics
- Laser etched size for easy identification Customizable accessory case is designed for use in PACKOUT™

Kit Includes

(2) 1/16"; (1) 5/64"; (1) 3/32"; (1) 7/64"; (2) 1/8"; (1) 9/64"; (1) 5/32"; (2) 3/16"; (1) 7/32"; (1) 1/4"; (1) 5/16" RED HELIX Drill Bit; (1) 3/8" RED HELIX Drill Bit

STEP DRILL BITS

Shockwave Impact Duty™ **Step Drill Bits**

Key Features

- Milwaukee's Shockwave Imput Duty™ Step Drill Bits are engineered to deliver the most durable
- and fastest impact step bit hole drilling solution. These step drill bits are made in the USA with global materials and give you best-in-class performance in impact drivers with the versibility to be used in drills.

- be used in drills. The 1/4⁺ hex shank has an optimized Shock Zone[™] body providing you with the industry's most durable shank, reducing early shank breaks. A Titanium Aluninum Nitride coating helps deliver you 5X longer life, while the step drill bit's Rapid Strike[™] Tip and dual spiral flute produce 2X faster holes holes
- The 1/8"-1/2" step bit features 13 steps with laser engraving for a clear stop on size identification.

STEP DRILL BITS

Part #	Size	of hole	Price
48-89-9241	#1 1/8" -1/2"	13	\$32.25
48-89-9242	#2 3/16" -1/2"	6	\$34.50
48-89-9243	#3 3/16" -3/4"	10	\$41.25
48-89-9244	#4 3/16" -7/8"	12	\$44.75
48-89-9248	#8 1/2" -1"	9	\$53.50
48-89-9249	#9 7/8" -1-1/8"	2	\$55.75



SHOCKWAVETM Impact Duty™ 3PC KIT (#1, #2, #4)

48-89-9254.....**\$108.75 Key Features**

- Optimized for Impact Drivers, Drill/Driver Compatible
- Titanium Aluminum Nitride (TiAIN) coating delivers 5x Longer Life than competitive Impact Step Bits
 The Rapid Strike Tip™ provides fast and accurate starts
- A dual spiral flute combined with the Rapid Strike Tip[™] delivers up to 2x faster holes than competitive Impact Step Bits The optimized SHOCKZONE™ reduces early shank breaks
- Made in the USA with global materials
 13 steps with laser engraving for clear stop on size identification



HAMMER ILL B



SHOCKWAVE Impact Duty™ **Carbide Hammer Drill Bit Set - 3 Piece** 48-20-9050.....**\$9.25**

Key Features

- Robust carbide for up to 9x life in concrete Precision ground carbide tip design for up to 4x faster speeds in concrete
- SHOCKWAVE Impact Duty™ engineered for
- hammer drills and impacts For use in concrete, brick, and block Sharpened carbide edges for faster starts and
- less bit walking Wide flute design for fast, efficient dust removal
- and more holes per charge 1/4" hex shank for added tool versatility
- Set includes (1) 5/32" x 4" x 6", (1) 3/16" x 4" x 6", (1) 1/4" x 4" x 6"



Carbide Hammer Drill Bits

Key Features

- Milwaukee Carbide Hammer Drill Bits use sharpened carbide, delivering up to 5X life in concrete and up to 2X faster drilling.
- Engineered with a precision ground tip, these bits will deliver faster starts and less walking in concrete, brick, block and masonry
- Wide flute design removes dust faster, reducing heat and delivering more holes per charge.
- The extended life of the Milwaukee Carbide Hammer Drill Bits provides the ideal solution in concrete and block for cordless and corded hammer drill/drivers

CARBIDE HAMMER DRILL BITS

		Usuable			
Part #	Diameter	Length	Length	Shank Type	Price
48-20-9000	1/8"	2"	3-1/2"	SHOCKWAVE Impact Duty	\$2.50
48-20-9001	5/32"	4"	6"	SHOCKWAVE Impact Duty	\$2.50
48-20-9005	3/16"	2"	4"	SHOCKWAVE Impact Duty	\$2.75
48-20-9006	3/16"	4"	6"	SHOCKWAVE Impact Duty	\$2.75
48-20-9010	1/4"	2"	4"	SHOCKWAVE Impact Duty	\$2.75
48-20-9011	1/4"	4"	6"	SHOCKWAVE Impact Duty	\$2.95
48-20-9012	1/4"	10"	12"	3-Flat	\$8.75
48-20-9016	5/16"	4"	6"	SHOCKWAVE Impact Duty	\$3.50
48-20-9021	3/8"	4"	6"	SHOCKWAVE Impact Duty	\$4.50
48-20-9022	3/8"	10"	12"	3-Flat	\$8.95
48-20-9030	1/2"	4"	6"	SHOCKWAVE Impact Duty	\$6.00
48-20-9031	1/2"	10"	12"	3-Flat	\$10.75



SHOCKWAVE **Impact Duty™ Carbide Hammer Drill Bit Set - 5 Piece**

- **Key Features** POWER TIP™ with dynamic cutting edges provides ultimate material disruption for increased productivity
- Robust carbide for up to 9x life in concrete Precision ground carbide tip design for up to 4x faster speeds in concrete
- Easier Drilling. Start to Finish. Chip Breaker disperses material load throughout tip for balanced drilling experience
- Sharpened carbide edges for faster starts and less
- SHOCKWAVE Impact Duty™ engineered for hammer drills and impacts
 Wide flute design for fast, efficient dust removal and
- more holes per charge For use in concrete, brick, and block

- '4''' Hex shank for added tool versatility Set includes (1) 5/32" x 4" x 6", (1) 3/16" x 4" x 6", (1) 1/4" x 4" x 6", (1) 5/16" x 4" x 6", (1) 3/8" x 4" x 6"

Carbide Hammer Drill Bit with POWER TIP™ 5/8" x 4" x 6"

3/4" x 4" x 6"

48-20-9045.....**\$12.75**

- **Key Features**
- POWER TIP™ with dynamic cutting edges provides ultimate material disruption for increased productivity Robust carbide for up to 9x life in concrete
- Precision ground carbide tip design for up to 4x faster speeds in concrete
- Easier Drilling. Start to Finish. Chip Breaker disperses material load throughout tip for balanced drilling experience
- Sharpened carbide edges for faster starts and less bit • 3-Flat Secure Grip ™ prevents bit from slipping in chuck
 • Wide flute design for fast, efficient dust removal and
- more holes per charge For use in concrete, brick, and block
- For use in hammer drill drivers
 Hammer drill bits available in diameters 1/8" to 1"



HAMMER RILL B TS



SHOCKWAVE Impact Duty™ **Carbide Hammer** Drill Bit Set - 7 Piece

48-20-9052.....**\$24.75 Key Features**

- POWER TIP™ with dynamic cutting edges provides ultimate material disruption for increased productivity
- Robust carbide for up to 9x life in concrete
 Precision ground carbide tip design for up to 4x
 faster speeds in concrete
 Conice fullions Other to Existent
- Easier Drilling. Start to Finish. Chip Breaker disperses material load throughout
- tip for balanced drilling experience Sharpened carbide edges for faster starts and
- less bit walking SHOCKWAVE Impact Duty™ engineered for hammer drills and impacts

- nammer drills and impacts Wide flute design for fast, efficient dust removal and more holes per charge For use in concrete, brick, and block ¼" Hex shank for added tool versatility Set includes (1) 5/32" x 4" x 6", (2) 3/16" x 4" x 6", (2) 1/4" x 4" x 6", (1) 5/16" x 4" x 6", (1) 3/8" x 4" x 6"



SHOCKWAVE Impact Duty™ **Carbide Hammer** Drill Bit Set - 7 Piece

48-20-9057.....**\$26.75 Key Features**

- POWER TIP[™] with dynamic cutting edges provides ultimate material disruption for increased productivity
- Robust carbide for up to 9x life in concrete
 Precision ground carbide tip design for up to 4x faster speeds in concrete
 Easier Drilling. Start to Finish.
 Chip Breaker disperses material load throughout the for belonged diffusion
- tip for balanced drilling experience Sharpened carbide edges for faster starts and
- less bit walking SHOCKWAVE Impact Duty™ engineered for
- hammer drills and impacts
- Wide flute design for fast, efficient dust removal and more holes per charge
- For use in concrete, brick, and block
 ¼" Hex shank for added tool versatility
 Set includes (1) 1/8" x 2" x 3-1/2", (1) 5/32" x 4" x 6", (1) 3/16" x 4" x 6", (1) 1/4" x 4" x 6", (1) 5/16" x 4" x 6", (1) 3/8" x 4" x 6", (1) 1/2" x 4" x 6"



SHIP AUGER BITS



Ship Auger Bits Key Features

- They drill through up to 2X the nails of competitive auger bits without needing resharpening.
- Drill into clean or nail-embedded wood with confidence when installing Romex wire, PEX water lines, rebar, bolts and rope in piers, playground equipment and landscaping.
- . The flutes are wider for maximum chip removal, even in deel holes.
- The polished and coated flute finish means chips won't stick to the bit, even when drilling in material that contains sap or glue.
 The through-center cutting design creates a more solid striking point against nails compared to the competitions' ahead-of-center and behind-
- center designs. The longer shaft length makes it easy to drill deeper or overhead without an extension.

SHIP AUGER BITS

Size	6" Length	Price	18" Length	Price
1/2"	10	14	48-13-5540	\$23.40
9/16"		5	48-13-5560	\$25.25
5/8"		1	48-13-5620	\$25.25
3/4"	48-13-0753	\$22.99		
7/8"	48-13-0873	\$24.99	43-13-5870	\$28.50
15/16"			48-13-5930	\$36.50
1"	48-13-1003	\$28.99	48-13-6000	\$33.50
1-1/8"	48-13-1123	\$37.75	48-13-6120	\$48.06
1-1/4"	48-13-1253	\$41.58	48-13-6250	\$55.25

Spur Auger Bit 6-1/2" Set -4 Piece 48-13-4000

\$42.75

Key Features

- · Double wing spurs: Allow for fast, clean
- Fast chip removal: Nonstick, polished and coated flutes eliminate costly cleaning time
- Impact-rated shank: Strong enough to use with an impact wrench
- Versatile: One line of Milwaukee® spur auger bits covers all applications and tools

Kit Includes (1) 1"; (1) 1/2"; (1) 3/4"; (1) 7/8"



Milwaukee



HOLE SAWS

Hole Dozer™ B-Metal Hole Saws

- **Key Features**
- Most Durable Hole Saw. Period.
 New 3.5 TPI Tooth Design

Milwaukee

- All Access Slots enhance user productivity by providing best access and leverage to remove material slugs
 Increased Pilot Visibility for Accurate Hole Saw Placement
- · Thermoset Coating reduces friction and drag, increasing overall speed and cordless efficiencies
 - Made in USA

OZER

For use in general purpose applications such as thick/thin metals, aluminum, drywall, plastics, wood, wood with nails
Plug Jack™, an all access slot design for fast plug removal
Rip Guard™, the strongest tooth form in the industry

Part #

49-56-0147

49-56-0158

49-56-0163

49-56-0173 49-56-0183

49-56-0193

49-56-0197

49-56-0213

49-56-0217

49-56-0223

49-56-0233

49-56-0237

49-56-0243

\$10.99

\$12.50

HOLE SAWS

Hanging

2-1/2"

2-5/8"

2-3/4"

3-1/4"

3-1/2"

3-5/8"

4-1/8"

4-1/4"

4-1/2"

4-3/4"

3"

4"

5"

Container

HOLE	SAWS	5
1	Hanging	7
Part #	Container	Pr
49-56-0012	5/8"	\$5
49-56-0023	3/4"	\$5
49-56-0032	7/8"	\$5
49-56-0043	1"	\$5
49-56-0052	1-5/8"	\$6
		1 -

	Hanging	· · · · · · · · · · · · · · · · · · ·
Part #	Container	Price
49-56-0012	5/8"	\$5.95
49-56-0023	3/4"	\$5.95
49-56-0032	7/8"	\$5.95
49-56-0043	1"	\$5.95
49-56-0052	1-5/8"	\$6.50
49-56-0062	1-1/4"	\$6.50
49-56-0072	1-3/8"	\$6.50
49-56-0082	1-1/2"	\$6.50
49-56-0092	1-5/8"	\$6.50
49-56-0102	1-3/4"	\$8.15
49-56-0112	1-7/8"	\$8.20
49-56-0117	2"	\$8.25
49-56-0127	2-1/8"	\$9.95
49-56-0132	2-1/4"	\$9.95

DIAMOND PREMIUM **CUP WHEELS**

Key Features

 Milwaukee® Diamond Cup Wheels are designed to the highest standards, using only quality diamonds. Available in 4", 5" and 7", Single-Row cup wheels are designed for fast removal, shaping and smoothing of

concrete, masonry and stone. Milwaukee® provides cup wheels in Single-Row Double-Row and Segmented-Turbo.

DIAMOND ULTRA SEGMENTED BLADES

Key Features

- Milwaukee® Diamond Ultra Segmented Blades are engineered with notch segments which provide up to 25% faster cutting in cured concrete,
- reinforced concrete, stone, paver, brick and block. The laser-welded saw blades provide maximum durability when wet or dry cutting rebar and other tough materials. Milwaukee® designed these Diamond Ultra Segmented Blades for use with their MX Fuel ™ 14" Cut-Off Saw and other hand-held cut-off saws to deliver the facter cutting cutting compared to other diamond blades on general
- deliver the fastest cutting compared to other diamond blades on general purpose concrete and masonry materials.



Price

\$10.75

\$10.75

\$10.75

\$10.95

\$10.95

\$10.95

\$10.95

\$16.05

\$17.05

\$22.05

\$31.50

\$34.75

\$38.50

49-93-7535 12" \$150.90 49-93-7540 14" \$150.90







4" Double-Row 49-93-7750 \$55.00

DIAMOND PREMIUM **CUTTING BLADES**

DIAMOND PREMIUM SEGMENTED **CUTTING BLADE**

Description Part # Price Arbor \$10.99 49-93-7000 7/8", 20mm, 5/8" 49-93-7005 4-1/2" \$12.50 7/8", 20mm, 5/8"

DIAMOND PREMIUM TURBO CUTTING BLADE **Price**

Part # Description Arbor 4" 49-93-8006 7/8", 20mm, 5/8" 49-93-8008 4-1/2" 7/8", 20mm, 5/8"

2492 N 200th Avenue • Barry, IL 62312 217-335-2236 Fax 217-210-4808

4" Single-Row

49-93-7700

\$44.99

64

1" SAE SOCKETS



SHOCKWAVE Impact Duty™ 1" Drive Deep 6 Point **SAE Sockets**

Key Features

- Optimized for use with 1" drive impact wrenches, and adapters Deep SAE Impact Socket

- Stamped and ink filled diameter markings for wear resistance
 6-Point design made with forged impact steel for durability in high torque applications backed by our Lifetime Guarantee
 Dual hole design and groove for easier attachment
- Non-slip hex geometry to prevent socket and fastener rounding
 Lifetime Guarantee covers impact sockets and extensions only
- Laser etched part number
 Meets ASME industry standards

6 PT DEEP SAE

Part #	Diameter	Price
49-66-6502	7/8"	\$16.90
49-66-6503	15/16"	\$18.40
49-66-6504	1"	\$21.25
49-66-6505	1-1/16"	\$26.50
49-66-6506	1-1/8"	\$25.95
49-66-6507	1-3/16"	\$25.75
49-66-6508	1-1/4"	\$25.75
49-66-6509	1-5/16"	\$25.75
49-66-6510	1-3/8"	\$25.75
49-66-6511	1-7/16"	\$26.50



6 PT DEEP SAE

Part #	Diameter	Price
49-66-6512	1-1/2"	\$26.50
49-66-6513	1-9/16"	\$26.50
49-66-6514	1-5/8"	\$26.50
49-66-6515	1-11/16"	\$26.50
49-66-6516	1-3/4"	\$28.75
49-66-6517	1-13/16"	\$30.50
49-66-6518	1-7/8"	\$32.95
49-66-6519	1-15/16"	\$33.95
49-66-6520	2"	\$37.95
49-66-6521	2-1/4"	\$37.95
1 11		







66

1" METRIC SOCKETS

SHOCKWAVE Impact Duty™ 1" Drive Standard 6 Point Socket

Key Features

- Optimized for use with 1" drive impact wrenches, and adapters
 Standard Metric Impact Socket
 Stamped and ink filled diameter markings for wear resistance
- O-Point design made with forged impact steel for durability in high torque applications backed by our Lifetime Guarantee
 Dual hole design and groove for easier attachment
 Non-slip hex geometry to prevent socket and fastener rounding

- Lifetime Guarantee covers impact sockets and extensions only
 Laser etched part number
 Meets ASME Industry Standards

6 PT 3	STAND	ARD	1	6 PT ST
MET	RIC	120		METR
Part #	Diameter	Price		Part # Dia
49-66-6592	27mm	\$20.75	27	49-66-6604 4
49-66-6593	28mm	\$21.75		49-66-6605 4
49-66-6594	29mm	\$21.75		49-66-6606 4
49-66-6595	30mm	\$21.75		49-66-6607 5
49-66-6596	31mm	\$21.75		49-66-6608 5
49-66-6597	32mm	\$21.75		49-66-6609 5
49-66-6598	33mm	\$21.75		49-66-6610 5
49-66-6599	34mm	\$21.75		49-66-6611 5
49-66-6600	35mm	\$22.50		49-66-6612 5
49-66-6601	36mm	\$22.50	Milwankee	49-66-6613 6
49-66-6602	38mm	\$22.50	49-66-6616	49-66-6614 6
49-66-6603	40mm	\$22.75	70	49-66-6615 6

FANDARD IC

Part #	Diameter	Price
49-66-6604	41mm	\$22.90
49-66-6605	42mm	\$25.50
49-66-6606	46mm	\$27.75
49-66-6607	50mm	\$32.50
49-66-6608	52mm	\$34.60
49-66-6609	54mm	\$35.60
49-66-6610	55mm	\$42.50
49-66-6611	56mm	\$42.50
49-66-6612	58mm	\$49.10
49-66-6613	60mm	\$53.30
49-66-6614	65mm	\$59.90
49-66-6615	67mm	\$65.25
49-66-6616	70mm	\$68.60

SHOCKWAVE Impact Duty™ 1" Drive Socket Accessories



³Ú' SAE SOCKETS



SHOCKWAVE Impact Duty™ 3/4" Drive SAE **6 Point Sockets**

- Key Features Optimized for use with 3/4" drive impact wrenches, and adapters
- Standard SAE Impact Socket Stamped and ink filled diameter markings for wear resistance
- Statinged and with forged impact steel for durability in high torque applications backed by our Lifetime Guarantee Dual hole design and groove for easier attachment Non-slip hex geometry to prevent socket and fastener rounding Lifetime Guarantee covers impact sockets and extensions only
- Laser etched part number
 Meets ASME Industry Standards





SHOCKWAVE Impact Duty™ 3/4" Drive SAE Standard Socket Set

49-66-7017......**\$109.50 Key Features**

- · Stamped and ink filled diameter markings for wear resistance
- 6-Point design made with forged impact steel for durability in high torque applications backed by our Lifetime Guarantee
- Dual hole design and groove for easier attachment Non-slip hex geometry to prevent socket and fastener
- Kit includes the following sizes: 1, 1-1/16, 1-1/8, 1-1/4, 1-5/16, 1-3/8, 1-7/16, 1-1/2
 Impact resistant case with nestability for easy stacking
- and storage

SHOCKWAVE Impact Duty™ 3/4" Drive SAE **Deep Socket Set**

- 49-66-7018.....**\$133.75 Kev Features**
- Stamped and ink filled diameter markings for wear
- 6-Point design made with forged impact steel for durability in high torque applications backed by our Lifetime Guarantee
- Dual hole design and groove for easier attachment Non-slip hex geometry to prevent socket and fastener
- rounding Kit includes the following sizes: 1, 1-1/16, 1-1/8, 1-1/4, 1-5/16, 1-3/8, 1-7/16, 1-1/2 Impact resistant case with nestability for easy stacking
- and storage

6 PT DEEP SAE

SAL		1
Part #	Diameter	Price
49-66-6332	9/16"	\$13.50
49-66-6333	5/8"	\$13.50
49-66-6334	11/16"	\$13.50
49-66-6335	3/4"	\$13.50
49-66-6336	13/16"	\$13.50
49-66-6337	7/8"	\$13.50
49-66-6338	15/16"	\$13.50
49-66-6339	1"	\$14.50
49-66-6340	1-1/16"	\$14.85
49-66-6341	1-1/8"	\$14.85
49-66-6342	1-3/16"	\$14.85
49-66-6343	1-1/4"	\$18.50
49-66-6344	1-5/16"	\$18.50
49-66-6345	1-3/8"	\$18.50
49-66-6346	1-7/16"	\$18.50
49-66-6347	1-1/2"	\$18.50
49-66-6348	1-9/16"	\$18.50
49-66-6349	1-5/8"	\$19.75
49-66-6350	1-11/16"	\$20.25
49-66-6351	1-3/4"	\$22.50
49-66-6352	1-13/16"	\$29.99
49-66-6353	1-7/8"	\$29.99
49-66-6354	1-15/16"	\$29.99
49-66-6355	2"	\$29.99



SHOCKWAVE Impact Duty™ 3/4" Drive Metric Standard Socket Set

49-66-7019.....**\$106.99 Key Features**

- Stamped and ink filled diameter markings for wear resistance
- 6-Point design made with forged impact steel for durability in high torque applications backed by our Lifetime Guarantee
- Dual hole design and groove for easier attachment
 Non-slip hex geometry to prevent socket and fastener
- rounding Kit includes the following sizes: 26, 27, 29, 30, 32, 35, 36 38
- · Impact resistant case with nestability for easy stacking and storage

2492 N 200th Avenue • Barry, IL 62312 217-335-2236 Fax 217-210-4808 67

Part #	Diameter	Price
49-66-6300	9/16"	\$13.50
49-66-6301	5/8"	\$13.50
49-66-6302	11/16"	\$13.50
49-66-6303	3/4"	\$13.50
49-66-6304	13/16"	\$13.50
49-66-6305	7/8"	\$13.50
49-66-6306	15/16"	\$13.50
49-66-6307	1"	\$13.50
49-66-6308	1-1/16"	\$13.50
49-66-6309	1-1/8"	\$13.50
49-66-6310	1-3/16"	\$13.50
49-66-6311	1-1/4"	\$13.50
49-66-6312	1-5/16"	\$13.50
49-66-6313	1-3/8"	\$13.50
49-66-6314	1-7/16"	\$13.50
49-66-6315	1-1/2"	\$13.50
49-66-6316	1-9/16"	\$17.95
49-66-6317	1-5/8"	\$17.95
49-66-6318	1-11/16"	\$21.05
49-66-6319	1-3/4"	\$21.05
49-66-6320	1-13/16"	\$23.50
49-66-6321	1-7/8"	\$24.85
49-66-6322	1-15/16"	\$25.40
49-66-6323	2"	\$27.05
	-	

6 PT STANDARD

SAE





³Ú' METRIC SOCKETS

RIC Diameter

17mm

19mm

20mm

21mm

22mm

23mm

24mm

25mm

26mm

27mm

28mm

29mm

30mm

31mm

32mm

33mm

34mm

35mm

36mm

37mm

38mm

39mm

40mm

41mm

42mm

43mm

44mm

45mm

46mm

47mm

48mm

49mm

50mm

3/4

49-66-6418

49-66-6419

49-66-6420

49-66-6421

49-66-6422

49-66-6423

49-66-6424

49-66-6425

3/4"

to 1/2"

Drive

Reducer

49-66-6728

\$15.75

Price

\$13.60

\$13.60

\$13.60

\$13.60

\$13.60

\$13.60

\$13.95

\$14.05

\$15.50

\$15.50

\$16.00

\$16.00

\$19.75

\$19.75

\$20.25

\$20.25

\$20.25

\$20.25

\$20.25

\$20.25

\$21.60

\$21.60

\$22.60

\$22.60

\$22.60

\$24.50

\$24.50

\$24.50

\$25.75

\$25.75

\$25.75

\$25.75

\$25.75

3/4"

Drive

Joint

49-66-6730

\$30.48

niversal

SHOCKWAVE Impact Duty™ 3/4" Drive 6 Point Socket

Key Features

7" 3/4"

Drive

Extension

49-66-6710

\$19.40

3/4

4

3/4

10

- Optimized for use with 3/4" drive impact wrenches, and adapters
- Standard Metric Impact Socket Stamped and ink filled diameter markings for wear resistance
- 6-Point design made with forged impact steel for durability in high torque applications backed by our Lifetime Guarantee Dual hole design and groove for easier attachment Non-slip hex geometry to prevent socket and fastener rounding
- - Lifetime Guarantee covers impact sockets and extensions only
 - Laser etched part number
 Meets ASME Industry Standards

1 1 1 1 1 1	6 PT	DEEP
	MET	
	Part #	Diamete
//	49-66-6393	17mm
	49-66-6394	19mm
	49-66-6395	20mm
17 60	49-66-6396	21mm
	49-66-6397	22mm
	49-66-6398	23mm
	49-66-6399	24mm
V V V V	49-66-6400	25mm
	49-66-6401	26mm
	49-66-6402	27mm
	49-66-6403	28mm
	49-66-6404	29mm
	49-66-6405	30mm
/	49-66-6406	31mm
Miduanke	49-66-6407	32mm
Milusunker 49-66-6425	49-66-6408	33mm
⁴⁹⁻⁶⁶⁻⁶³⁹³ 50	49-66-6409	34mm
	49-66-6410	35mm
	49-66-6411	36mm
	49-66-6412	37mm
SHOCKWAVE Impact Duty [™]	49-66-6413	38mm
3/4" Drive Socket	49-66-6414	39mm
	49-66-6415	40mm
Accessories	49-66-6416	41mm
A A A A A	49-66-6417	42mm

10" 3/4"

Drive

Extension

49-66-6711

\$22.40

3/4

6 PT STANDARD METRIC

Part #	Diameter	Price
49-66-6356	17mm	\$12.85
49-66-6357	19mm	\$12.85
49-66-6358	20mm	\$12.85
49-66-6359	21mm	\$12.85
49-66-6360	22mm	\$12.85
49-66-6361	23mm	\$12.85
49-66-6362	24mm	\$12.85
49-66-6363	25mm	\$12.85
49-66-6364	26mm	\$12.85
49-66-6365	27mm	\$12.85
49-66-6366	28mm	\$12.85
49-66-6367	29mm	\$12.85
49-66-6368	30mm	\$13.85
49-66-6369	31mm	\$13.85
49-66-6370	32mm	\$14.50
49-66-6371	33mm	\$14.50
49-66-6372	34mm	\$14.50
49-66-6373	35mm	\$14.50
49-66-6374	36mm	\$14.50
49-66-6375	37mm	\$14.50
49-66-6376	38mm	\$14.85
49-66-6377	39mm	\$17.40
49-66-6378	40mm	\$18.80
49-66-6379	41mm	\$21.30
49-66-6380	42mm	\$22.45
49-66-6381	43mm	\$23.75
49-66-6382	44mm	\$25.50
49-66-6383	45mm	\$25.50
49-66-6384	46mm	\$25.50
49-66-6385	47mm	\$25.50
49-66-6386	48mm	\$28.10
49-66-6387	49mm	\$28.10
49-66-6388	50mm	\$31.20
49-66-6392	60mm	\$31.20
VV		P

4" 3/4" Drive Extension 49-66-6709 \$18.50

68

'Ú' METRIC SOCKETS



6 PT DEEP

SHOCKWAVE Impact Duty™ 1/2" Drive 6 Point Socket

Key Features

- Optimized for use with 1/2" drive impact wrenches, drivers, ratchets, and adapters stamped and ink filled diameter markings for wear resistance
- Standard SAE Impact Socket
- Dual hole design made with forged impact steel for durability in high torque applications backed by our Lifetime Guarantee Dual hole design and groove for easier attachment
- Non-slip hex geometry to prevent socket and fastener rounding Lifetime Guarantee covers impact sockets and extensions only
- Laser etched part number
 Meets ASME Industry Standards

6 PT STANDARD METDIC

MET	RIC	1. 1.				MET	RIC		
Part #	Diameter	Price	V			Part #	Diameter	Price	2
49-66-6240	8mm	\$4.95				49-66-6269	8mm	\$5.40	
49-66-6241	9mm	\$4.95	1			49-66-6270	9mm	\$5.40	
49-66-6242	10mm	\$4.95				49-66-6271	10mm	\$5.40	
49-66-6243	11mm	\$4.95	- 4	8		49-66-6272	11mm	\$5.40	
49-66-6244	12mm	\$4.95		U	36	49-66-6273	12mm	\$5.40	
49-66-6245	13mm	\$4.95			00	49-66-6274	13mm	\$5.40	
49-66-6246	14mm	\$4.95				49-66-6275	14mm	\$5.40	
49-66-6247	15mm	\$4.95	P	P D		49-66-6276	15mm	\$5.40	
49-66-6248	16mm	\$4.95				49-66-6277	16mm	\$5.40	
49-66-6249	17mm	\$4.95				49-66-6278	17mm	\$5.75	
49-66-6250	18mm	\$4.95				49-66-6279	18mm	\$6.50	
49-66-6251	19mm	\$4.95	17			49-66-6280	19mm	\$6.50	
49-66-6252	20mm	\$6.75	- × 1			49-66-6281	20mm	\$6.50	
49-66-6253	21mm	\$6.75	S. 1			49-66-6282	21mm	\$6.50	
49-66-6254	22mm	\$6.75	~		en en set	49-66-6283	22mm	\$6.50	
49-66-6255	23mm	\$6.75	1.5		Milwaukee	49-66-6284	23mm	\$6.50	
49-66-6256	24mm	\$7.50	~ ~ ~		49-66-6297	49-66-6285	24mm	\$7.00	1
49-66-6257	25mm	\$7.50		Milanukre	36	49-66-6286	25mm	\$8.50	
49-66-6258	26mm	\$7.50	~	Milannike 9-66-6269	00	49-66-6287	26mm	\$9.99	
49-66-6259	27mm	\$8.70		8	- 11 A	49-66-6288	27mm	\$9.99	
49-66-6260	28mm	\$8.70				49-66-6289	28mm	\$9.99	1
49-66-6261	29mm	\$9.50				49-66-6290	29mm	\$12.75	
49-66-6262	30mm	\$11.50	N	V.V	N N	49-66-6291	30mm	\$13.99	
49-66-6263	31mm	\$11.50	SHOC	KWAVE I	mpact Duty	TM 49-66-6292	31mm	\$13.99	
49-66-6264	32mm	\$11.50	2/011 D	Seelse	4 Accessory	49-66-6293	32mm	\$13.99	1
49-66-6265	33mm	\$11.50	3/0" DI	ive Socke	t Accessor	49-66-6294	33mm	\$13.99	
49-66-6266	34mm	\$12.75	1	VV		49-66-6295	34mm	\$13.99	
49-66-6268	35mm	\$12.75				49-66-6296	35mm	\$13.99	
49-66-6269	36mm	\$12.75	V	VOV	- A	49-66-6297	36mm	\$13.99	2
	2	1	20	1/2→3/8 _{Dig}	1/2→3/4 ™	22	1/2" I Unive		
		6	" 1/2"			Milanuke 49-66-6727	Jo		
	3" 1/2"	377	Drive				49-66-		
49-66-61	Drive		tension	1/2" to	1/2" to	1/2	\$13	.50	5
	tension		9-66-6707	3/8"	3/4"			10 1	
76 ma	49-66-6706		515.50					× ×	
	\$7.75	4	, 10100	Drive	Drive				-
	1 1	1 V	~~~~	Reducer	Adapter	North March		×	-
1/2 DR	1 1	1/2	01	49-66-6725 \$6.60	49-66-6726 \$11.50	1/2" Driv 49-66-6	e Sock 736 \$13.5		
				+					



'Ú' SAE SOCKETS

SHOCKWAVE Impact Duty™ 1/2" Drive Standard 6 Point Socket

Key Features

- Optimized for use with 1/2" drive impact wrenches, drivers, ratchets, and adapters
- Stamped and link filled diameter markings for wear resistance 6-Point design made with forged impact steel for durability in high torque applications backed by our
 - Lifetime Guarantee

 - Standard SAE Impact Socket
 Dual hole design and groove for easier attachment
 - · Non-slip hex geometry to prevent socket and fastener rounding Lifetime Guarantee covers impact sockets and extensions only

 - Laser etched part number
 Meets ASME Industry Standards





SHOCKWAVE Impact Dutv[™] 1/2" Drive SAE Standard 6 Point Socket Set

49-66-7010.....\$64.50 **Key Features** Stamped and ink filled diameter markings for wear

- resistance 6-Point design made with forged impact steel for
- durability in high torque applications backed by our Lifetime Guarantee
- Dual hole design and groove for easier attachment Non-slip hex geometry to prevent socket and fastener
- rounding Kit includes the following sizes: 3/8, 7/16, 1/2, 9/16, 5/8, 11/16, 3/4, 13/16, 7/8, 15/16, 1, 1-1/16 Impact resistant case with nestability for easy stacking
- and storage

/8	1 %/16	
Í		
	Minaulas 49-06-0520	2
3/8	1 9/16	



SHOCKWAVE Impact Duty™ 1/2" Drive SAE **Deep 6 Point Socket** Set

49-66-7011......**\$79.00 Key Features**

- · Stamped and ink filled diameter markings for wear resistance
- 6-Point design made with forged impact steel for durability in high torque applications backed by our Lifetime Guarantee
- Dual hole design and groove for easier attachment Non-slip hex geometry to prevent socket and fastener
- Kit includes the following sizes: 3/8, 7/16, 1/2, 9/16, 5/8, 11/16, 3/4, 13/16, 7/8, 15/16, 1, 1-1/16
- · Impact resistant case with nestability for easy stacking and storage

- N -	1	1 1
6 PT	DEEP	1 .
SAE		- P
Part #	Diameter	Price
49-66-6220	3/8"	\$5.15
49-66-6221	7/16"	\$5.25
49-66-6222	1/2"	\$5.40
49-66-6223	9/16"	\$5.40
49-66-6224	5/8"	\$5.40
49-66-6225	11/16"	\$5.40
49-66-6226	3/4"	\$7.25
49-66-6227	13/16"	\$7.25
49-66-6228	7/8"	\$7.95
49-66-6229	15/16"	\$7.95
49-66-6230	1"	\$7.95
49-66-6231	1-1/16"	\$7.95
49-66-6232	1-1/8"	\$7.95
49-66-6233	1-3/16"	\$10.20
49-66-6234	1-1/4"	\$12.60
49-66-6235	1-5/16"	\$12.60
49-66-6236	1-3/8"	\$12.60
49-66-6237	1-7/16"	\$13.50
49-66-6238	1-1/2"	\$20.60
49-66-6239	1-9/16"	\$21.95



SHOCKWAVE Impact Duty™ 1/2" Drive SAE Deep 6 Point Socket Set 49-66-7012......\$155.00

Key Features

- Stamped and ink filled diameter markings for wear resistance
- 6-Point design made with forged impact steel for durability in high torque applications backed by our Lifetime Guarantee
- Dual hole design and groove for easier attachment
- · Non-slip hex geometry to prevent socket and fastener
- Kit includes 19 Deep SAE Sockets. The following sizes are included: 3/8, 7/16, 1/2, 9/16, 5/8, 11/16, 3/4, 13/16, 7/ 8, 15/16, 1, 1-1/16, 1-1/8, 1-3/16, 1-1/4, 1-5/16, 1-3/8, 1-7/
- · Impact resistant case with nestability for easy stacking and storage

70 2492 N 200th Avenue • Barry, IL 62312 | 217-335-2236 | Fax 217-210-4808

6 PT STANDARD SAE

'Ú' METRIC SOCKETS





SHOCKWAVE Impact Duty™ 1/2" Drive **Metric Standard 6 Point Socket Set**

Key Features

- · Stamped and ink filled diameter markings for wear resistance
- 6-Point design made with forged impact steel for durability in high torque applications backed by our Lifetime Guarantee
- Dual hole design and groove for easier attachment Non-slip hex geometry to prevent socket and fastener
- rounding Kit includes the following sizes: 10, 11, 12, 13, 14, 15, 16, 17, 18, 19, 21, 22, 26, 27
- Impact resistant case with nestability for easy stacking and storage



SHOCKWAVE Impact Duty™ 1/2" Drive **Metric Deep 6 Point** Socket Set

\$89.00 49-66-7014..... **Key Features**

- Stamped and ink filled diameter markings for wear resistance
- 6-Point design made with forged impact steel for durability in high torque applications backed by our Lifetime Guarantee
- Dual hole design and groove for easier attachment Non-slip hex geometry to prevent socket and fastener rounding
- Kit includes the following sizes: 10, 11, 12, 13, 14, 15, 16, 17, 18, 19, 21, 22, 26, 27 Impact resistant case with nestability for easy stacking
- and storage



SHOCKWAVE Impact Duty[™] 1/2" Drive Metric Deep 6 Point Socket Set

49-66-7015.....**\$199.00**

- **Key Features** Stamped and ink filled diameter markings for wear resistance
- 6-Point design made with forged impact steel for durability in high torgue applications backed by our Lifetime Guarantee
- Dual hole design and groove for easier attachment Non-slip hex geometry to prevent socket and fastener
- Kit includes the following sizes: 8, 9, 10, 11, 12, 13, 14, 15, 16, 17, 18, 19, 20, 21, 22, 23, 24, 25, 26, 27, 28, 29, 30, 31, 32, 33, 34, 35, 36
- Impact resistant case with nestability for easy stacking and storage



SHOCKWAVE Impact Duty[™] 1/2" Drive SAE & Metric Deep 6 Point Socket Set

49-66-7016.....\$**199.00**

- **Key Features**
- Stamped and ink filled diameter markings for wear resistance
- 6-Point design made with forged impact steel for durability in high torque applications backed by our Lifetime Guarantee
- Dual hole design and groove for easier attachment
 Non-slip hex geometry to prevent socket and fastener rounding
- Kit includes 28 Deep SAE and Metric Sockets and 1 Extension. The following sizes are included: 7/16, 1/2, 9/ 16, 5/8, 11/16, 3/4, 13/16, 7/8, 15/16, 1, 1-1/16, 1-4/8, 1-3/16, 1-1/4, 10, 11, 12, 13, 14, 15, 16, 17, 18, 19, 21, 22, 26, 27, and (1) 3" Extension
- · Impact resistant case with nestability for easy stacking and storage



SHOCKWAVE Impact Duty™ 1/2" Drive SAE **Deep 6 Point Socket** Set

\$59.95 49-66-7022..... **Key Features**

- Stamped and ink filled diameter markings for wear resistance
- 6-Point design made with forged impact steel for durability in high torque applications backed by our Lifetime Guarantee
- Dual hole design and groove for easier attachment Non-slip hex geometry to prevent socket and fastener rounding
- Kti includes 9 Deep SAE Sockets. The following sizes are included: 1/2, 9/16, 5/8, 11/16, 3/4, 13/16, 7/8, 15/ 16.1
- · Interchangeable clips for rail customization



SHOCKWAVE Impact Duty™ 1/2" Drive Metric Deep 6 Point Socket Set

49-66-7025.....**\$20.50 Key Features**

- Stamped and ink filled diameter markings for wear resistance
- 6-Point design made with forged impact steel for durability in high torque applications backed by our Lifetime Guarantee
- Dual hole design and groove for easier attachment Non-slip hex geometry to prevent socket and fastener
- Kit includes 3 Deep Metric Sockets. The following sizes are included: 17, 19, 21
- Meets ASME Industry Standards
- 71 2492 N 200th Avenue • Barry, IL 62312 | 217-335-2236 | Fax 217-210-4808



³Ú' SAE SOCKETS

SHOCKWAVE Impact Duty™ 3/8" Drive 6 Point Sockets

12 PC./F

Key Features

- Optimized for use with 3/4" drive impact wrenches, and adapters Stamped and ink filled diameter markings for wear resistance 6-Point design made with forged impact steel for durability in high torque applications backed by our
 - Lifetime Guarantee Dual hole design and groove for easier attachment

 - Non-slip hex geometry to prevent socket and fastener rounding
 Lifetime Guarantee covers impact sockets and extensions only

 - Laser etched part number
 Meets ASME Industry Standards



	<u>6 PT I</u>	DEEP	12
	SAE		1
L.	Part #	Diameter	Price
	49-66-6115	1/4"	\$5.50
Ļ	49-66-6116	9/32"	\$5.50
	49-66-6117	5/16"	\$5.50
ľ	49-66-6118	11/32"	\$5.75
	49-66-6119	3/8"	\$5.75
ú	49-66-6120	7/16"	\$5.75
	49-66-6121	1/2"	\$5.75
	49-66-6122	9/16"	\$5.75
1	49-66-6123	5/8"	\$6.50
Ĺ	49-66-6124	11/16"	\$6.50
	49-66-6125	3/4"	\$6.75
	49-66-6126	13/16"	\$6.99
	49-66-6127	7/8"	\$6.99
	49-66-6128	15/16"	\$10.75
1	49-66-6129	1"	\$11.50



SHOCKWAVE Impact Duty™ 3/8" **Drive SAE Deep 6** Point Socket Set \$65.00

49-66-7006..... **Key Features**

- Stamped and ink filled diameter markings for wear resistance
- 6-Point design made with forged impact steel for durability in high torque applications backed by our Lifetime Guarantee
- Dual hole design and groove for easier attachment
- Non-slip hex geometry to prevent socket and
- Kti includes 12 Deep SAE Sockets. The following sizes are included: 5/16, 3/8, 7/16, 1/ 2, 9/16, 5/8, 11/16, 3/4, 13/16, 7/8, 15/16, 1
- Impact resistant case with nestability for easy stacking and storage

6 PT STANDARD SAE

Part #	Diameter	Price
49-66-6100	1/4"	\$4.50
49-66-6101	9/32"	\$4.50
49-66-6102	5/16"	\$4.50
49-66-6103	11/32"	\$4.50
49-66-6104	3/8"	\$4.50
49-66-6105	7/16"	\$4.50
49-66-6106	1/2"	\$4.60
49-66-6107	9/16"	\$4.60
49-66-6108	5/8"	\$4.60
49-66-6109	11/16"	\$4.60
49-66-6110	3/4"	\$5.50
49-66-6111	13/16"	\$5.95
49-66-6112	7/8"	\$5.95
49-66-6113	15/16"	\$6.50
49-66-6114	1"	\$6.95



SHOCKWAVE Impact Duty™ 3/8" Drive SAE & Metric Deep 6 Point Socket Set

49-66-7009.....

Key Features Stamped and ink filled diameter markings for wear resistance

\$129.00

- 6-Point design made with forged impact steel for durability in high torque applications backed by our Lifetime Guarantee
- Dual hole design and groove for easier attachment Non-slip hex geometry to prevent socket and fastener rounding
- Kit includes 40 Standard and Deep Metric and SAE Sockets and 3 Accessories. The following sizes are included in Standard and Deep: 5/16, 3/8, 7/16, 1/2, 9/16, 5/8, 11/16, 3/4, 8, 9, 10, 11, 12, 13, 14, 15, 16, 17, 18, 19, and (1) 3" Extension, (1) Universal Joint, and (1) 3/8" Adapter
- Impact resistant case with nestability for easy stacking and storage

49-66-7005.....**\$54.95**

Milwaukee

Stamped and ink filled diameter markings for

Impact Duty™ 3/8"

- 6-Point design made with forged impact steel for durability in high torque applications backed by our Lifetime Guarantee
- Non-slip hex geometry to prevent socket and fastener rounding Kit includes 12 Standard SAE Sockets. The
- following sizes are included: 5/16, 3/8, 7/16, 1/2, 9/16, 5/8, 11/16, 3/4, 13/16, 7/8, 15/16, 1 Impact resistant case with nestability for easy
- stacking and storage

72



Drive SAE Standard 6 Point Socket Set

SHOCKWAVE

BOLDEST, LONGEST LASTING IN 24 IN 7/8 IN 1

1 AN ANS 172 ANS AN

SHOCKWAVE

3/8" DRIVE

Key Features

wear resistance

•	Dual hole design and groove for easier
	attachment
	Market all a later and a state of

³Ú' METRIC SOCKETS



SHOCKWAVE Impact Duty™ 3/8" Drive 6 Point Sock

Key Features

- Optimized for use with 3/8" drive impact wrenches, drivers, ratchets, and adapters
 Stamped and ink filled diameter markings for wear resistance
 6-Point design made with forged impact steel for durability in high torque applications backed by our Lifetime Guarantee
 Standard Metric Impact Socket
 Dual hole design and groove for easier attachment
 Non slip hav goowstar to resivent cocket and factorer rounding

- Non-slip hex geometry to prevent socket and fastener rounding
 Lifetime Guarantee covers impact sockets and extensions only
- Laser etched part number
 Meets ASME Industry Standards

6 PT	STAND	ARD
MET	RIC	P
Dout #	Diameter	Drie

Diameter	Price
6mm	\$4.25
7mm	\$4.25
8mm	\$4.25
9mm	\$4.25
10mm	\$4.25
11mm	\$4.25
12mm	\$4.50
13mm	\$4.50
14mm	\$4.50
15mm	\$4.50
16mm	\$4.50
17mm	\$4.50
18mm	\$4.95
19mm	\$4.95
20mm	\$4.95
21mm	\$4.95
22mm	\$5.50
23mm	\$5.99
24mm	\$5,99
	6mm 7mm 8mm 9mm 10mm 11mm 12mm 13mm 13mm 14mm 15mm 16mm 15mm 16mm 17mm 20mm 21mm 22mm 23mm

		1
6	24	i.
		4
		4
Milwankre	Milwaukee 49-66-6165 24	4
⁴⁹⁻⁶⁶⁻⁶¹⁴⁸		0

6 PT I	DEEP	1
MET	RIC	
Part #	Diameter	Price
49-66-6148	6mm	\$4.99
49-66-6149	7mm	\$4.99
49-66-6150	8mm	\$5.25
49-66-6151	9mm	\$5.25
49-66-6152	10mm	\$5.25
49-66-6153	11mm	\$5.25
49-66-6154	12mm	\$5.25
49-66-6155	13mm	\$5.25
49-66-6156	14mm	\$5.25
49-66-6157	15mm	\$5.25
49-66-6158	16mm	\$5.99
49-66-6159	17mm	\$5.99
49-66-6160	18mm	\$6.50
49-66-6161	19mm	\$6.50
49-66-6738	20mm	\$7.75
49-66-6162	21mm	\$7.75
49-66-6163	22mm	\$7.95
49-66-6164	23mm	\$7.95

24mm

49-66-6165

\$8.25

SHOCKWAVE Impact Duty™ 3/8" Drive Socket Accessories **3 Piece** 3/8" Drive Extension Set Milwanke (3", 6", 10") 49-66-6714 49-66-6724 3/8→1/4 3/8→1/2 3/8 \$32.50 3/8" to 3/8" Drive 3/8" to 1/2" 10" 3/8" **6" 3/8"** 1/4" Drive Universal Drive Drive Drive -Reducer Joint Adapter Extension Extension 49-66-6722 49-66-6724 49-66-6723 \$8.25 49-66-6704 49-66-6705 \$5.99 \$9.50 \$7.99 \$22.75 3/8" Drive Socket Rail 49-66-6735 \$13.50

2492 N 200th Avenue • Barry, IL 62312 | 217-335-2236 | Fax 217-210-4808



³Ú' SAE SOCKETS



3PC SHOCKWAVE Impact Duty™ 3/8" **Drive SAE Deep 6** Point Socket Set

Includes

- (1) 9/16" SHOCKWAVE Impact Socket (1) 3/8" Socket Adapter
- (1) 1/2" SHOCKWAVE Impact Socket



SHOCKWAVE Impact Duty™ 3/8" Drive Metric Deep 6 Point Socket Set

\$40.90 49-66-7021.....

Key Features

- Stamped and ink filled diameter markings for wear resistance
- 6-Point design made with forged impact steel for durability in high torque applications backed by our
- Lifetime Guarantee Dual hole design and groove for easier attachment
 Non-slip hex geometry to prevent socket and fastener
- rounding Lifetime Guarantee covers impact sockets and
- extensions only Kit includes 7 Deep Metric Sockets and 1 Socket
- Adapter. The following sizes are included: 10, 13, 14 15, 17, 19, 21, 3/8" Socket Adapter Interchangeable clips for rail customization



8PC SHOCKWAVE Impact Duty[™] 3/8" **Drive SAE Deep 6 Point** Socket Set

\$42.95 49-66-7024.....

- **Key Features** Stamped and ink filled diameter markings for wear
- resistance 6-Point design made with forged impact steel for durability in high torque applications backed by our
- Lifetime Guarantee Dual hole design and groove for easier attachment
- · Non-slip hex geometry to prevent socket and fastener rounding • Lifetime Guarantee covers impact sockets and
- extensions only Laser etched part number
- Optimized for use with 1/2" drive impact wrenches,
- drivers, ratchets, and adapters Kit includes 7 Deep SAE Sockets and 1 Socket Adapter. The following sizes are included: 5/16, 3/8, 7/16, 1/2, 9/ 16, 5/8, 3/4, 3/8" Socket Adapter
- Interchangeable clips for rail customization



SHOCKWAVE Impact Duty™ 3/8" Drive Metric Standard 6 **Point Socket Set** 49-66-7007.....**\$44.90**

- **Key Features**
- · Stamped and ink filled diameter markings for wear resistance 6-Point design made with forged impact steel for durability in high torque applications backed by our Lifetime Guarantee
 Dual hole design and groove for easier attachment

- · Non-slip hex geometry to prevent socket and fastener rounding
- Lifetime Guarantee covers impact sockets and extensions only
- Laser etched part number Optimized for use with 3/8" drive impact wrenches, drivers, ratchets, and adapters
- Kit includes 14 Standard Metric Sockets. The following sizes are included: 7, 8, 9, 10, 11, 12, 13, 14, 15, 16, 17, 18, 19, 21 Interchangeable clips for rail customization



SHOCKWAVE Impact Duty™ 3/8" Drive Metric Deep 6 Point Socket Set

49-66-7008.....**\$57.25**

Key Features

- Stamped and ink filled diameter markings for wear resistance
 6-Point design made with forged impact steel for durability in high torque applications backed by our Lifetime Guarantee
 Dual hole design and groove for easier attachment
- Non-slip hex geometry to prevent socket and fastener rounding
 Lifetime Guarantee covers impact sockets and extensions only
- Laser etched part number
 Optimized for use with 1/2" drive impact wrenches, drivers, ratchets, and
- adapters
- Kit includes 14 Deep Metric Sockets. The following sizes are included: 7, 8, 9, 10, 11, 12, 13, 14, 15, 16, 17, 18, 19, 21 Interchangeable clips for rail customization

'Ú' SAE SOCKETS



3" 1/4"

Drive

xtension

49-66-6700

\$5.20

10" 1/4"

Drive

Mile

1/2

14

1/4

SHOCKWAVE Impact Duty™ SOCKETS

Overview

Shockwave Impact Duty™ Sockets feature the boldest, longest lasting markings and high-strength forged steel for extreme impact durability. The stamped and ink-filled size marking enables you to select the right socket every time throughout the life of the socket. Shockwave Impact Duty™ Sockets are engineers with high-strength forged steel for optimized performance in heavy duty applications. The non-slip hex geometry prevents fastener rounding and our dual hole design and ring groove allows fore easy socket attachement and removal. All Shockwave Impact Duty™ Sockets are backed by our Lifetime Guarantee and meet the ASME industry standards.



SHOCKWAVE Impact Duty[™] SAE **Standard 6 Point Socket Set** 49-66-7000.....\$25.50

- **Key Features**
- Stamped and ink filled diameter markings for wear resistance
 6-Point design made with forged impact steel for durability in high torque applications backed by our Lifetime Guarantee
- Dual hole design and groove for easier attachment
 Non-slip hex geometry to prevent socket and fastener rounding

- Lifetime Guarantee covers impact sockets and extensions only
 Laser etched part number
 Optimized for use with 1/4" drive impact wrenches, drivers, ratchets, and adapters
- Kit includes 10 Standard SAE Sockets. The following sizes are included: 3/16", 7/32", 1/ 4", 9/32", 5/16", 11/32", 3/8", 7/16", 1/2", 9/16" Interchangeable clips for rail customization

SHOCKWAVE Impact Duty[™] 1/4" Drive Socket Accessories



2492 N 200th Avenue • Barry, IL 62312 217-335-2236 Fax 217-210-4808



'Ú' SAE SOCKETS



SHOCKWAVE Impact Duty™ **SAE Deep 6 Point Socket Set**

Key Features

- Stamped and ink filled diameter markings for wear resistance 6-Point design made with forged impact steel for durability in high torque applications backed by our Lifetime Guarantee
- Dual hole design and groove for easier attachment
- Non-slip hex geometry to prevent socket and fastener rounding
 Lifetime Guarantee covers impact sockets and extensions only
- · Laser etched part number
- Optimized for use with 1/4" drive impact wrenches, drivers, ratchets, and adapters
- Kit includes 10 Deep SAE Sockets. The following sizes are included: 3/ 16", 7/32", 1/4", 9/32", 5/16", 11/32", 3/8", 7/16", 1/2", 9/16"
 Interchangeable clips for rail customization





SHOCKWAVE Impact Duty™ Metric Standard 6 Point Socket Set

Key Features

- Stamped and ink filled diameter markings for wear resistance 6-Point design made with forged impact steel for durability in high torque applications backed by our Lifetime Guarantee Dual hole design and groups for positive the
- Dual hole design and groove for easier attachment Non-slip hex geometry to prevent socket and fastener rounding Lifetime Guarantee covers impact sockets and extensions only
- Laser etched part number Optimized for use with 1/4" drive impact wrenches, drivers, ratchets, and adapters
- Kit includes 14 Standard Metric Sockets. The following sizes are included: 4, 4.5, 5, 6, 7, 8, 9, 10, 11, 12, 13, 14, 15 Interchangeable clips for rail customization



SHOCKWAVE Impact Duty™ **Metric Deep 6 Point Socket** Set

49-66-7003......**\$37.00**

Key Features

- Stamped and ink filled diameter markings for wear resistance
 6-Point design made with forged impact steel for durability in high torque
 applications backed by our Lifetime Guarantee
 Dual hole design and groove for easier attachment
 Non-slip hex geometry to prevent socket and fastener rounding
 Lifetime Guarantee covers impact sockets and extensions only

- Lifetime Guarantee covers impact sockets and extensions only
- Laser etched part number Optimized for use with 1/4" drive impact wrenches, drivers, ratchets, and adapters
- Kit includes 14 Deep Metric Sockets. The following sizes are included: 4, 4.5, 5, 6, 7, 8, 9, 10, 11, 12, 13, 14, 15
- · Interchangeable clips for rail customization

2492 N 200th Avenue • Barry, IL 62312 | 217-335-2236 | Fax 217-210-4808

CHROME SOCKETS



MOST VERSATILE SOCKETS, ANTI-ROLL, WRENCH READY.



FOUR FLAT sides

1/2" Drive 5" Extension 43-24-9104

- For better access in tight
- Textured surface for grip and control while using. Chrome finish to resist rust and corrosion

- Lifetime Guarentee
 Forged Strength
 Chrome Plated Durability
- Rust Protection
 Corrosion resistant

\$5.85

\$7.00

\$7.00

\$7.00

\$7.00

\$7.00

\$7.00

\$7.00

\$7.00

\$7.00

\$7.00

\$7.25

\$7.25

\$7.25

-	3
Milwaukee	3 6 F K ·F·······························
Indus	• F0 • W • Sti • C
	•6 •Li Pa
	45
F 12 3	45
The A	45
	45

3/8" Drive Metric 6-Point Socket with FOUR FLAT[™] Sides

Key Features

- FOUR FLAT™ Sides deter rolling Wrench-ready FOUR FLAT™ sides Stamped Sizes for Better Visibility
- Chrome Finish
- Optimized Geometry to prevent rounding 6 Point Socket
- · Lifetime Guarantee Part #

45-34-9085	15MM Standard
45-34-9086	16MM Standard
45-34-9087	17MM Standard
45-34-9088	18 MM Standard
45-34-9089	19 MM Standard

Diameter

45-34-9090	6MM Deep
45-34-9091	7MM Deep
45-34-9092	8MM Deep
45-34-9093	9MM Deep
45-34-0010	10MM Deep
45-34-9094	11 MM Deep
45-34-0012	12MM Deep
45-34-0013	13MM Deep
45-34-0014	14MM Deep
45-34-0015	15MM Deep
45-34-9095	16MM Deep
45-34-0117	17MM Deep
45-34-0118	18MM Deep
45-34-0119	19MM Deep

Price

\$5.70

\$5.55

\$5.55

\$5.55

\$5.55

Corrosion resistant



'Ú' CHROME SOCKETS



22 pc. 1/2" Drive SAE **Ratchet and Socket Set** with FOUR FLAT[™] Sides 48-22-9410.....**\$165.00**

Kev Features

- FOUR FLAT™ Sides deter rolling
 FOUR FLAT™ Sides feature wrench-ready design
 90 tooth design with 4 degrees of arc swing for tight work spaces
 Removable inner tray specifically designed for steel storage
 Slim profile head with flush direction lever

- Stamped socket sizes
- Stamped socket sizes
 Portable Carrying Case
 Includes: 1/2" Standard; 9/16" Standard; 5/8" Standard; 11/16" Standard; 3/4" Standard; 13/16" Standard; 7/8" Standard; 15/16" Standard; 1" Standard; 1 1/16" Standard; 1 1/8" Standard; 1/2" Deep Well; 9/16" Deep Well; 5/8" Deep Well; 11/16" Deep Well; 3/4" Deep Well; 13/16" Deep Well; 7/8" Deep Well; 15/16" Deep Well; 3" Extension; 5" Extension; 90-Tooth Ratchet



47 pc. 1/2" Drive Metric & SAE **Ratchet and Socket Set with** FOUR FLAT™ Sides

48-22-9010.....**\$250.00**

Key Features

45-34-9105

- FOUR FLAT™ Sides deter rolling
 FOUR FLAT™ Sides feature wrench-ready design
 90 tooth design with 4 degrees of arc swing for tight work spaces
 Removable inner tray specifically designed for steel storage
 Slim profile head with flush direction lever
 Stamped socket size
- Stamped socket sizes

 Standard; 12/Standard; 9/16" Standard; 5/8" Standard; 11/16" Standard; 3/4" Standard; 13/16" Standard; 7/8" Standard; 10mm Deep Well; 10mm Standard; 11mm Deep Well; 11mm Standard; 12mm Deep Well; 12mm Standard; 14mm Deep Well; 14mm Standard; 15mm Deep Well; 16mm Standard; 16mm Deep Well; 16mm Standard; 17mm Deep Well; 17mm Standard; 18mm Deep Well; 18mm Standard; 10mm Standard; 10mm Deep Well; 18mm Standard; 19mm Deep Well; 19mm Standard; 20mm Standard; 21mm Standard; 22mm Standard; 23mm Standard; 24mm Standard; 15/16" Standard; 11" Standard; 1-1/16" Standard; 1-1/8" Standard; 1/2" Deep Well; 9/16" Deep Well; 5/8" Deep Well; 11/16" Deep Well; 3/4" Deep Well; 13/16" Deep Well; 7/8" Deep Well; 15/16" Deep Well; 3" Extension; 5" Extension; 90-Tooth Ratchet

13/16" Standard

\$7.25

\$7.25

\$8.25 \$8.25

\$9.00 \$9.00

\$8.25

\$8.25

\$8.25

\$8.25

\$8.25

\$8.25

\$8.25

\$9.00



78

1/2" Drive SAE Socket with FOU **FLAT™** Sides

- **Key Features**
- FOUR FLAT™ Sides deter rolling
 Wrench-ready FOUR FLAT™ sides
- · Stamped Sizes for Better Visibility
- Chrome Finish Optimized Geometry to prevent rounding
- 6 Point Socket

3/4" Standard

- Lifetime Guarantee Diameter Part # 45-34-9100
- 1/2" Standard 9/16" Standard 5/8" Standard 11/16" Standard 45-34-9101 45-34-9102

45-34-9103

45-34-9104

1 . 1	45-34-9106	7/8" Standard
	45-34-9107	15/16" Standard
1 1	45-34-9108	1" Standard
	45-34-9109	1-1/16" Standard
V 6	45-34-9110	1-1/8" Standard
	45-34-9126	1/2" Deep
1 1	45-34-9127	9/16" Deep
Price	45-34-9128	5/8" Deep
\$5.25	45-34-9129	11/16" Deep
\$5.25	45-34-9130	3/4" Deep
\$5.25	45-34-9131	13/16" Deep
\$6.15	45-34-9132	7/8" Deep
\$6.15	45-34-9133	15/16" Deep
WOILD		

2492 N 200th Avenue • Barry, IL 62312 | 217-335-2236 | Fax 217-210-4808

³**Ű' CHROME** SOCKETS





3/8" Drive 28 pc. **Ratchet & Socket** Set - SAE

48-22-9408.....**\$105.00**

Key Features

- FOUR FLAT™ Sides on socket deter rolling
 FOUR FLAT™ Sides feature wrench-ready design
- · 90 tooth design with 4 degrees of arc swing for tight work spaces
- Removable inner tray specifically designed for steel storage case Slim profile head with flush direction lever
- Sum profile nead with flush direction lever Stamped Socket Sizes Portable Carrying Case Includes: 1/2" Deep Well; 1/2" Standard; 1/4" Deep Well; 1/4" Standard; 1" Standard; 11/16" Deep Well; 11/16" Standard; 13/16" Deep Well; 13/16" Standard; 15/16" Standard; 3/4" Deep Well; 3/4" Standard; 3/8" Deep Well; 3/8" Standard; 3" Extension; 5/16" Deep Well; 3/16" Standard; 3/8" Standard; 5/8" Standard; 5/16" Standard; 5/8" Standard; 5/8" Standard; 6" Extension; 7/16" Deep Well; 7/16" Standard; 7/8" Deep Well; 7/8" Standard; 9/16" Deep Well; 9/16" Standard; 90-Tooth Ratchet; Universal Hose Adapter

3/8" Drive 32 pc. **Ratchet & Socket Set -**Metric

-951

ilwaukee

48-22-9508......**\$105.00**

- Key Features FOUR FLAT™ Sides on socket deter rolling FOUR FLAT™ Sides feature wrench-ready design
- 90 tooth design with 4 degrees of arc swing for tight
- work spaces Removable inner tray specifically designed for steel
- storage case Slim profile head with flush direction lever
- Stamped Socket Sizes Portable Carrying Case
 Includes: 10mm Deep Wel; 10mm Standard; 11mm Deep Well; 11mm Standard; 12mm Deep Well; 12mm Standard; 13mm Deep Well; 13mm Standard; 14mm Deep Well; 14mm Standard; 15mm Deep Well; 15mm Standard; 16mm Deep Well; 16mm Standard; 17mm Deep Well; 17mm Standard; 18mm Deep Well Socket; 2 Deep Weil; 17mm Standard; 18mm Deep Weil Socket; 18mm Standard; 19mm Deep Weil; 19mm Standard; 3" Extension; 6" Extension; 6mm Deep Weil; 6mm Standard Socket; 7mm Deep Weil; 7mm Standard; 8mm Deep Weil; 8mm Standard; 90-Tooth Ratchet; 9mm Deep Weil; 9mm Standard; Universal Hose Adapter

Price

\$5.25

\$5.25

\$5.25

\$5.25

\$5.25

\$5.25

NO. 3/8" Drive 56 pc. **Ratchet & Socket Set SAE & Metric** 48-22-9008......\$150.00

imaukee

Key Features

- FOUR FLAT™ Sides on socket deter rolling
 FOUR FLAT™ Sides feature wrench-ready design
- 90 tooth design with 4 degrees of arc swing for tight work spaces Removable inner tray specifically designed for steel
- storage case
- Slim profile head with flush direction lever

5/8" Standard

 Slim profile head with flush direction lever
 Stamped Socket Sizes Portable Carrying Case
 Includes: 1/2" Deep Well; 1/2" Standard; 1/4" Deep Well; 1/4" Standard; 11" Standard; 10mm Deep Well; 10mm Standard; 11/16" Deep Well; 11/16" Standard; 11mm Deep Well; 11/16" Deep Well; 12/16" Standard; 13mm Deep Well; 13/16" Standard; 13mm Deep Well; 13mm Standard; 14mm Deep Well; 15mm Deep Well; 15mm Deep Well; 16mm Standard; 15mm Deep Wei, 15mm Deep Weil, 16mm Deep Weil, 16mm Standard; 17mm Deep Weil; 16mm Deep Weil; 16mm Standard; 17mm Deep Weil; 17mm Standard; 18mm Deep Weil; 18mm Standard; 19mm Deep Weili 19mm Standard; 3/4" Deep Weil; 3/4" Standard; 3/8" Deep Weil; 3/8" Standard; 3" Extension; 5/16" Deep Weil; 5/ Nell, 5/6 Standard, 9/Extension; 6mm Deep Well; 6mm Standard; 7/16" Deep Well; 7/16" Standard; 7/8" Deep Well; 7/8" Standard; 7mm Deep Well; 7mm Standard; 8mm Deep Well; 8mm Standard; 9/16" Deep Well; 9/16" Standard; 90-Tooth Ratchet; 9mm Deep Well; 9mm Standard: Universal Hose Adapter

\$5.25

\$5.25

\$5.25

\$5.25

\$5.50

\$5.50

\$5.55

\$7.00

\$7.00

\$7.00

\$7.00

\$7.30

\$7.30

\$7.30

\$7.30

\$7.30

-			-	
		Thursday.	I	
-		-		
	4			
			1	

3/8" Drive SAE **Socket with FOUR FLAT™ Sides**

- Key Features FOUR FLAT™ Sides deter rolling Wrench-ready FOUR FLAT™ sides Stamped Sizes for Better Visibility
- Chrome Finish
- Optimized Geometry to prevent rounding
 Optimized Socket

Lifetime Guarantee Part

45-34-9065

Diameter 1/4" Deep 45-34-9060 5/16" Standard 3/8" Standard 45-34-9061 45-34-9062 7/16" Standard 1/2" Standard 9/16" Standard 45-34-9063 45-34-9064

45-34-9067	11/16" Standard
45-34-9068	3/4" Standard
45-34-9069	13/16" Standard
45-34-9070	7/8" Standard
45-34-9071	15/16" Standard
45-34-9072	1" Standard
45-34-9073	1/4" Deep
45-34-3125	5/16" Deep
45-34-9075	7/8" Deep
45-34-5625	9/16" Deep
45-34-6250	5/8" Deep
45-34-6875	11/16" Deep
45-34-7500	3/4" Deep
45-34-9074	13/16" Deep
45-34-9075	7/8" Deep
	VVI

45-34-9066

2492 N 200th Avenue • Barry, IL 62312	217-335-2236	Fax 217-210-4808
---------------------------------------	--------------	------------------



Ű' CHROME SOCKETS



1/4" Drive 26 pc. **Ratchet & Socket Se** SAE

Key Features

80

- FOUR FLAT™ Sides on socket deter rolling FOUR FLAT™ Sides feature wrench-ready design 90 tooth design with 4 degrees of arc swing for tight
- work spaces
- Removable inner tray specifically designed for steel storage case
- Slim profile head with flush direction level
- Slim profile head with flush direction lever
 Stamped Socket Sizes Portable Carrying Case
 Includes: 1/2" Deep Well; 1/2" Standard; 1/4" Deep Well; 1/4" Standard; 11/32" Deep Well Socket; 1/32" Standard; 3/16" Deep Wel; 7/32" Standard; 3/8" Deep Well; 3/8" Standard; 3" Extension; 5/16" Deep Well; 5/ 16" Standard; 5/32" Deep Well; 5/32" Standard; 6" Extension; 7/16" Deep Well; 7/16" Standard; 7/32" Deep Well; 7/32" Standard; 9/32" Deep Well; 9/32" Standard; 90-Tooth Ratchet; Universal Joint

1/4" Drive 28 pc. **Ratchet & Socket** Metric

ilwaukee

- **Key Features**
- FOUR FLAT™ Sides on socket deter rolling
 FOUR FLAT™ Sides feature wrench-ready design
- · 90 tooth design with 4 degrees of arc swing for tight
- work spaces Removable inner tray specifically designed for steel
- storage case Slim profile head with flush direction lever
- Stamped Socket Sizes Portable Carrying Case Includes: 10mm Deep Well; 10mm Standard; 11mm Includes: 10mm Deep Weil; 10mm Standard; 11mm Deep Weil; 11mm Deep Weil; 12mm Deep Weil; 12mm Standard; 13mm Deep Weil; 13mm Standard; 14mm Deep Weil; 14mm Standard; 15mm Deep Weil; 15mm Standard; 3" Extension; 5_5mm Deep Weil; 55mm Standard; 5mm Deep Weil; 55mm Standard; 6" Extension; 6mm Deep Well; 6mm Standard; 7mm Deep Well; 7mm Standard; 8mm Deep Well; 8mm Standard; 90-Tooth Ratchet; 9mm Deep Well; 9mm Standard; **Universal Socket**

1/4" Drive 50 pc. **Ratchet & Socket Set**

lilwaukee

SAE & Metric 48-22-9004.....**\$115.00**

Key Features

- FOUR FLAT[™] Sides on socket deter rolling
 FOUR FLAT[™] Sides feature wrench-ready design
 90 tooth design with 4 degrees of arc swing for tight
- work spaces Removable inner tray specifically designed for steel
- storage case
- storage case Slim profile head with flush direction lever Stamped Socket Sizes Portable Carrying Case Includes: 1/2" Deep Well; 1/2" Standard; 1/4" Deep Well; 1/4" Standard; 10mm Deep Well; 10mm Standard; 11/ 32" Deep Well; 11/32" Standardt; 11mm Deep Well; 11mm Standard; 12mm Deep Well; 12mm Standard; 13mm Deep Well; 13mm Standard; 14mm Deep Well; 14mm Standard; 15mm Deep Well; 15mm Standard; 3/ 16" Deep Well; 7/32" Standard; 3/8" Deep Well; 3/8" Standard; 3" Extension; 5/16" Deep Well; 5/16" Standard; 5/32" Deep Well; 5/32" Standard; 5_5mm Deep Well; 5.5mm Standard; 5mm Deep Well; 5mm Standard; 6" Extension; 6mm Deep Well; 6mm Standard; 7/16" Deep Well; 7/16" Standard; 7/32" Deep Well; 7mm Deep Well; 7mm Standard; 8mm Deep Well; 8mm Standard; 9/16" Deep Well; 9/16" Standard; 9/32" Deep Well; 9/32" Standard; 90-Tooth Ratchet; 9mm Deep Well; 9mm Standard; Universal Socket

1/4" Drive SAE Socket with FOUR FLAT™ Sides

3/8" Standard

Key Features	υ
 FOUR FLAT™ Sides deter rolling 	
 Wrench-ready FOUR FLAT[™] sides 	
Stamped Sizes for Better Visibility	
Chrome Finish	

· Optimized Geometry to prevent rounding

	O FUILL SUCKE
٠	Lifetime Guara

Lifetime Guar	antee
Part #	Diameter
45-34-9000	5/32" Deep
45-34-9001	3/16" Standard
45-34-9002	7/32" Standard
45-34-9003	1/4" Standard
45-34-9004	9/32" Standard
45-34-9005	5/16" Standard
45-34-9006	11/16" Standard

45-34-9007

4	45-34-9008	7/16" Standard	\$4.15
	45-34-9009	1/2" Standard	\$4.15
0 0	45-34-9010	9/16" Standard	\$4.15
100	45-34-9011	5/32" Deep	\$5.70
1	45-34-9012	3/16" Deep	\$5.70
Price	45-34-9013	7/32" Deep	\$5.95
\$3.95	45-34-9014	1/4" Deep	\$5.95
\$3.95	45-34-9015	9/32" Deep	\$5.95
\$3.95	45-34-9016	5/16" Deep	\$5.95
\$3.95	45-34-9017	11/32" Deep	\$5.95
\$3.95	45-34-9018	3/8" Deep	\$5.95
\$3.95	45-34-9019	7/16" Deep	\$5.95
\$3.95	45-34-9020	1/2" Deep	\$5.95
\$4.15	45-34-9021	9/16" Deep	\$5.95

2492 N 200th Avenue • Barry, IL 62312 | 217-335-2236 | Fax 217-210-4808

CHROME SOCKET SETS





3/8" Drive 28 pc. Ratchet & Socket Set with PACKOUT™ Low-**Profile Compact Organizer - SAE** 48-22-9481.....\$119.00

Key Features

- Sockets with FOUR FLAT™ Sides to deter rolling Wrench-ready sockets with FOUR FLAT™ Sides Ratchet has 90 tooth design with 4-degree arc swing for tight work spaces
- Ratchet and socket set with slim profile ratchet
- Ratchet has a flush directional lever Sockets with stamped sizes

Sockets with stamped sizes
PACKOUT[™] Organizer has an Impact Resisitant Body
PACKOUT[™] Organizer has a IP65 Rated Protection
PACKOUT[™] organizer has clear top for easy identification of contents
PACKOUT[™] organizer has neavy-duty latches
PACKOUT[™] organizer has reinforced hinge
Includes:; PACKOUT[™] Low-Profile Organizer; 1/2" Deep Well; 1/2" Standard; 1/4"
Deep Well; 1/4" Standard; 1" Standard; 11/16" Deep Well; 11/16" Standard; 13/16"
Deep Well; 13/16" Standard; 3" Extension; 5/16" Deep Well; 5/16" Standard; 5/8"
Standard; 5/8" Standard; 6" Extension; 7/16" Deep Well; 7/16" Standard; 7/8" Deep Well; 7/8" Standard; 9/16" Deep Well; 7/8" Standard; 7/8" Deep Well; 7/8" Standard; 9/16" Deep Well; 7/16" Standard; 7/8" Deep Well; 7/8" Standard; 9/16" Deep Well; 7/16" Standard; 7/8" Deep Well; 7/8" Standard; 7/8" Deep Well; 7/8" Standard; 9/16" Deep Well; 7/16" Standard; 7/8" Deep Well; 7/8" Standard; 9/16" Standard; 7/8" Deep Well; 7/8" Standard; 9/16" Standard; 9/16" Standard; 9/16" Standard; 7/8" Deep Well; 7/8" Standard; 7/8" Deep Well; 7/8" Standard; 7/8" Deep Well; 7/8" Standard; 9/16" Standard; 7/8" Deep Well; 7/8" Standard; 9/16" Hose Adapter



106 pc. 1/4" and 3/8" Metric & SAE Ratchet and Socket Set with PACKOUT[™] Low-**Profile Organizer**

48-22-9486.....**\$299.00 Key Features**

- FOUR FLAT™ Sides on socket deter rolling
 FOUR FLAT™ Sides feature wrench-ready design
 90 tooth design with 4 degrees of arc swing for tight work spaces
- Sockets with stamped sizes
 Slim Profile Ratchet

- Slim Profile Ratchet
 Removable inner tray specifically designed for steel storage
 PACKOUT™ Organizer has an Impact Resisitant Body
 PACKOUT™ Organizer has a IP65 Rated Protection
 PACKOUT™ organizer has clear top for easy identification of contents
 PACKOUT™ organizer has neavy-duty latches
 PACKOUT™ organizer has reinforced hinge
 Includes: PACKOUT™ Low-Profile Organizer; 1/4" Drive 50pc Ratchet & Socket Set SAE & Metric; 3/8" Drive 56pc Ratchet & Socket Set -SAE & Metric SAE & Metric

1/2" Drive Metric 6-**Point Socket with** FOUR FLAT[™] Sides **Key Features**

- FOUR FLAT™ Sides deter rolling Wrench-ready FOUR FLAT™ sides
- Stamped Sizes for Better Visibility
- Chrome Finish
- Optimized Geometry to prevent rounding

19MM Standard

6 Point Socket

45-34-9120

 Lifetime Guara 	intee
Part #	Diameter
45-34-9115	14MM Standard
45-34-9116	15MM Standard
45-34-9117	16MM Standard
45-34-9118	17MM Standard
45-34-9119	18MM Standard

45-34-9121	20MM Standard	\$8.25
45-34-9122	21 MM Standard	\$8.25
45-34-9123	22MM Standard	\$8.25
45-34-9124	23MM Standard	\$8.25
45-34-9125	24MM Standard	\$8.25
45-34-9134	10 MM Deep	\$8.25
45-34-9135	11MM Deep	\$8.25
45-34-9136	12MM Deep	\$8.25
45-34-9137	13 MM Deep	\$8.25
45-34-9138	14MM Deep	\$8.25
45-34-9139	15MM Deep	\$8.25
45-34-9140	16 MM Deep	\$8.25
45-34-9141	11MM Deep	\$8.25
45-34-9142	18 MM Deep	\$8.25
45-34-9143	19MM Deep	\$8.25
	1 11 1	- I.

2492 N 200th Avenue • Barry, IL 62312 | 217-335-2236 | Fax 217-210-4808

Price

\$5.25

\$7.00

\$7.00

\$7.00

\$7.00

\$8.25



M12[™] XC High Capacity **REDLITHIUM[™]** Battery

Key Features

- · All-weather performance: Delivers fade-free
- power in extreme jobsite conditions
 Best-in-class construction: Offers long-lasting
- Performance and durability
 REDLINK™ Intelligence: Provides optimized performance and overload protection using total system communication between tool, battery and
- charger Versatility: Powers all Milwaukee M12[™] cordless
- power tools M12™

REDLITHIUM™ XC 4.0 Extended **Capacity Battery** Pack

- Key Features All-weather performance: Delivers fade-free power in extreme jobsite conditions
- Best-in-class construction: Offers long-lasting
- REDLINK™ Intelligence: Provides optimized performance and overload protection using total
- system communication between tool, battery and charger Versatility: Powers most Milwaukee M12™
- cordless power tools

M12[™] **REDLITHIUM™ HIGH** OUTPUT[™] XC5.0 **Battery Pack** 48-11-2450......\$**125.00**

Key Features

- Delivers 25% more power and runs 25% cooler
 Provides 25% more runtime
 Versatility: Powers all 125+ M12™ cordless
- solutions
- REDLINK™ Intelligence: Our battery circuitry provides optimized performance and overload protection using total system communication between tool, battery and charger
- · Best-in-class construction: Resistant housing designed to provide increased protection against exposure to common oils, greases, and solvents
- · All-weather performance: Delivers fade free power in extreme jobsite conditions • 3 Year Warranty

M12™ **REDLITHIUMTM** XC6.0 Battery 48-11-2460.....**\$125.00**

Key Features

- All-weather performance: Delivers fade-free power in extreme jobsite conditions
 Best-in-Class Construction:Offers long-lasting performance and durability
 Versatility: Powers 70+ Milwaukee M12™ cordless solutions
- cordless solutions
- REDLINK™ Intelligence: Provides optimized performance and overload protection using total system communication between tool, battery and











12

LITHIUM

XC

M12[™] REDLITHIUM[™] **CP1.5 Battery Pack**

- 48-11-2401......\$50.00 48-11-2411......2 Pack \$95.00
- **Key Features**
- · All-weather performance: Delivers fade-free power in extreme jobsite conditions
- Best-in-class construction: Offers long-lasting performance and durability
 REDLINK™ Intelligence: Provides optimized
- performance and overload protection using total system communication between tool, battery and charger Versatility: Powers Milwaukee M12™ cordless power
- tools

M12[™] REDLITHIUM[™] **CP2.0 Battery**

48-11-2420.....**\$69.00**

Key Features

- All-weather performance: Delivers fade-free power in extreme jobsite conditions Best-in-class construction: Offers long-lasting
- REDLINK™ Intelligence: Provides optimized performance and overload protection using total
- system communication between tool, battery and charger
- Versatility: Powers all Milwaukee M12[™] cordless power tools

M12[™] REDLITHIUM[™] HIGH OUTPUT™ CP2.5 **Battery Pack**

- 48-11-2425.....**\$79.00 Key Features**
- Delivers 25% more power and runs 25% cooler Provides the power of an XC battery in a compact size
- Versatility: Powers all 125+ M12™ cordless solutions
 REDLINK™ Intelligence: Our battery circuitry provides optimized performance and overload protection using
- total system communication between tool, battery and charger Best-in-class construction: Resistant housing designed
- to provide increased protection against exposure to common oils, greases, and solvents
- All-weather performance: Delivers fade free power in extreme jobsite conditions
 2 Year Warranty

M12[™] REDLITHIUM[™] **3.0 Compact Battery Pack**

48-11-2430.....**\$75.00**

- **Key Features**
- All-weather performance: Delivers fade-free power in extreme jobsite conditions
 Best-in-class construction: Offers long-lasting
- performance and durability REDLINK™ Intelligence: Provides optimized
- performance and overload protection using total system communication between tool, battery and charger Versatility: Powers 70+ Milwaukee M12[™] cordless
- solutions

2492 N 200th Avenue • Barry, IL 62312 | 217-335-2236 | Fax 217-210-4808

82



M12

LITHIUMCP

M12

LITHIUMCP











M18[™] REDLITHIUM[™] **HIGH OUTPUT™** HD12.0 Battery Pack

48-11-1812......**\$245.00**

- **Key Features**
- · Best-in-class construction: Offers long-lasting performance and the best protection against jobsite conditions
- Fuel gauge onboard: Displays remaining run-time REDLINK™ Intelligence: Provides optimized performance and overload protection using total system communication between tool, battery and charger
- Versatility: Powers more than 250+ M18™ cordless solutions



M18[™] REDLITHIUM[™] **CP2.0 Battery**

- **Key Features**
- All-weather performance: Delivers fade-free power in extreme jobsite conditions • Best-in-class construction: Offers long-lasting

- Best-In-class construction: Offers long-lasting performance and durability Fuel gauge onboard: Displays remaining runtime for less downtime on the job REDLINK[™] Intelligence: Provides optimized performance and overload protection using total system communication between tool, battery and charger Vornstitive Douvre more then 40 Milwukee M30[™]
- Versatility: Powers more than 40 Milwaukee M18™ cordless power tools

M18[™] REDLITHIUM[™] **FORGE™ XC6.0 Battery Pack**



200

48-11-1861.....**\$195.00**

Key Features

- Delivers HIGH OUTPUT™ 12.0 power in a smaller size and lighter weight
- Delivers in Supercharge to 80% with the NEW M18™ Dual-Bay Simultaneous Super Charger
 Longest life for the most recharges and best performance over the life of the pack
 REDLITHIUM™ FORGE™ provides the most powerful, fastest charging, and longest life batteries within REDLITHIUM™
- Fully compatible with the M18[™] system, featuring 250+ tools

- Fastest charging battery in its class
 Best protection from jobsite, weather, and environmental conditions
 Resistant housing designed to provide increased protection against exposure to common oils, greases, and environmental and solvents
- PWR Level 4 on the REDLITHIUM™ power scale
 REDLINK™ Intelligence: Our battery circuitry provides optimized performance and overload protection using total system communication between tool, battery and charger
- Enhanced onboard fuel gauge with readability in direct sunlight
- 3-year battery warranty
 Includes (1) M18™ REDLITHIUM™ FORGE™ XC6.0 Battery Pack





48-11-1850R......**\$179.00 Kev Features**

- Best-in-class construction: Resistant housing designed to provide increased protection against exposure to common oils, greases, and solvents
- All-weather performance: delivers fade free power in extreme jobsite conditions
- Fuel gauge onboard: Displays remaining runtime Versatility: Powers more than 250+ Milwaukee® M18™ cordless power tools

M18[™] REDLITHIUM[™] XC5.0 Extended **Capacity Battery Pack**

48-11-1850	\$149.00	
48-11-18522 Pack	\$229.00	

- All-weather performance: Delivers fade free power in

- downtime on the job • Versatility: Powers more than 60 Milwaukee® M18™



M18[™] REDLITHIUM[™] HIGH OUTPUT[™] CP3.0 **Battery**

48-11-1835	\$129.00
48-11-18372 Pack	

Key Features

- 2 year battery warranty · Best-in-class construction: Offers long-lasting performance and the best protection against jobsite, weather and environmental conditions

Compatible with all M18™ tools
Fuel gauge onboard: Displays remaining run-time
Versatility: Powers all 250+ M18™ cordless solutions

M18[™] REDLITHIUM[™] HIGH OUTPUT™ XC6.0 **Battery Pack**

48-11-1865......**\$178.00** 48-11-1862......2 Pack \$278.00

Kev Features

- Best-in-class construction: Offers long-lasting performance and the best protection against jobsite conditions
- Fuel gauge onboard: Displays remaining run-time
 Versatility: Powers more than 250+ M18[™] cordless

solutions

M18[™] REDLITHIUM[™] HIGH OUTPUT™ XC8.0 Battery

48-11-1880.....**\$197.50**

Kev Features

- 3 year battery warranty
 Best-in-class construction: Offers long-lasting Performance and the best protection against jobsite, weather and environmental conditions
 Compatible with all M18[™] tools
 Fuel gauge onboard: Displays remaining run-time
 Versatility: Powers all 250+ M18[™] cordless solutions

Key Features

- extreme jobsite conditions Best-in-class construction: Offers long-lasting
- performance and durability
- Fuel gauge onboard: Displays remaining runtime for less
- cordless power tools





M18[™] PACKOUT[™] Six **Bay Rapid Charger**

48-59-1809......\$**245.00 Key Features**

- Charge (2) batteries simultaneously, one on each side, at RAPID charge rate
 Fully compatible with the PACKOUT™ Modular Storage System
- Compatible with all M18[™] batteries (6) M18[™] bays
- Charge personal electronic devices with (1) USB-A (2.1A) Port
- Batteries securely latch to charger Store personal devices in storage caddies
- Cord wrap clip provides users with a convenient way to
- store their cord when not in use Consolidate number of chargers on the jobsite and
- improve cord management Wall-mountable via PACKOUT™ Mounting Plate, Wall
- Plate, & Racking Shelf. (Refer to PACKOUT™ Mounting Plate user manual for mounting capacities) REDLINK Intelligence: Optimizes charge rates based on
- the battery type and temperature to minimize charge duration and maximize battery lifespan

Power source: AC

5-year warranty

M18[™] Dual Bay **Simultaneous Super** Charger

48-59-1815.....\$**245.00**

Kev Features

mil

- · Delivers up to 6X Faster charging to 80% for more productivity
- District Supercharge on the M18™ REDLITHIUM™ FORGE™ XC6.0 to 80%
 Charge two (2) M18™ batteries at once
- Up to 6X faster charging to 80%
- Simultaneously charges two (2) M18[™] batteries
 CHARGE ADAPT[™]: Adaptive Charge Distribution
- CHARGE ADAPT[™]: Adaptive Charge Distribution delivers adaptive simultaneous charging for multiple batteries to maximize productivity
 Capable of simultaneously charging up to 2 batteries leveraging CHARGE ADAPT[™] to distribute power between bays for the best charge experience
 COOL-CYCLE[™] Active Cooling System provides high-speed cooling for less downtime. Active cooling feature works with batteries that have COOL-CYCLE[™] canability capability.
- performance
- REDLINK™ Intelligence: Charger communicates with the battery pack to ensure optimized charge speed and performance

M18 REDLITHIUM™ **HIGH OUTPUT™**

un,

HD12.0 Battery Pack w/ Rapid Charger

48-59-1200.....**\$289.00 Key Features**

- Best-in-class construction: Offers long-lasting performance and the best protection against jobsite conditions
- Fuel gauge onboard: Displays remaining run-time
 Versatility: Powers more than 150 M18[™] cordless solutions

Kit Includes: (1) M18™ REDLITHIUM™ HIGH OUTPUT™ HD12.0 Battery Pack; (1) M18™ & M12™ Rapid Charger



M18[™] REDLITHIUM[™] HIGH OUTPUT™ XC8.0 Starter Kit

48-59-1880.....**\$245.00**

- **Key Features**
- 5 year charger warranty, 3 year battery warranty
 Battery is compatible with all M18[™] tools
- Best-in-class construction: Offers long-lasting performance and the best protection against jobsite, weather and environmental conditions
- Fuel gauge onboard: Displays remaining run-time
 Versatility: Powers all 175+ M18™ cordless solutions
- M12[™] & M18[™] Rapid Charger charges packs up to 40% faster **Kit Includes:**
- (1) M18™ REDLITHIUM™ HIGH OUTPUT™ XC8.0 Battery; (1) M18™ & M12™ Rapid Charger

M18[™] REDLITHIUM[™] **XC5.0 Starter Kit**

48-59-1850......**\$189.00 Key Features**

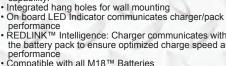
- · Best-in-class construction: Offers long-lasting
- Fuel gauge onboard: Displays remaining runtime for less downtime on the job
- All-weather performance: Delivers fade free power in extreme jobsite conditions
 Add any M18[™] Tool-Only Option to Build Your Own Kit
- Kit Includes:

(1) M18™ REDLITHIUM™ XC5.0 Extended Capacity Battery Pack; (1) M18™ & M12™ Multi-Voltage Charger

M18™ & M12™ **Super Charger**

48-59-1811.....**\$145.00 Key Features**

- · 80% charge indicator: the charger slowly flashes green when the battery reaches 80% state of charge 5 year charger warranty
- Charges batteries up to 4x faster
 Compatible with all M18[™] & M12[™] batteries
- Integrated hang holes
 REDLINK™ Intelligence: Charger Communicates with the Battery Pack to Ensure Optimum Performance and Extend Life
- Sequential charging: automatically charges the second inserted pack once the first pack is fully charged
- 2492 N 200th Avenue Barry, IL 62312 | 217-335-2236 | Fax 217-210-4808 84



- Compatible with all M18[™] Batteries
- Power source: AC 5 Year Warranty





M18™ & M12™ Rapid **Charge Station**

48-59-1807.....**\$224.00 Key Features**

Charges Three Batteries Simultaneously Charges Each Battery up to 40% Faster
 Accepts up to Three M18™ and Three M12™ Battery

Packs REDLINK™ Intelligence: Charger Communicates with the Battery Pack to Ensure Optimum Performance and Extend Life Pass Through Plug

M18[™] Dual Bay Simultaneous Rapid Charger

48-59-1802.....**\$123.00 Key Features**

- Capable of charging up to 2 battery packs at the same time at a Rapid Charge speed
- Charges 2 packs simultaneously, over 3X faster than standard sequential chargers
- Internal fan maximizes charger performance
- Integrated hang holes for wall mounting
 (2) M18[™] Ports

- 80% charge indicator: the charger slowly flashes green when the battery reaches 80% state of charge
 REDLINK™ Intelligence: Optimizes charge rates based on the battery type and temperature to minimize charge duration and maximize battery lifespan.
- 5 year charger warranty



M18[™] Six Pack

Charges up to Six Batteries Sequentially
 Convenient Carrying Handle
 Dear Through Dire

Key Features

 Pass Through Plug Compact Size

Sequential Charger

48-59-1806.....\$**129.00**

M18™ & M12™ Rapid Charger

48-59-1808.....**\$84.00**

- **Key Features**

- Charges batteries up to 40% faster
 Charges all M12[™] and M18[™] batteries
 Sequential charging: automatically charges the second inserted pack once the first pack is fully charged. charged
- REDLINK™ Intelligence: charger communicates with the battery pack to ensure optimum performance and extend life

M18[™] & M12[™] Multi-Voltage Charger

48-59-1812.....\$65.00

- **Key Features** Single unit simplicity: Quickly charges all M12 $^{\rm TM}$ and M18 $^{\rm TM}$ Battery Packs
- Reduces time to manage charge cycles by sequentially charging the battery packs
 Charge management: Charger communicates with the battery pack to ensure a full charge and battery packets protection
- Exceptional charge management; charger communicates with the battery pack to ensure a full charge and battery protection

M18™ / M12™ Vehicle Charger

48-59-1810.....**\$123.00**

Key Features Vehicle Charging: Plugs into vehicle 12V or 24V DC Outlet

- Charges all M18 & M12 Batteries: Full system compatibility Protective Electronics: Automatically shuts down
- charger to prevent excessive discharge of vehicle battery
- 2492 N 200th Avenue Barry, IL 62312 | 217-335-2236 | Fax 217-210-4808 85

